

Annual Registration Statements 2016 (Form 56-1)

TISCO Financial Group Public Company Limited



# **Table of Contents**

			Page
Report from	n the	Board of Directors	A-1
Part 1	Busi	iness Operation	
	1.	Overview of TISCO Business	1-1
	2.	Business Operations by Area	2-1
	3.	Risk Factors	3-1
	4.	Operating Assets	4-1
	5.	Legal Disputes	5-1
	6.	General Information	6-1
Part 2	Man	agement and Corporate Governance	
	7.	Securities Information and Shareholder	7-1
	8.	Management	8-1
	9.	Corporate Governance	9-1
	10.	Corporate Social Responsibility	10-1
	11.	Internal Control and Risk Management	11-1
	12.	Related Party Transactions	12-1
Part 3	Fina	ncial Status and Performance	
	13.	Key Financial Information	13-1
	14.	Management Discussion & Analysis	14-1
Certificat	ion of	the accuracy of information	B-1
Attachmen	t 1	Details of Directors, Management, Controlling Persons, and Corporate Secretary	A 1-1
Attachmen	t 2	Details of Directors in Subsidiaries	A 2-1
Attachmen	t 3	Details of Head of Internal Audit and Head of Compliance	A 3-1
Attachmen	t 4	Details on Asset Valuation	A 4-1
Attachmen	t 5	Report of Executive Board	A 5-1
Attachmen	t 6	Report of the Audit Committee	A 6-1
Attachmen	t 7	Report of the Nomination and Compensation Committee	A 7-1
Attachmen	t 8	Report of the Corporate Governance Committee	A 8-1
Attachmen	t 9	Evaluation of the Sufficiency of Internal Control System	A 9-1
Attachmen	t 10	Statement of the Board of Directors' Responsibility for Financial Statements	A 10-1
		and Auditor's Report and Financial Statements	

Report from the	Board of Directors	5



# **Report from the Board of Directors**

Thai economy continued its moderate pace of recovery momentum in 2016 through the government's fiscal stimulus measures, incremental growth in tourism activities, and nascent recovery in private consumption. Farm income slightly improved with the passing of the droughts in most parts of Thailand, yet the overall consumption condition is still weighed down by continuing high level of household debts. Meanwhile, private investment growth remained weak, given excess capacity and slow growth in prospective demand. The export sector showed some sign of recovery with increasing oil and commodities prices. With slow going domestic environment, global economy encountered the stage of volatility and uncertainty where the environment is surrounded by various challenges, namely the U.S. Federal Reserve's raising of interest rates, sluggish growth in Euro zone and the Brexit, political uncertainty from US presidential election result, and the slowdown of China. The GDP growth for the year is subsequently at 3.2%.

In 2016, loan growth in the banking system declined from 4.3% in 2015 to 2.0%, following the stricter credit policy and declining loan demand. The NPL level in banking industry surged mainly from stagnant SME sector amid fragile economy. Corporate loans experienced slowdown as capital expenditure spending by private sectors has been more cautious with no new catalyst. Meanwhile, demand for consumer loan business continued to grow but constrained by already high level of household debt. Domestic car sales further declined by 3.9% from the previous year due to slow consumption and lack of growth driver. For the development in financial sector, the government's policy moved forward with new innovative industry - Thailand 4.0 and digital economy – introducing the national e-payment system through Prompt-Pay service jointly provided by all commercial banks. Furthermore, the emergence of a new generation of financial technology – "FinTech" – spurred the development of a complete ecosystem of supporting structures including financial banking system.

On contrary, it was a quite riveting year for Thai capital market where it outperformed other neighboring countries in term of highest growth. The SET index closed the year at 1,542.94 points, exhibiting a gain of 19.8% from 1,288.02 points at the end of 2015. Amidst global market volatilities, Thai market was viewed as the best performer in Southeast Asia and second-best in all of Asia Pacific.

In 2016, TISCO delivered an outstanding operating result despite the slow going operating environment. The net profit for the year 2016 was reported at 5,006 million baht, improved by 17.8% comparing to the previous year. Primarily, the growth was contributed by the ability to manage business margin despite highly competitive market environment. The core business was supported by higher volume in business activities and dynamic capital markets, resulting in the perpetual improvement in bancassuarance business, stronger fee income in business related to capital market and sizable investment banking deals. In addition, credit cost was managed down significantly, together with the substantial decline in NPL which lowered to just 2.5%, thanks to TISCO's tightened credit control policy and prudent risk management. With the well managed business operation, TISCO consistently maintained the top-tier position exhibiting the return on shareholders' equity of 17%, highest among peers. As an affirmation of business excellence, TISCO received "Outstanding Company Performance Award" from SET Awards 2016 for delivering best business performance among companies within the same range of market capitalization. In addition, TISCO's CEO, Mrs.Oranuch Apisaksirikul, also received "Outstanding CEO Award" from SET Awards 2016 for her dedication and hard-work, as well as her ability that drove the company's success in the past years.

Despite continued subdue loan growth, with a loan contraction of 5.6% year-on-year mainly resulted from continued weakness in auto sales, TISCO still effectively pursued selective growth strategies to capitalize on the opportunities. In particular, consumer loan business, marketed under brand "Somwang", continued to show a significant growth of 14% thanks to the strategic expansion plan of distribution network that reached almost 140 branches nationwide by the end of 2016. Corporate banking business also gained a growth momentum from the government stimulus programs, with improving asset quality from successful restructuring of one major problem account. Furthermore, TISCO has also signed the contract to acquire the retail banking business from Standard Chartered Bank (Thai) Public Company Limited, of which includes credit card business, personal lending business, mortgage business, small SMEs business, wealth management and individual deposits business, where it will create synergy, as well as business opportunity to the company's long-term growth. The benefits of this inorganic growth are expected to correspond with the corporate growth strategy to expand the customer base, increase the product offerings and boost the chance of up-selling and cross-selling in the area of expertise of TISCO.

TISCO emphasized on being the best financial advisor offering total solutions corresponding to clients' demand. TISCO Bank was one of the mandated lead arrangers and lenders for Berli Jucker Public Company Limited (BJC), which was renowned as "Best acquisition financing, Thailand" in The Asset Triple A Country Awards 2016 from The Asset Magazine, Asia's leading financial publication for issuers and investors. Moreover, during the year, TISCO Bank has underwritten IPOs of 4 companies in SET and 2 companies in MAI, and was the financial advisor and co-lead underwriter for the IPO of BCPG Public Company Limited which was awarded for "Best IPO deal, Thailand" in The Asset Triple A Country Awards 2016 as well. TISCO Securities, with aim to provide the best service and facility for investors, has expanded the equity stock coverage to 126 corporates, while its website has been updated and offered various new features to facilitate the users in the digital era. Hence, TISCO Securities received "Outstanding Securities Company Awards - Retail Investors" for the fourth consecutive year in SET Awards 2016. TISCO Asset Management successfully maintained the notable reputation of managing "TISCO Mid/Small Cap Equity Fund" with the best 3-year returns in the mutual fund industry. Even though fewer triggered funds were launched during the year, the success rate of delivering targeted returns strongly improved to around 86%.

TISCO has put further importance to Sustainability Development practices with purpose not only to strengthen business core value but also create the solid fundamental for long-term sustainable growth. As an assurance of an organization that does business following ESG practice, TISCO received "Certificate of ESG100 Company" for two consecutive years from Thaipat Institute as one of the top 100 listed companies demonstrating the outstanding performance in term of environmental, social and governance. This year, TISCO kicked start the formation of Sustainable Strategy as a guideline for operational process in concerns with governance, economic, environmental and social aspects. TISCO Sustainability Report was produced for the first time in accordance with the ESG practice as the report of commitment to assess the sustainability performance and disclose the results to the stakeholders. Following the promising initiative, TISCO Sustainability Report was awarded with "Certificate of Recognition for SDG-Enhanced Sustainability Report 2016" by Thaipat Institute.



Good governance was long embodied in TISCO culture through the implication of CG standard and corporate governance policy, supervised by Corporate Governance Committee. Integrity and business ethics have always been promoted within TISCO staff to create transparent business practices and trustworthiness of the company. Hence, TISCO was re-certified with the membership of "Thailand's Private Sector Collective Action against Corruption (CAC)" to tackle the corruption problem in private companies. Moreover, TISCO was awarded for another year with "Excellent Corporate Governance Report of Thai Listed Companies" recognition from The Institute of Directors Association (IOD).

All the success could not be achieved without the cooperation of TISCO's competent and talented staff. It has always been TISCO's primary objective to motivate our personnel to their full potential. Development programs were implemented across the board, stimulating staff to reach the best performance in their area of expertise while enable cross-functional knowledge and skills improvement. E-Learning facilities, managed by TISCO Learning Center, continued to ensure accessibility and timely distribution of learning materials to all staff nationwide. During the year, compulsory test program was introduced and required all staff to participate and complete the tests on organization knowledge including TISCO products, rules and regulations, and corporate values. In addition to maintain the happy organization environment, TISCO stood as the company that encouraged learning growth and personal development.

TISCO continued consistently on the community development participation programs. The contribution for Educational Development in the society was further emphasized, ranging from the annual student scholarships by TISCO Foundation for Charity to new school building projects. Furthermore, the ongoing Financial Literacy program was regularly promoted aligning with the principle of sufficiency economy philosophy by His Majesty King Bhumibol Adulyadej. TISCO Financial Camp for high school students was held under the theme "Saving before Spending, Creating Financial Discipline", aiming to build awareness and promote financial consciousness to the young generation. Also, the similar program of "Smart Saving, Smart Spending" by Somwang team was held nationwide in order to educate local communities to focus on household financial planning, shark loan awareness, and smart saving and spending. TISCO cooperated with other institutions such as the Thai Banker Association and CSR club to carry on financial literacy activities for the society.

In the year 2017, Thai economy may gain further recovery momentum led by the resumed growth in export sector, the accelerated government disbursement for infrastructure projects and the flow-on tourism activities. Auto market is expected to pick up in the second half of the year following the end of the five-year lock-up period from first-car buyer tax incentive scheme and the new replacement cycle. Looking abroad, the global economic outlook seems to be mixed with various challenges. The U.S. economy should continue its promising recovery after new president announced a shift of focus toward internal affairs, while Eurozone and China still face a lot of uncertainty from growth measures. In banking industry, the emerging of FinTech will drive the commercial banks to fully adapt digital platform. With cautious business direction and strong capital base, it is confident that TISCO holds a solid foundation and is well-prepared for any new challenges yet to come.

The board would like to extend our sincere appreciation to all clients, business partners, and shareholders for their long-term support through all the challenges. We believe that with the complete dedication, full commitment and cooperation of management team and staff, TISCO can thrive through any difficulties and create valuable growth for the years forward.

In the time of immense grief, we, on behalf of all TISCO staff, are deeply saddened for the passing of our most beloved king "His Majesty the late King Bhumibol Adulyadej". We are most grateful for boundless and gracious kindness of His Majesty. His longest reigning and unflagging devotion to the development of the lives of Thai people will forever be remembered with great respect and admiration.

**Board of Directors** 

# Part 1 Business Operation



# <u>Part 1</u> Business Operation

# 1. Overview of TISCO Business

#### 1.1 Important Changes and Developments during the past 5 years

In 2008, TISCO Group implemented the Holding Company Restructuring Plan with the holding company as the parent company of the Group. After the enactment of Financial Institutions Business Act, B.E. 2551 on August 3, 2008, TISCO Bank Public Company Limited ("the Bank" or "TISCO Bank") submitted application to establish the Financial Group to the Bank of Thailand by setting up a new company, TISCO Financial Group Public Company Limited, a non-bank public company limited to be a holding company and parent company of the Group in place of TISCO Bank. TISCO Financial Group Public Company Limited ("the Company") made a tender offer of all securities of TISCO Bank in exchange for newly issued securities of its securities at swap ratio of 1:1. As the result, the Company acquired 99.51% of TISCO Bank's total issued securities. After successful tender offer, the Company acquired all stakeholding in TISCO Bank and subsidiaries¹ identical to shareholding structure of TISCO Bank before restructuring and acquired all shares of Tokyo Leasing (Thailand) Company Limited. Moreover, TISCO Financial Group Public Company Limited has already operated since January 1, 2009 and listed on the Stock Exchange of Thailand in place of TISCO Bank which was simultaneously delisted from the Stock Exchange of Thailand on January 15, 2009.

In 2011, TISCO Learning Center Co., Ltd became one of the companies under TISCO financial group with an aim to provide to develop, facilitate training and HR development roadmap for all subsidiaries under TISCO Group. In late 2012, Deutsche TISCO Investment Advisory Co., Ltd, in which TISCO Securities Co., Ltd held 51.0% of total stake, became a subsidiary under TISCO financial Group with aiming to provide equity research and strategic investment advisory service for domestic and foreign institutional investors. In 2013, TISCO Financial Group and TISCO Bank conducted the capital increase in purpose to support ongoing business expansion according to capital management plan of TISCO Group. The Company issued and allocated Transferable Subscription Rights ("TSRs") to the existing shareholders. After the completion of exercise period, total TSRs were fully exercised resulting in total registered capital of the Company increased to 8,007 million baht. Meanwhile, TISCO Bank also issued and offered the right offering to existing shareholders. Consequently, the capital increased shares has fully allocated resulting in total registered capital of the Bank increased to 8,192 million baht. At present, the Company held 99.99% of TISCO Bank's total issued securities. With an aim to strengthen public awareness of TISCO as well as support ongoing business expansion, TISCO Group has been enhanced the corporate image to be modernistic by adding a new symbol "the Opportunity" over TISCO logo in which it reflects the commitment to create opportunities that bring sustainable values to our customers and all stakeholders under the positioning "Wealth of Possibilities". In 2014, TISCO Bank Plc increased capital as approved by shareholder's ordinary general meeting for the year 2014. The objective of capital increase is used to support future growth and ensure sufficient capital cushion in the increasingly volatile environment. The Bank issued and offered newly issued common share to the existing shareholders (Right Offering) accounted for new capital of 1,023.96 million baht. As a result, the paid up capital of the Bank increased to 9,215,676,920 baht. In 2015, TISCO Tokyo Leasing Co., Ltd acquired 51% stake in HTC Leasing Co., Ltd, in which it provides captive hire purchase loan for Hitachi construction machinery, and further became an affiliate under TISCO Financial Group. In 2016, TISCO Bank Public Company Limited and All-Ways Company Limited, the subsidiaries under TISCO Goup, have signed an agreement to transfer retail banking business from Standard Chartered Bank (Thai) Public Company Limited whereby the business acquisition is expected to be completed within the year 2017. In addition, the business acquisition will be strengthened retail banking business following larger customer base and product coverage together with synergy benefit from the business acquisition.

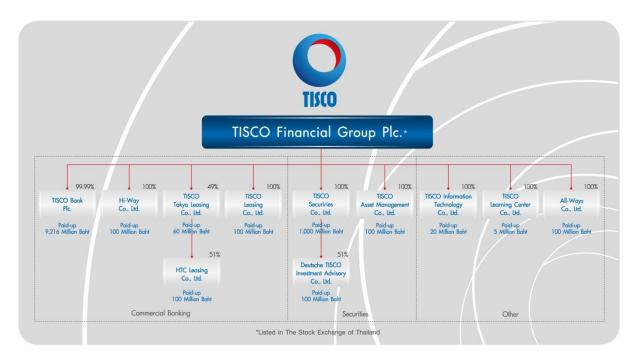
-

<sup>&</sup>lt;sup>1</sup> Except the company which ceased and the company in liquidation process.



# 1.2 Businesses of TISCO Group

As TISCO Financial Group Public Company Limited operates as shareholders in other companies with no other major business, the competitive position can be categorized by business operations of companies in TISCO Group which divided into 2 main businesses: commercial banking business and securities business which offer various kinds of financial services in order to satisfy customers' need. After completion of restructuring plan, the TISCO Group's structure as of December 31, 2015 is shown below



## 1.3 Revenue structure

The revenue structure of the TISCO Group is as follows.

(unit: Million baht)

	20	14	20	15	2016	
	Amount	%	Amount	%	Amount	%
Interest Income						
- TISCO Bank Plc.	17,934	114.8	15,994	97.0	15,185	89.0
- Hi-Way Co., Ltd.	698	4.5	722	4.4	712	4.2
- Other Subsidiaries	259	1.7	172	1.0	115	0.7
Total Interest Income	18,891	121.0	16,888	102.4	16,012	93.9
Total Interest Expenses	(9,351)	(59.9)	(6,758)	(41.0)	(5,091)	(29.9)
Net Interest Income	9,540	61.1	10,130	61.4	10,920	64.0
Fee and Service Income						
- TISCO Bank Plc.	3,059	19.6	3,126	19.0	3,134	18.3
- TISCO Securities Co., Ltd.	976	6.2	915	5.5	985	5.8
- TISCO Asset Management Co., Ltd.	1,088	7.0	1,142	6.9	1,143	6.7
- Other Subsidiaries	64	0.4	73	0.4	135	0.8
Fees and Service Income	5,187	33.2	5,256	31.9	5,397	31.6
Fees and Service Expenses	(212)	(1.4)	(199)	(1.2)	(230)	(1.3)
Net Fees and Service Income	4,976	31.8	5,057	30.7	5,167	30.3
Other Operating Income	1,108	7.1	1,302	7.9	973	5.7
Total Operating Income	15,624	100.0	16,489	100.0	17,060	100.0



#### 1.4 TISCO Group Business Strategy

TISCO Group's general business strategy and planning guidelines for the next three years covering overall business operations are already in place. These strategies and plans will be revised to incorporate changes in the business environment on a yearly basis.

# Vision, Mission, and Values for business operations

To align the goals and direction of business units to match those of TISCO Group, the Company has put in writing clearly defined statements outlining its Vision, Mission and Values. Vision encompasses the ultimate goal of TISCO Group whereas Values are intrinsic attributes that management and staff apply in achieving goals and objectives.

Our Vision is "Mastery in Wealth of Possibilities".

Our Mission is "TISCO is a quality growth organization with strong customer priority, committed to deliver value financial services with mastery and professionalism. Our promise is to provide financial services that address customer needs in all geographies, with focus on creativity of new financial solutions, and providing of guidance and advice to create financial opportunities for our customers at different stages of their lives. Continuous human capital development and leading-edge technological investments are key to our efficiency and reliability of service. TISCO also adheres to the cultures of integrity, fairness, and transparency, that create sustainable value to our customers, shareholders, people, and society".

Our values are the essence of the service we offer to our customers and qualities we cultivate and seek in our people. Through induction, training, and comprehensive corporate guidelines, these values are transferred into TISCO culture and shape our professional attitude. TISCO values consist of:

- 1. <u>Customer Priority</u>: Customers are our primary focus. Their needs are our priority. We derive a professional and practical solution that fulfills our customers' requirements.
- 2. <u>Mastery</u>: Our staff is obligated to continually learn and develop themselves, striving for outstanding capability and skill to maximize customer satisfaction.
- 3. Integrity: All of our employees conduct themselves with honesty and follow a code of ethics of the highest standards.
- 4. <u>Creativity</u>: Our expertise is not only dependent on knowledge and experience, but is also founded on our creativity. We provide advice that is not only accurate, but also creative to help them see all financial possibilities they have.
- 5. <u>Reliability</u>: The organization creates added value in our financial services through the professional skills and reliable performance of our team.
- 6. <u>Guidance</u>: Because our staff members have a wide range of financial expertise, we provide our customers with the best financial advisory in a friendly and open-minded way, understanding what exactly they need so we can help them achieve their goals.

#### **Strategic Plan and Strategy Map**

External business environments such as the economy, domestic and international politics play an important part in developing our 3-year business plan. Not only are external factors incorporated into strategic plan revision, but internal factors are also included, such as strengths, weaknesses, opportunities, threats, critical success factors and priority issues. The management will take all of these issues into consideration to determine a Corporate Theme. The Corporate Strategy Map, in accordance with the Corporate Theme, will then be crafted along with Vision.

To implement strategic planning successfully, TISCO Group has adopted Balanced Scorecard technique with the aim of achieving balance in strategic planning from four perspectives: financial, customer, internal process and learning. Key Performance Indicators will be determined for all business areas, and linked to performance management to gauge employee performance so that staff may be awarded fair compensation based on merit. Additionally, the business performance is constantly monitored via Performance Dashboard session.



# Strategic action for the organization

To achieve the organization's goals, within the Vision framework, TISCO Group has determined strategic actions as follows

- Increase geographical coverage towards microfinance branch network as well as offering secured loan products.
- Expand individual deposits base and wealth management business in growing upper middle income and retirement segment amidst aging society trend.
- Retain and develop more business with existing clients through total solution approach
- Continue to explore and leverage on business partners for client acquisition and market access.
- Extensive collaboration to increase customer utilization and business referrals across group's business to market products and services in response to client's lifestyle and various customer needs.



# 2. Business Operations by Area

TISCO Financial Group Public Company Limited ("the Company"), the parent company of TISCO Group ("the Group"), and its subsidiaries operate two main businesses: commercial banking business and securities business.

**Commercial banking business**: TISCO Group offers financial services under its Commercial Banking Business license. Banking services are offered through its subsidiary, TISCO Bank's ("the Bank"). As of December 31, 2016, the Bank had 57 branches in all regions of Thailand. The locations of bank branch by region are shown as follows

Region	Branch	
Bangkok	: Sathorn, Rattanathibet, Srinakarin, Rangsit, New Phetchaburi Road, Central World, Fashion Island The Old Siam, Pakin Building, Central Chaeng Watthana, Seacon Square, Yaowarat, Siam Paragon, Central Rama III, The Mall Bangkhae, Worachak, Central Pinklao, The Mall Tapra, Central Bangna The Mall Bang Kapi, Future Park Rangsit, Central Ramindra, Central Lardprao, Gateway Ekkamai Ratchawong, The Mall Ngamwongwan, Seacon Bangkae, Banglumpoo, Siam Square One, and Mega Bangna, Central East Ville	I, I,
Vicinity	: Nakhon Pathom and Samutsakhon	
Central	: Ayutthaya, Saraburi, Chonburi, Rayong, Ratchaburi, Chantaburi, Pattaya, and Si Racha	
Northeast	: Nakhon Ratchasima, TESCO Lotus Korat , Khon Kaen, Udon Thani, Ubon Ratchathani and Surin	
North	: Chiang Mai, Phitsanuloke, and Nakhon Sawan	
South	: Phuket, Songkhla, Surathani, Trang, Ratsada Phuket, Krabi, and Nipatuthit 2 (Hat Yai)	

Moreover, TISCO Group also provides service of consumption loan through distribution network of Hi-Way Co., Ltd. with 135 branches nationwide.

**Securities business**: TISCO Group provides securities services under its Securities and Asset Management licenses. These businesses are serviced through the headquarters and branches of subsidiaries across the country. Securities brokerage business has four branches in upcountry, namely Chiang Mai, Nakhon Pathom, Nakhon Ratchasima, and Udon Thani.

# 2.1 Area of Services

As the Company operates as a shareholder of other companies (Holding Company) with no other major business, the area of services can be categorized by business operations of its subsidiary companies which can be divided into 2 main businesses including commercial banking business and securities business. In accordance with client centric approach, the service operations of TISCO Group are divided into 4 business pillars namely 1) Retail Banking 2) Corporate Banking 3) Wealth & Asset Management 4) Corporate Affairs & CSR. Details for each service operation are as follows.

## 1. Retail Banking

Retail Banking group provides 2 service types as follows.

# 1.1 Retail Loans

Retail loans are conducted by offering loan services to retail customers, which mainly have specific loan purposes for individual consumption. This segment can be classified by loan purpose as follows.

# • Hire-Purchase Financing

Hire-purchase financing is operated by TISCO Bank Plc, Hi-Way Co., Ltd, TISCO Tokyo Leasing Co., Ltd and HTC Leasing Co., Ltd allow borrowers to buy assets under hire-purchase terms. The buyer makes a down payment at the predetermined proportion of asset value and pays equal installment amounts over the contract period. The ownership of assets is then transferred to the buyer after all installments are paid. Contract periods are ranged from 1 to 7 years. A fixed interest rate is charged in line with the market rate on the contract date.



TISCO Group provides hire-purchase loans for all types and models of new and used automobiles. This includes passenger cars, multipurpose vehicles, motorcycles, and commercial vehicles such as sedans, trucks, and trailers. In addition, hire-purchase financing also offers on loans for buying machinery and equipment for commercial purposes such as printing machines and medical equipment.

As of December 31, 2016, hire-purchase loans were 137,285.30 million baht, decreased by 10.2% from 152,907.78 million baht in 2015 mainly following the subdued private consumption and shrinking domestic car sales.

Table shows	details of	car and	motorcycle	hire purchase	loans
I able silows	uetalis vi	cai aiiu	HIDLUICYCIE	IIII E DUI CHASE	IVALIS

Hire Purchase	December 31, 2014 (Million baht)	December 31, 2015 (Million baht)	December 31, 2016 (Million baht)	Growth rate (%)
Car	162,329.59	150,174.57	134,714.46	(10.3)
Motorcycle	2,765.41	2,733.21	2,570.84	(5.9)
Total*	165,095.00	152,907.78	137,285.30	(10.2)

<sup>\*</sup> Excluding loan of TISCO Tokyo Leasing Co., Ltd.

In 2016, TISCO Group (specified for TISCO Bank and credit granting companies) granted hire purchase loan for new car, ranked by car brands contribution, with 31.5% from Ford, 22.3% from Mazda, 13.7% from Isuzu, 11.2% from Toyota, 8.3% from Chevrolet and 13.0% of other brands. The proportion of hire purchase loan between new car and used car were 87% and 13%. In addition, the TISCO Group's strategy is to continue on expanding hire-purchase financing, given the ongoing market demand with the enhancement of service quality while continues to offer variety of services, as well as effective control of asset quality rather than engaging in price competition. In addition, the interest rates charged are competitive and the maximum payment period is in compliance with the Bank of Thailand rules.

#### • Consumer Loans

Consumer loans are mainly operated by TISCO Bank, providing consumer loans according to market needs with a strong focus on acceptable risk-adjusted return on capital (RAROC). The consumer loans segment has two main categories as follows,

**Mortgage Loans** are granted to acquire residential property, including multipurpose loans, which use property as collateral to support the client's liquidity. The repayment terms vary from 3 to 30 years with full collateral, with interest rates either floating or fixed in the first three years and floated rate for the remaining years. In addition, TISCO Bank has cooperated with Secondary Mortgage Corporation in providing mortgage financing with fixed interest rate.

As of December 31, 2016, mortgage loans were 978.81 million baht, decreased by 20.1% from 1,224.55 million baht in 2015 due to tightened screening credit policy.

**Consumption Loans** are operated by TISCO Bank Plc, and Hi-Way Co., Ltd; providing multipurpose loans for individuals and business owners in need of cash flow for various purposes. The Bank's loan against vehicle registration has continually enhanced in responses to diverse needs of various customer segments covering motorcycle, car sedan, and truck with repayment periods up to 60 months under slogan "TISCO Auto Cash – Quick cash delivery, No transfer of vehicle registration". Furthermore, the Bank expands scope of loan against vehicle registration to cover various type of vehicle i.e. large displacement motorcycle, food truck and etc. together with revision of credit policy to match with collateral value as well as customer risk profile.

To enhance enhance customers' convenience in accessing microfinance service, TISCO expanded branch network of loans against car and motorcycle registration nationwide under "Somwang" branch in which there were 135 of Somwang branches nationwide in 2016 and will further expand network to 200 branches within 2017. With an aim to enhance service convenience for new generation of customer, the customer can contact TISCO via website "www.tiscoautocash.co.th" and "www.somwang.co.th" to apply for online application service.

As of December 31, 2016, consumption loans were 23,228.20 million baht, increased by 13.9% from 20,399.23 million baht at of 2015.



#### Table shows details of retail loans

	December 31	2014	December 31, 2015		December 31, 2016			
Retail Finance	Amount (Million baht)	%	Amount (Million baht)	%	Amount (Million baht)	%	Change (%)	
Hire purchase loans	165,095.00	89.0	152,907.78	87.6	137,285.30	85.0	(10.2)	
Mortgage loans	1,310.82	0.7	1,224.55	0.7	978.81	0.6	(20.1)	
Consumption loans	19,035.73	10.3	20,399.23	11.7	23,228.20	14.4	13.9	
Total	185,441.55	100.0	174,531.56	100.0	161,492.31	100.0	(7.5)	

#### **Customer and Distribution Channels**

Target customers of the hire-purchase business are individuals with regular income or salary and good repayment record. The Group service's channels operate through the Bank's headquarters and its branch network and other subsidiary companies. The car hire-purchase business in TISCO Group is operated by TISCO Bank Plc, and TISCO Tokyo Leasing Co., Ltd while motorcycle hire-purchase is operated by Hi-Way Co., Ltd. TISCO Group has expanded client base towards dealer platform whereby the most of hire-purchase client has regular income and good repayment record.

For consumption loans which are operated by TISCO Bank Plc. and Hi-Way Co., Ltd. TISCO Group targets individual customer with good payment background and adequate earning ability.

#### 1.2 Bancassurance

The Bank has been granted Insurance Broker License since 2005 from the Department of Insurance under the Ministry of Commerce. The Bank provides insurance brokerage services for both life and non-life insurances covering various types of insurances. Over 10 years of servicing, the Bank has focused to select and develop both life and non-life insurance products that match with risks and needs of each customer segment towards open-architect platform. and the open-architect platform enable the Bank to select and develop product with the insurance company who is product expertise in the different business area. As a result, the Bank can provide suitable and valuable product for the customer. For non-life insurance, the service includes motor insurance, fire insurance, accidental insurance, critical illness insurance, and miscellaneous insurance. For life insurance, the service includes group-life insurance, health insurance. In addition, the Bank presently partner with several business partners who are the leading insurance companies with strong market presence and financial stability.

In 2016, the Bank emphasized to develop insurance product for the high net-worth and retail client. For the high net-worth client, the Bank launched short-term saving insurance policy and a unit linked insurance plan. The highlight product is namely "TISCO My Link", a unit linked insurance plan, the investor will benefit from both valuable life protection and maintaining good return from investment under a single integrated plan. For the retail customer, the Bank launched a motorcycle accidental insurance product namely, "Super Motorcycle" helping customer to reduce risk on daily accident including life, body, health and property damage insurance including third parties. In addition, the Bank has developed health insurance product towards concept "Health is Wealth" to alleviate burden from health expenses as well as support aging society trend by offering various types of insurance policy that meet customers' needs in every life stage.

# 2. Corporate Banking

Corporate Banking group provides 3 service types as follows

#### 2.1 Corporate Lending

Corporate Lending service is operated by TISCO Bank. Commercial finance facilities are provided to large corporate clients for commercial purposes, including loans and related services such as guarantees, aval, loan arrangement services and loan restructuring. Commercial lending is classified by the following service types:

# • Working Capital Loans

Working capital loans fill the need for business liquidity and cash flow, especially for industry and seasonal businesses, by facilitating loans for buying raw materials and inventory, and loans for account payable repayments. They are revolving loans, with repayment terms set for within one year. The terms and conditions of such loans are subject to credit review annually.

# • Project and Term Loans

Project and term loans fill the need created by medium or long-term business development projects which have a specific purpose. The funding project, as the ultimate source of funds for loan repayment, must be traceable in terms of project



progress. This segment mainly consists of term loans which have a repayment schedule in line with the timeline, progress and cash flow of the project. The Bank's policy is to support industry and manufacturing in all business areas, especially ones that support national development. Project and term loans are generally offered for building factories, offices or business expansion, property developments, infrastructure construction, project bids such as power plant or buying industrial machinery.

#### • Other Commercial Loans

Other than the two above-mentioned types, the Bank also provides credit for other commercial purposes such as loans against deposits or liquid assets with short or medium terms using liquidity assets as collateral. This segment includes loans for investment, which are medium or long-term funds which investors use to buy assets, such as property, which they then use as collateral, with the terms and conditions of the loan set according to asset earning ability.

#### • Guarantee and Aval Services

The Bank provides guarantees and aval services for our client's business partners by issuing project bidding bonds, performance bonds and purchase guarantee letters to manufacturers. Terms of letters of guarantee are flexible and made to suit the beneficiary's needs.

#### • Loan Consultancy and Related Services

The Bank provides full-service loan consultation services in such areas as financial structuring and debt restructuring, and is also a syndicated loan arranger, facility agent and security agent.

#### • Custodian Service

The Bank provides custodian service for safekeeping the clients' assets and securities, payment and delivery, and performs the fiduciary duty of acting as custodian for provident fund, private fund, juristic person and individual, including confirmation of net asset value for provident fund.

#### 2.2 Commercial Lending

Commercial lending provides commercial credits mainly in small and medium-sized businesses such as inventory financing for car dealers, working capital loans, project finance and hire-purchase and leasing loans for customers in various segments including automobile & parts, logistics, etc.

As of December 31, 2016, TISCO Group had a corporate lending portfolio of 46,509.94 million baht (accounted for 20.7% of total loans) increased by 7.3% (YoY) from 43,327.30 million baht at the end of 2015 mainly due to the loan drawdown from the clients in public utilities and services sector. The commercial loan portfolio stood at 16,454.07 million baht, decreased by 17.3% (YoY) from 19,888.60 million baht at the end of 2015 from the decline in loan demand in logistic sector and Car Inventory Financing. The loan portfolios are detailed as follows:

	December 31, 2014		December 31, 2015		December 31, 2016		Change
Type of Business	Amount (Million baht)	%	Amount (Million baht)	%	Amount (Million baht)	%	(%)
Manufacturing and commerce	18,862.96	7.2	12,126.50	5.1	10,496.69	4.7	(13.4)
Real estate and construction	12,160.59	4.6	11,987.70	5.0	11,696.34	5.2	(2.4)
Public utilities and services	21,802.94	8.3	18,837.43	7.9	23,908.50	10.6	26.9
Agriculture and mining	256.73	0.1	375.67	0.2	408.41	0.2	8.7
Corporate Lending	53,083.22	20.2	43,327.30	18.2	46,509.94	20.7	7.3
<b>Commercial Lending</b>	23,389.51	8.9	19,888.60	8.3	16,454.07	7.3	(17.3)
Retail loans and other loans	186,311.10	70.9	175,043.93	73.5	161,969.99	72.0	(7.5)
Total TISCO Loan	262,783.83	100.0	238,259.84	100.0	224,934.00	100.0	(5.6)

# **Customer and Distribution Channels**

The target customers are mainly customer base who have established long-term relationship with the Bank, and new customers from industries that support economic growth or sectors with strong government backing, such as automobile and parts, agriculture and food processing, transportation and logistics, and petrochemicals. In addition, the Bank also emphasizes on future infrastructure projects such as those in the energy, property development, and construction as well as utilities sectors.

The Bank provides corporate and commercial loans towards headquarter in Bangkok. The customer will directly contract through our customer relationship officer. In addition, the Bank also participate loan syndication for mega project with other financial institutions both local and foreign bank.



#### 2.3 Investment Banking

TISCO Securities Co., Ltd. is a leader in investment banking service with a long-established reputation more than 46 years in providing the best service to both with corporate and government-related clients. With high caliber and highly experienced professionals, TISCO Securities Co., Ltd. is specialized in many essential industries such as energy & utilities, petrochemicals, telecommunications, transportation & logistics, health care, banking & financial institutions, media & entertainment, and manufacturing, together with a wealth of experience in equity and debt markets, both domestically and internationally. TISCO Securities Co., Ltd. has been approved by the SEC to provide financial advisory services and granted an underwriting license from the Ministry of Finance. The full range of financial advisory and underwriting services are covering various types of instrument including equity, debt, and convertible instruments. Moreover, TISCO Securities Co., Ltd. also provides financial advisory service for merger & acquisition, privatization advisory and implementation, project financing, debt restructuring, feasibility study, project valuation, and general advisory, etc.

In 2016, TISCO's investment banking was trusted by our customers to provide various financial advisory services including financial advisory service for merger and acquisition, company valuation, tender offer, and financial advisory and underwriting service for the Initial Public Offering ("IPO"). The highlighted transactions in 2016 included the financial advisory and tender offer preparer service for VGI Global Media Plc. on tender offer for shares of Master Ad Plc., with maximum total value of 2,071 million Baht. Moreover, investment banking team acted as financial advisor and lead underwriter for the initial public offering of TPBI Plc. and BT Wealth Industries Plc. with the issue size of 1,080 million Baht and 585 million Baht respectively. Furthermore, investment banking team performed as joint-lead underwriter together with TISCO Bank Plc. as joint financial advisor for the initial public offering of BCPG Plc. with total issue size of 5,900 million Baht.

#### 3. Wealth & Asset Management

With an aim to become "Top Advisory House", TISCO offers full range of financial and investment advisory services under the brand "TISCO Wealth". TISCO Wealth provides comprehensive wealth management services including banking, securities brokerage, and asset management to deliver investment solutions for our clients in meeting up with their savings and investment demand. TISCO Wealth's client can be categorized into 3 groups including TISCO Premium, TISCO Platinum, and TISCO Private. These groups are defined by total consolidated portfolio including both investment in fund, securities, and deposits. TISCO Premium is defined as client having total consolidated portfolio of 1 to 5 million baht. TISCO Platinum is defined as clients having total consolidated portfolio of 5 to 20 million baht while TISCO Private is defined as clients having total consolidated portfolio of more than 20 million baht. TISCO Wealth clients are closely serviced by our personal banking officers, wealth managers, and private bankers, who provide deposit services and various types of investment advisory for both onshore and offshore investment.

TISCO Wealth clients enjoy full range of financial and lifestyle privileges including fees exemption on financial transaction services, updates on investment news, investment seminars, and special privileges including birthday privilege, lifestyles events, travelling, healthcare privilege, and special discounts on selected stores.

In 2016, TISCO Wealth continued to focus on its service excellence in being a full coverage investment advisory house. Regarding this aspect, TISCO's Economic Strategy Unit has issued TISCO Investment Portfolio Strategy or TIPS, a comprehensive report covered in-depth analysis of global economy, financial markets, and investment strategy. Moreover, TISCO Wealth has offered foreign investment funds and trigger funds which are used as wealth management solutions for each of our clients. TISCO Wealth has emphasized to enhance staff's quality by aiming to acquire Certified Financial Planner (CFP) in the future.

Wealth & Asset Management group provides 6 service types as follows:

# 3.1 Private Banking

Private Banking is responsible for high net-worth clients having deposits and investment portfolio more than of 20 million baht. The private banking services include bank deposits, cash management services, professional financial and investment advisory as well as fund management services. In 2016, TISCO Bank continued to provide in depth investment advisory service covering all investment types and asset classes around the world through TISCO Investment Center with professional investment consultant. In addition, TISCO has regularly arranged investment seminars by TISCO Investment Guru to support investors' needs.

# 3.2 Retail Deposit

TISCO Bank has offered a variety of deposit products such as current, savings, and fixed deposits along with related financial transaction services, for example, issuance of cashier cheque and personal cheque, cheque clearing, and funds transfer. In 2016, TISCO Bank has continued to focus on a complete range financial and investment products by offering new savings account and special deposits campaign such as 11-month Term Deposits for individuals with minimum deposits requirement of 500,000 baht. This account offers higher interest rate comparing with other term deposit in the market. To support the government's National e-Payment policy, the Bank has launched a new deposit campaign for fund transferred via Promptpay. Under the Bank's Promptpay campaign, fund transfer fee is exempted for unlimited number of times with transaction limit set for each type of deposit account. The transaction can be carried out by using mobile phone number or ID card number instead of bank



account number towards various channels including bank branch, ATM, and etc. As a result, the fund transfer transaction will be more convenient, quicker, and safer way.

#### 3.3 Private Sales Brokerage

Private Sales Brokerage is operated by TISCO Securities Co., Ltd ("TISCO Securities"), as a member number two on the Stock Exchange of Thailand, offering brokerage services to retail clients through head office in Bangkok and four other branches upcountry including Chiang Mai, Nakhon Pathom, Nakhon Ratchasima, and Udon Thani. Service foundation of TISCO Securities Co., Ltd is built on quality and client satisfaction while adhering to ethics and service integrity. In addition, client can choose services by placing orders through their designated marketing officers or by themselves through internet channel.

At the end of 2016, TISCO Securities Co., Ltd's market share of individual customer was at 1.64%. With an aim to expand market aggressively in term of customer base, trading volume and developing new technology, TISCO Securities Co., Ltd has continued Banker to Broker initiative with the Stock Exchange of Thailand in which investors can open trading account of both equity and derivatives at TISCO Bank branches.

To align with the digital broker strategy, TISCO Securities has enhanced the capability of TISCO Stock Scan, a stock investment application in which investors can search for stocks according to their investment style and risk appetite. The new TISCO Stock Scan Version 2.0 has a new function called "Model Portfolio" or a function for investors to compare between different portfolios including comparison with suggested portfolios from TISCO Weekly Stock Guru and TISCO Smart Tactics. To provide real-time services, investors can contact TISCO via Line application: @TISCOeResearch which provides news and research by TISCO Research team. In addition, TISCO Securities has continually promoted marketing activities and provide investment knowledge in Bangkok and key provinces to investors as well as our marketing staffs to attain the best possible service for the customer. Apart from domestic investment, TISCO Securities also provides international brokerage services namely "TISCO Global Trade" to provide investment opportunities for the customer who demands to invest in world-class companies in 5 leading countries including United State of America, Britain, Japan, Hong Kong, and Singapore.

# **Table shows information on TISCO Securities business**

(Unit: Million baht)

Information of TISCO Securities Business	2014	2015	2016
Trading values of Individual Customer	240,369.35	214,260.86	206,359.12
Overall Market Share – Company <sup>/1</sup>	2.9	2.8	2.4
Market Share – Individual Customer	2.0	1.9	1.6

<sup>/1</sup> SET and MAI

Source: TISCO Securities Co., Ltd.

# 3.4 Institutional Brokerage

TISCO Securities Co., Ltd offers brokerage services to institutional clients through head office in Bangkok. As of December 31, 2016, the market share of institution customer was 2.7% comprised of 3.0% from local institution investor and 2.5% from foreign institution investor. In 2016, the strategy for institutional brokerage aims at expanding the market aggressively by brought leading corporation's representatives to meet with global investors through Deutsche TISCO Investment Advisory Company Limited in providing world-class equity research and strategic investment advisory service for domestic and foreign institutional investors.

# Table shows information on TISCO's Securities Business

(Unit: Million baht)

Information of TISCO Securities Business	2014	2015	2016
Trading values of Institutions Customer	297,658.92	299,084.84	318,798.58
- Domestic	151,084.45	141,833.11	157,520.69
- Foreign	146,574.48	157,251.73	161,277.89
Market Share – Institutions Customer <sup>/1</sup>	3.6	3.4	2.7
- Domestic Institutions	3.9	3.6	3.0
- Foreign Institutions	3.3	3.3	2.5

<sup>/1</sup> SET and MAI

Source: TISCO Securities Co., Ltd.



#### 3.5 Asset Management

TISCO Asset Management Co., Ltd. operates provident funds, private funds, and mutual funds management as permitted under its mutual fund and private fund management licenses granted by the Ministry of Finance. Details are provided as follows

# • Provident funds

TISCO Asset Management Co., Ltd's provident fund management license covers advisory services for setting up provident funds, and registrar and advisory services for provident fund committees. Fund investments may cover a wide range of instruments, in line with consent from the respective provident fund committees.

As of December 31, 2016 there were 69 provident funds accounted for asset under management amounted to 131,073.24 million baht, up by 10.4% (YoY), representing 4,143 companies and 617,730 members. As of December 31, 2016, the provident fund business accounted for a market share of 13.5% putting the company in 3<sup>rd</sup> place in the overall market, based on net asset value. The breakdown of TISCO Asset's provident fund types is shown below

(Unit: Million baht)

TISCO Asset Provident Fund	2014	2015	2016	% Growth
Single Fund	48,344.09	44,938.98	46,782.57	4.1
Master Fund	62,107.54	73,797.99	84,290.67	14.2
Total	110,451.63	118,736.97	131,073.24	10.4

#### Private funds

TISCO Asset Management Co., Ltd provides private fund management services for individuals and juristic persons taking into account the client's risk-return profile in offering a wide range of investment alternatives including equity, fixed income, and mutual funds. Clients receive reports which summarize fund performance on a regular basis.

As of December 31, 2016, there were 294 private funds accounted for asset under management amounted to 26,732.95 million baht, increased by 1.2%. As of December 31, 2016, the private funds business accounted for a market share of 3.6%, putting the company in 8<sup>th</sup> place in the overall private fund market. The breakdown of TISCO Asset Management Co., Ltd.'s private fund types is shown below

(Unit: Million baht)

TISCO Asset Private Fund	2014	2015	2016	% Growth
Juristic person	18,842.67	15,791.17	15,789.24	(0.0)
Individual	10,802.88	10,622.07	10,943.71	3.0
Total	29,645.55	26,413.25	26,732.95	1.2

#### Mutual funds

TISCO Asset Management Co., Ltd provides mutual fund management services for retail investors. Mutual fund units are sold to the general public with due consideration given to finding the right investment type suitable for each investor's needs. TISCO Asset Management Co., Ltd focuses on efficient investment based on continuous research and risk management. It reports fund performance to the public regularly.

As of December 31, 2016, there were 69 mutual funds accounted for asset under management amounted to 35,356.24 million baht. As of December 31, 2016, the mutual fund business accounted for a market share of 0.8% and ranked  $16^{th}$  in the overall mutual fund market.

# **Distribution Channels**

In general, TISCO Asset Management Co., Ltd. uses direct market approach as main channel for all fund types. For mutual fund business, the company has additional channels consisting of selling agents from banks, finance and securities companies, as stated in their prospectus. In addition, TISCO Asset Management Co., Ltd also increased distribution channel through internet trading in order to increase customer's service convenience.



#### 3.6 Cash Management Services

The Bank's Cash Management Services include cash inflow and cash outflow management for corporate clients, which ultimately help increase operation efficiency and reduce operating cost for clients. Cash Management Services comprise of three main business areas, TISCO Collection, TISCO Payment, and TISCO Liquidity Management. Additionally, TISCO E-Cash Management was introduced to facilitate customer in performing business transaction and enquiring consolidated account information.

#### 4. Corporate Affairs & CSR

Corporate Affairs & CSR group aims to promote business operational efficiency while ensuring that business ethics and a strong sense of social responsibility are incorporated into corporate core values. With an aim to achieve sustainable value creation to all stakeholders, TISCO has placed great emphasis on building strong supportive network among our stakeholders, to promote long-term social development, environmental awareness, and arts & cultural support programs. Furthermore, all governance and support functions are centralized at the Company; subsidiary companies shall outsource all such activities back to the Company. These include, but not limited to, the following functions:

- Enterprise Risk Management, Risk Research, Investment, Corporate Accounting, Credit Control
- Product Development and Marketing, Digital Channel, Bancassurance
- Internal Audit, Compliance, Operational Risk Management, Legal Office, Corporate Secretariat Office
- Corporate Marketing & Communication, Economic Strategy, Corporate Services
- Human Resource Administration, Human Resource Services,
- Productivity, Data Management, Project Management Office, Solutions Development, Enterprise Architecture, Information Security

In addition, TISCO also has Treasury department as a unit under the Bank, which is responsible for asset and liability management activities including the procuring of funding sources from local and foreign financial institutions, and investing and trading bonds in order to maximize return under the corporate guidelines and risk policy and in compliance with all related rules and regulations. It also manages liquidity according to the BoT regulations.

TISCO Securities Co., Ltd handles the securities trading business and trades equity securities for company accounts, with an aim to maximize investment return. However, securities trading volume was insignificant because TISCO Securities has maintained its investment policy of long-term return rather than short-term trading gain. In addition, TISCO Securities Co., Ltd actively performs securities trading when the stock market is in favorable condition. TISCO Securities Co., Ltd only invests in good performance and strong fundamental securities to minimize market risk.

#### 2.2 Market and Competition

#### 2.2.1 Commercial Banking Business

#### Market

As of December 31, 2016, there were 30 banks consist of 16 Thai commercial banks and 14 subsidiaries and branches of foreign banks. The conditions of deposits and loans market are detailed as follows

## **Deposits**

As of December 31, 2016, deposits in Thai commercial bank industry<sup>1</sup> were at 11,359,415 million baht, up by 1.5% (YoY), decelerated from 2.8% in 2015 along with the sluggish loan demand. At the end of 2016, average 3-month deposit interest rate of the top four large banks was at 0.93%, decreased from 1.01% at the end of year 2015 following the lower deposit demand of commercial bank. In 2016, the Bank's deposits<sup>2</sup> was 155,950.82 million baht, down by 1.9% (YoY), comprising of 155,913.90 million baht of deposits and 36.92 million baht of short-term borrowings.

-

<sup>&</sup>lt;sup>1</sup> Summary of Assets and Liabilities Form (C.B. 1.1) Bank of Thailand

<sup>&</sup>lt;sup>2</sup> Deposit includes the short-term borrowings



## Table showing movement of average interest rates of Thai commercial banks

(Unit: % per year)

	2014	2015	2016
Minimum Lending Rate (MLR) /1	6.75	6.51	6.26
3-month fixed deposit rate <sup>/1</sup>	1.30	1.01	0.93

<sup>1</sup> Average interest rate at the end of each period of four large banks, i.e. Bangkok Bank Plc., Siam Commercial Bank Plc., Krung Thai Bank Plc. and Kasikornbank Plc.

#### **Loans**

As of December 31, 2016, total outstanding loans of Thai commercial bank industry were 10,602,143 million baht, decreased by 1.3% (YoY) following sluggish economic recovery. At the end of 2016, the average MLR at the top four large banks was at 6.26% per year, decreased from 6.51% p.a. at the end of year 2015. The Bank's loan was 213,993.66 million baht, down by 6.4% (YoY).

#### Table exhibits comparison of assets, deposits and loans as of December 31, 2016

(Unit: Million baht)

		Market		Market		Market
Commercial Banks	Assets	Share (%)	Deposits	Share (%)	Loans	Share (%)
1. Krung Thai Bank Plc.	2,838,799	17.9	2,116,659	18.6	1,777,103	16.7
2. Bangkok Bank Plc.	2,661,442	16.7	2,021,454	17.8	1,850,637	17.4
3. Siam Commercial Bank Plc.	2,614,798	16.4	1,975,158	17.4	1,734,199	16.4
4. Kasikorn Bank Plc.	2,467,252	15.5	1,798,440	15.8	1,589,192	15.0
5. Bank of Ayudhya Plc.	1,805,967	11.4	1,102,914	9.7	1,302,639	12.3
6. Thanachart Bank Plc.	906,868	5.7	677,807	6.0	632,310	6.0
7. Thai Military Bank Plc.	820,172	5.2	599,021	5.3	568,335	5.4
8. UOB Bank Plc.	451,743	2.8	324,081	2.9	308,971	2.9
9. CIMB Thai Bank Plc.	295,623	1.9	183,877	1.6	193,189	1.8
10. TISCO Bank Plc.	260,742	1.6	155,951	1.4	213,994	2.0
11. Kiatnakin Bank Plc.	220,312	1.4	110,209	1.0	167,442	1.6
12. Standard Charter Bank(Thai) Plc.	209,695	1.3	149,639	1.3	138,051	1.3
13. Land & House Bank Plc.	190,701	1.2	52,180	0.5	32,284	0.3
14. ICBC (Thai) Plc.	158,151	1.0	92,024	0.8	93,797	0.9
Total	15,902,265	100.0	11,359,414	100.0	10,602,143	100.0

Source: Summary of Assets and Liabilities Statement (C.B. 1.1) Bank of Thailand

Car hire-purchase business, the major business of the Bank, generally expanded in line with automobile industry growth. In 2016, domestic car sales were 768,788 units, down by 3.9% (YoY) due to lingering effect after the end of government's excise tax rebate scheme for first-time car buyers as well as consumer was cautious on spending. For year 2016, the total new car sales comprised 36.4% of passenger car and 63.6% of commercial car. In addition, TISCO's penetration rate was at 8.0% to total new car sales.

## Table showing car sales in Thailand during 2012-2016

(Unit: Vehicle)

Category	2012	2013	2014	2015	2016
Passenger car	669,954	631,223	369,836	299,309	279,827
Commercial car	766,356	699,447	511,996	500,323	488,961
Total	1,436,310	1,330,670	881,832	799,632	768,788

Source: Automobile Institute

# Competition

In 2016, commercial banking industry performance was improved compared with the previous year amidst sluggish economic recovery and volatile economic environment. The weak consumer confidence together with high level of household debt caused has pressured on asset quality of loan portfolio, particularly retail and SMEs credits. Nevertheless, the provision buffer and capital fund remained solid which had cushion against the weak asset quality. Meanwhile, the Bank of Thailand maintained the policy rate at the 1.50% in 2016 to stimulate consumption and support the domestic economic recovery. The competition in deposit



market was slowdown alongside with the decelerated loan growth. The commercial banks launched deposit campaigns to maintain customer base as well as term deposits to maintain cost of fund. Some commercial banks have developed mobile banking service to facilitate banking transaction while some of them reduced bank branches to improve operational efficiency. In addition, TISCO Bank continued to focus on expanding retail deposit customer base by offering savings products that earn appropriate yield as well as improving services to enhance customer convenience.

For corporate and SMEs banking businesses, the competition remained intense to maintain the existing customer base as well as expanded new customer. Most of the players adopted pricing strategy and integrated financial solution to serve the customer. Nevertheless, the commercial banks tightened credit policy for SMEs segment to curb the weakened asset quality. Meanwhile, some of corporate customers tend to raise fund from the issuance from equity and debt instrument. TISCO Bank has focused on controlling asset quality as well as preparing to cope with economic uncertainty. Thus, the Bank aims to compete on service quality rather than pricing. The Bank also expands customer base by deploying long experience in the business, excellence operation, and quality service to response with diverse needs of the customer.

For auto hire purchase business, the competitors in auto hire purchase business can be divided into two major groups: 1) commercial bank and leasing company, a subsidiary of commercial bank and 2) subsidiary companies of car manufacturers and car dealers (captive finance companies). For the year 2016, the competition in auto hire purchase market remained intense despite the total car sales was declined by 3.9% (YoY) following high household debt level with lingering effect from the government's tax incentive for first-time car buyers. Meanwhile, the used car sales improved from the previous year partly due to the higher price of new car and more reasonable price of used car. Nevertheless, TISCO Group has retained the competitive advantage in new car business from being the key strategic partner with car manufacturers and car dealers of Ford, Mazda, and Volvo. Amidst economic volatility, TISCO Group continues to expand customer base through efficient and high standard of service, long experience in hire purchase business, good relationship with car dealers, effective cost and risk management together with extensive customer database.

As of December 31, 2016, the Bank was ranked at 10<sup>th</sup> place among Thai commercial banks based on asset size. The market share of assets, deposits and loans were 1.6%, 1.4% and 2.0% respectively.

#### 2.2.2 Securities Business

#### (1) Securities and investment banking business operated by TISCO Securities Co., Ltd.

# Market

At the end of 2016, there are 41 companies¹ who have been granted to operate brokerage business service and 72¹ companies who have been granted to operate financial advisory service by the office of Securities and Exchange Commission. In 2016, SET index closed at 1,542.94 points, increased by 254.92 points (19.8% YoY) from 1,288.02 points at the end of 2015. Meanwhile, the average daily turnover was at 50,245 million baht, improved by 22.1% from 2015. For derivative market, total trading volume increased 43.3% to 70 million contracts from a year earlier. The average daily volume increase to 285,148 contracts per day, significantly improved from 199,749 contracts per day in 2015. In primary market, there were 23 newly listed companies in SET and MAI markets and 4 property funds (REITs). The total offering size of newly listed securities was 52,781.08 million baht, down by 59.32% (YoY).

Despite the robust growth in average trading turnover, the capital market in 2016 moved upswing amidst domestic and external turbulence. The SET index closed at 1,542.94 points, up by 19.8% (YoY) mainly contributed by strong foreign fund inflow during the second half of the year together with improving consumer's confident towards domestic economic recovery.

-

<sup>1</sup> Source: www.sec.or.th



#### **Table shows capital market conditions**

	2014	2015	2016
SET index (points)	1,497.67	1,288.02	1,542.94
Market capitalization (million baht)	13,856,283	12,282,755	15,079,272
Trading turnover (million baht)	10,193,179	9,997,372	12,259,772
Average daily turnover (million baht)	41,605	41,141	50,245
Dividend yield (%)	2.94	3.36	3.04
Price to earnings ratio (times)	17.81	22.57	18.55
Number of listed companies on the SET	502	517	522
Volume of derivative contract (contracts)	36,021,150	48,538,899	69,576,164

Source: The Stock Exchange of Thailand

#### Competition

Although there are a lot of players in securities brokerage market, the new players still interest to enter the market amidst the brokerage business liberalization. Thus, the brokerage market competition remained intense to maintain and expand market share. Most of market player has adopted price cutting strategy as well as pure online trading brokerage service to reduce operating cost. Furthermore, some of market players adopted revenue diversification strategy through new sources of income including cross-border business activity to expand investment banking business, exclusive partnership with international brokers in order to increase market share in foreign institution and extend to global market services, and new business expansion such as derivatives warrant business, derivatives business, selling agent business, etc. Also many securities companies extensively operated their own proprietary trading to increase trading income. Going forward, the competitive pressure will be significantly increased led by commission fee liberalization in which sliding scale commission fee will be applied to individual investor while freely negotiated commission fee will be applied to institutional client. TISCO Securities Co., Ltd has no policy in aggressive price cutting. However, TISCO Securities Co., Ltd. focuses to serve fundamental investors rather than speculative investors, by producing high quality research article, and developing other services as an alternative for the investor.

For the year 2016, TISCO Securities has enhanced several service capabilities. For instance, the new Stock Scan application which is a tool that helps customer to sort out prominent stock according to investment style and their risk appetite to be more modern and outstanding, Aspen application for helped customer to received instant news around the world, also the smart technical tools as well as launching Line: @TISCOeResearch which provide news and research by TISCO Research team. For the institutional client business, Deutsche TISCO Investment Advisory Co., Ltd has continually developed research and investment advisory services to serve local and foreign institutional investors. In 2016, TISCO Securities Co., Ltd accounted for a market share (excluding proprietary trading) of 2.4%, ranked 22<sup>nd</sup> place among 36 securities companies.

In the investment banking sector, the competition is intense as there are a lot of market players while market demand is limited. Most of the players emphasize in quality of team, experience and expertise in financial advisory as well as established long-term relationship with customer.

# (2) Asset Management business operated by TISCO Asset Management Co., Ltd.

# Market

For the asset management industry, there are 26 players including asset management companies, commercial banks, securities companies, and insurance companies. As of December 31, 2016, the asset under management of asset management market totaled 6,248,980 million baht, increased by 14.6% (YoY). Furthermore, the provident funds totaled 973,273 million baht, increased by 10.1% (YoY) while private funds totaled 746,170 million baht, increased by 26.3% (YoY). Mutual funds totaled 4,529,538 million baht, increased by 13.9% (YoY). The details of market funds at year-end of 2014 to 2016 are shown as follows:



#### **Table shows Asset Management market**

(Unit: Million baht)

Funds	2014	2015	2016
Provident Fund	837,078	883,693	973,273
Private Fund	479,421	590,791	746,170
Mutual Fund	3,676,089	3,977,595	4,529,538
Total	4,992,588	5,452,079	6,248,981

Source: Association of Investment Management Companies

#### Competition

Overall asset management industry remained highly competitive in all business segments. For provident fund business, TISCO Asset Management Co., Ltd (TISCO Asset) has continued to maintain its market share and leading market position with the highest number of corporate accounts. In 2016, the number of leading corporates that newly assigned TISCO Asset Management as their provident fund manager were more than 300 companies, e.g. Philips (Thailand) Co.,Ltd., Super Rich International Exchange (1965) Co.,Ltd., After You Plc., Harley-Davidson (Thailand) Co.,Ltd. and etc. Also there are funds that transferred to TISCO Asset such as The Boston Consulting Group (Thailand) Co.,Ltd. and Bangkok International Preparatory and Secondary School and etc. As of December 31, 2016, master fund continually grew with total size of 84.74 billion baht, accounting for 65% of total provident fund under management of 131.07 billion baht.

In 2016, the mutual fund industry consistently grew by 13.8% with total asset under management around 4.5 trillion baht under the economic volatility both from internal and external factors causing investors to remain cautious and allocate their investment to lower risk assets. In the past year, the asset management companies focused on multi-asset strategy by investing in various assets such as bond, equity, property fund, and REITS (Real Estate Investment Trusts) in order to maximize return. Moreover, TISCO Asset Management captured the investment opportunity in both domestic and foreign capital markets by launching trigger funds including investment in either local or foreign equity totaled 9 funds. Meanwhile, there were 7 trigger funds achieved the target in 2016. TISCO Asset Management Co., Ltd. launched 5 Equity funds that invest in US Equity market, India Equity, world commodity market and Thailand Equity. In addition, TISCO Asset Management launched various mixed fund such as TISCO Income Fund providing choices for investors to diversify portfolio. As of December 31, 2016, mutual fund continually grew with total size of 35.36 billion baht.

The private fund business also has intense competition especially in institutional clients for example university group, co-operative group and organization group. Nonetheless, TISCO Asset Management focused on expanding individual client base with professional investment advisory service by highly experienced fund managers that can meet variety of clients' demands, together with effective risk management. As of December 31, 2016, private fund continually grew with total size of 26.73 billion baht with totaled 300 accounts.

Table shows the TISCO's asset under management by type of fund business as of December 31, 2016

Funds	Net asset under management (Million baht) Market Share (%)		Market Rank
Provident Fund	131,073.24	13.5	3/16
Private Fund	26,732.95	3.6	8/22
Mutual Fund	35,356.24	0.8	16/21
Total	193,162.42	3.1	9/26

Source: Association of Investment Management Companies



#### 2.3 Resources

#### 1) Sources of Fund

Apart from the Group's capital, most of the Group's and its subsidiaries' funds are sourced from deposits, interbank and money market and short and long-term borrowing. The details of sources of funds are as follows

(Unit: Million baht)

Sources of Fund	2014	2015	2016
Deposit and Short-term Borrowings	213,295.16	165,281.11	161,034.44
Interbank and Money Market Items	10,692.44	10,030.06	5,196.60
Debentures	57,699.90	67,582.00	64,362.00
Other Liabilities	10,162.31	9,206.18	9,353.82
Total Sources of Fund from Liabilities	291,849.81	252,099.35	239,946.86
Capital	25,823.69	28,194.33	31,325.54
Total Sources of Fund	317,673.50	280,293.68	271,272.40

As of December 31, 2016, list of assets and liabilities breakdown by term to maturity is shown in the following table:

(Unit: Million baht)

							(Unit: Mill	ion baht)
Transaction	At call	0 – 3 months	3- 12 months	1-5 years	Over 5 years	Unspecified	Non performing loans*	Total
<u>Financial assets</u>								
Cash	1,149	-	-	-	-	-	-	1,149
Interbank and money market items	1,707	36,359	1	-	-	-	-	38,067
Derivative assets	-	1,851	2,164	1,102	2	2,070	-	7,189
Loans to customers	24,464	23,437	49,886	111,272	10,686	-	5,710	225,455
Securities and derivatives business receivables	-	1,374	-	-	-	-	-	1,374
Receivable from clearing house	_	145						145
	27,320	63,166	52,051	112,374	10,688	2,070	5,710	273,379
Financial liabilities								
Deposits	59,280	61,634	33,833	320	-	-	-	155,067
Interbank and money market items	837	639	1,277	-	2,444	-	-	5,197
Liabilities payable on demand	180	-	-	-	-	-	-	180
Derivative liabilities	-	-	-	34	-	-	-	34
Debts issued and borrowings	37	24,730	22,739	15,500	7,323	-	-	70,329
Securities and derivatives business payables		1,511						1,511
	59,884	88,964	57,849	15,854	9,767			232,319
Off-balance sheet items								
Aval to bills and guarantees								
Loans	5	298	16	26	1	645	-	996
Other commitments	-	-	4,410	3,349	-	30	-	7,789
* Non-performing loan according to the BOT's guidelines								

Details of risk of duration mismatch are described in Part 1 Section 3: Risk Factor.

# 2) Lending

# · Credit granting policy

# **Commercial loans**

TISCO Group (specified for TISCO Bank and credit granting companies) has a policy to emphasize prudent growth in commercial and retail lending. In each new credit approval, the Bank thoroughly considers the borrower's business potential, opportunities, ability to repay, collateral, and also the rate of return that justifies the risk of each borrower. TISCO Group focuses on expanding business into markets with acceptable risks/returns in which it has sufficient expertise. TISCO Group performs analysis and key risk characteristics prior to entering new markets.

The collateral policies vary, depending on the type of credit. Prudent collateral policies are employed with effective procedures to stabilize collateral values under the specified conditions and to minimize potential losses. However,



TISCO Group may selectively grant loans without collateral to certain borrowers considered to have high creditworthiness on a case-by-case basis. For the appraisal of collateral values, the Bank has a policy to have the collateral appraised by an independent appraiser or the internal asset appraisal unit before any loan can be drawn. TISCO Group's Appraisal Sub-Committee is responsible for approving the appraisal value proposed by the internal unit and independent appraisers under the company's guidelines in compliance with the regulations of the BoT.

TISCO Group has established prudence procedures for all credit approvals to ensure high credit quality while maintaining customer satisfaction. Approved credits are reviewed and controlled in compliance with overall credit policies.

The maximum credit terms are set according to the regulations of the BoT. TISCO Group has constructed a pricing policy aligned with current market conditions and credit exposure as well as the cost of funds without any price undercutting strategy.

#### **Retail loans**

The hire-purchase business covers a large portion of the retail credit portfolio. TISCO Group has a policy to aggressive expand its hire-purchase business in this market with justified risk-adjusted returns. TISCO Group has established a standard approval process for the hire-purchase portfolio and other retail loan portfolios by systematically implementing a credit-scoring system which has been developed from an internal database to effectively control and shorten the loan approval process.

Credit policies have been regularly reviewed to reflect the current market situation and support loan expansion in a prudent manner. Nevertheless, overall customers still have appropriate risk-adjusted return. Meanwhile, TISCO Group has a policy to maintain good credit quality compared to competitors without resorting to a price-cutting policy. In this respect, the focus on enhancing quality of service and good business relationships is a vital competitive tool. For the collateral policy, hire-purchase assets are supported by adequate secondary markets and appropriate insurance strategies.

For mortgage loans, the approved credits do not exceed 90% of the collateral value with terms and conditions varying with the types of collateral, while other retail loans without collateral require higher interest rates to offset the higher risk being assumed.

#### Credit Approval Limits and Authorities

The Credit Committee is responsible for overseeing the credit approval process under the credit policies and guidelines set forth by the Executive Board.

In addition, credit approval policies have been clearly stated in terms of credit limits and delegation of authority. All corporate loan transactions must be reviewed and approved by the Credit Committee while loan facilities considered material and large in size must be approved by the Executive Board.

For the retail credit portfolio, which naturally covers small transaction sizes, the credit approval process and delegation of authority varies according to the level of credit limit as controlled by overall credit policies. Large retail credits must be approved by the Credit Committee or the Executive Board after reviewing the types and purposes of loans on a case-by-case basis.

For hire purchase business, TISCO has also implemented a credit-scoring system to assist the loan approval process in which customer characteristics, loan terms and conditions are taken into consideration for the computation of credit scores.

#### • Credit Risk Management

The Risk Management Committee of the Bank, comprised of senior management from key business lines, has been delegated the authority to set up policies, guidelines and procedures for overall credit risk management. Meanwhile, the Credit Committee and Chief Credit Officer, who are in charge of the loan approval processes of each credit transaction, set up guidelines for the delegation of approval authority at different levels for different types of facilities. The Problem Loan Committee is set up to monitor and follow up on problem loans and set up appropriate provisions for potential loan losses. Moreover, Risk Management Committee will report risk management activities to the Risk Management Committee of TISCO Financial Group Public Company Limited, the parent company, on a regular basis in compliance with Consolidated Supervision principle of the Bank of Thailand.

To ensure independence in carrying out the credit approval process and reporting to the Risk Management Committee, credit quality control functions are clearly separated from marketing functions. Moreover, credit review functions assigned by the Internal Control function and the Audit Committee are responsible for reviewing ongoing credit approval processes and ensuring transparency in overall credit granting procedures.



A credit grading system has been adopted in credit risk assessment for both corporate and retail credit portfolios in accordance with the implementation of the Internal Ratings Based approach (IRB) resulting in more efficiency in capital utilization in the long term.

In controlling risks from credit concentration, TISCO Group has set up a concentration limit which defines the maximum credit exposure for each individual borrower or borrowing group. Moreover, concentration in a single sector is also controlled within an acceptable level, and considered in combination with the sector exposure of equity investment. Furthermore, TISCO Group complies with the regulations of BoT concerning single lending limits.

#### Credit Collection

TISCO Group regularly performs credit reviews of the loan portfolio and monitors problem accounts. The Credit Committee closely co-ordinates with credit departments, and follows up accounts with potential problems promptly after a missing repayment is reported. Also, Problem Loan Committee meetings are arranged to review the status of borrowers, set up debt collection schedules and follow-up procedures, pursue legal action, and set aside provisions for loan losses. In the follow-up procedures, the credit officer reports to the Problem Loan Committee on all restructure cases on a regular basis.

For the retail credit portfolio, TISCO Group strives to continuously improve the strategies and procedures for debt collection and follow-up, in line with economic conditions and related laws and regulations, particularly with regard to notification from the Office of Consumer Protection. The main collection and follow-up process includes collection, follow-up and asset repossession, legal process and enforcement.

#### · Debt restructuring

The objective of debt restructuring is to resolve problem loans, which are affected by economic downturns or the borrower's financial difficulties. Under TISCO Group's procedures on debt restructuring, there are various methods such as relaxing of payment conditions, debt-to-assets conversion, debt-to-financial-instruments conversion, and debt-to-equity conversion.

Debt restructuring can be conducted with every type of borrower, either defaulted or non-defaulted. The corporate lending function is responsible for the debt restructuring process, including the decision to select borrowers for restructuring. The delegated officers will evaluate the borrower's credit qualities and related financial and operating environments, and perform projections on repayment possibilities.

For debt restructuring cases related to, both directly and indirectly, Bank directors, persons related to TISCO Group directors or the management, the borrower's status, repayment ability and cash flow status must be evaluated by an independent financial institution or third party with no conflict of interest with the bank and the borrower. Under the regulations of the Bank of Thailand, all restructured loans are reclassified, provisioned, and recalculated for impairment loss.

# (3) Capital Adequacy

The Group has a policy to maintain capital that is adequate to safeguard against company risks in the long run, taking into account long-term solvency within economic uncertainties and the adequacy of regulatory capital-to-risk asset ratios as required by law. Currently, the Bank of Thailand sets the capital adequacy ratio for banks registered in Thailand at 9.125%, where Tier-I Capital must be maintained at a level equal to at least 6.625% of risk assets.

The year-end Capital Adequacy Ratio for 2014 to 2016 has been maintained above the regulatory requirements with details as follows:

(Unit: Percentage)

Capital Adequacy Ratio	December 31, 2014 <sup>/1</sup>	December 31, 2015 <sup>/1</sup>	December 31, 2016 <sup>/1</sup>	Regulatory Requirement
Tier-I Capital to Risk Assets	12.55	13.98	14.73	6.625
Total Capital to Risk Assets	16.79	18.01	19.59	9.125

<sup>&</sup>lt;sup>/1</sup> Applied IRB approach

It can be clearly seen that the capital base of the Group remains strong with the Capital Adequacy Ratio exceeding the requirements of the BoT and fairly sufficient to support the forthcoming regulations concerning debt reclassification and provisions.



#### (4) Liquidity Management Policy

The Risk Management Committee is responsible for monitoring and determining assets-to-liabilities direction and funding structure in detail. The Committee also establishes various liquidity limits to serve as early warning triggers such as liquid assets, contractual maturity mismatches, funding concentration and daily deposit/withdrawal levels. Furthermore, a liquidity contingency plan has been established for outlining clear procedures and responsibilities in detail for liquidity management in times of crisis.

Meanwhile, the Treasury function is responsible for daily liquidity management and preparation for securing sources and the use of funds as required. The Treasury function is also responsible for managing the Bank's liquidity position to comply with internal guidelines and the regulatory requirements of the BoT.

#### (5) Asset Classification, Provisions and Write-offs

The Group defines asset classifications according to the notification of the Bank of Thailand regarding worthless or irrecoverable assets and doubtful assets that may be worthless or irrecoverable as follows:

- (1) Assets classified as Loss are claims where there is no possibility of repayment due to death, disappearance, bankruptcy or dissolved business, or losses from debt restructuring according to the rules and regulations of the Bank of Thailand.
- (2) Assets classified as Doubtful-to-Loss are assets or claims whose entire value is expected to be irrevocable, such as debt claimed on the principal and interest overdue more than 12 months from the payment date.
- (3) Assets classified as Doubtful are assets or claims that are unlikely to be repaid in full, such as debtors with payments overdue more than 6 months from the contractual payment date.
- (4) Assets classified as Sub-Standard are defined as assets or claims with difficulties of repayment or that do not generate a reasonable income, such as debtor-owing interest and/or principal payments for a cumulative period of over three months from the contractual due date.
- (5) Assets classified as Special Mentioned are assets or claims whose value is deteriorating, such as debtor-owing interest and/or principal payments for a cumulative period of over one month from the contractual due date.
- (6) Assets classified as Pass are assets or claims which are not classified as Loss, Doubtful to Loss, Doubtful, Sub-Standard, or Special Mentioned.

The Group has a conservative provisioning policy. As of December 31, 2016, the Bank's reserves were 7,500.53 million baht, or 172.61% of those required by the BoT. Our asset classification policies are in compliance with those set by the Bank of Thailand and the Securities and Exchange Commission as presented in Part 1 Section 4: Operating Assets item: 4.2

Securities Business operated by TISCO Securities Co., Ltd is detailed as follows:

## (1) Sources of fund

The sources of funds are mainly from equity, operational cash flow and loans from financial institutions for working capital purposes.

# (2) Credit approval and authorization

TISCO Securities Co., Ltd. has a credit approval policy to screen qualified customers as well as to provide customers with a good understanding of securities trading. The credit line for a particular customer will be based on the customer's financial status and collateral. The Executive Board of Directors has granted credit approval authority to the Credit Committee. The Credit Committee approves high volume credit lines by itself and has granted lesser authority to management responsible for approving general credit lines complying with the Credit Committee's guidelines and policy.

# (3) Margin trading accounts

All clients of securities brokerages are cash accounts.

# (4) Investment Policy

For listed equity, TISCO Securities Co., Ltd. has a policy to invest in businesses with strong fundamentals by considering liquidity, risk and return on securities and the diversification of its portfolio. As for non-listed equity, the Company has no policy to enlarge this portfolio, but will exploit market opportunities for selling the existing securities at the



highest price. For debentures, TISCO Securities Co., Ltd. holds them only for liquidity reserve purposes. For unit trusts, the company holds them as a short-term and a long-term investment depending on their investment policy and fund performance. Moreover, the company has a policy to invest in derivative instruments to earn gains from trading and for risk management purpose upon investment climate in the stock market.

Investment policy complies with the guidelines and policies of the Risk Management Committee, which consists of key executives. This committee determines the investment policy, size of investment portfolio, maximum limits for daily securities trading, and the loss limit.

# (5) Capital Adequacy Ability

The Net Capital Rule (NCR) ratio of TISCO Securities Co., Ltd. as of December 31, 2016 is 85.73%, well above the 7.0% regulatory requirement of the SEC.



# 3. Risk Factors

#### **Overview of Risk Management**

TISCO Group places great importance on effective risk management and controls. By establishing an overall risk management framework, including policy objectives for all risk-related transactions, TISCO Group is able to increase awareness, accountability and efficiency in enterprise-wide risk management as well as maintain best practice standards and high-quality corporate governance. In addition, TISCO Group aims to maximize sustainable risk-adjusted return for shareholders over the long run

# **Risk Management Policy**

Overall risk management policy, as a standardized operation for TISCO Group's risk management, encompasses the following structures:

## 1. Consolidated and centralized risk management

Risk management infrastructure is centralized by consolidating risk exposure from all subsidiaries under the Company through careful risk assessment and the establishment of appropriate risk guidelines and procedures.

# 2. <u>Business line accountability, independent risk oversight</u>

Each business line is accountable for managing its own risks in the best interests of TISCO Group while complying with risk management policies, guidelines, and procedures. Independent risk oversight and check-and-balance system have been established to ensure that risks are adequately monitored and controlled.

# 3. <u>Comprehensive risk assessment</u>

Risk assessment is performed comprehensively in all key activities. Risk assessment methodologies may range from basic approaches such as expert judgments to more advanced approaches such as quantitative and statistical analysis, depending on the size and complexity of the risks involved. These assessments are in turn supplemented by fundamental risk analysis and stress testing of extreme risk events.

#### 4. Capital management based on standardized risk tools

Capital represents the ultimate interests of the shareholders. All risk exposures are quantified into a standardized risk measure called Risk Capital based on Value-at-Risk (VaR) concept which can relate risks to the amount of capital required to protect against them according to predefined risk limits. The process of risk assessment under Risk Capital is considered as part of Internal Capital Adequacy Assessment Process (ICAAP) of TISCO. Risk capital enables management and business line managers to understand the level of risks being taken in a meaningful manner. Risks from different levels are integrated to produce an overall risk picture of the Group, which is used for capital adequacy planning and strategic capital allocation both at the corporate and business unit level.

# 5. Risk Tolerance Level and Capital Allocation

The total risk capital shall not be in excess of available capital fund of the Group where qualitative risk tolerance level shall be applied for non-capital based assessment. Risk Capital shall determine the economic capital adequacy of TISCO, which the available capital is also allocated to the business and operating units such that the capital adequacies to undertaken risk are ensured both at the corporate- and business-unit-level.

# 6. Adequate return for risk and risk-adjusted performance management

To promote shareholder value creation, risk components are incorporated into business performance measurements with the objective of maximizing risk-adjusted returns for shareholders. Product pricing takes into account varying risks to ensure overall profitability. Business expansion is advocated in the areas where marginal risk-adjusted returns are in excess of the marginal risks.

## Portfolio management, diversification and hedging

Risk diversification is a key risk management principle in all business activities. Diversification is considered and adopted by management and business line managers both at the portfolio and transaction levels as an effective approach to reducing the aggregate level of risks in accordance with certain guidelines and limits.

# 8. Strong Risk Awareness Culture

Awareness and understanding of risks and risk management are important for the accountability of risk management. Business heads are expected to have a high degree of awareness and understanding of the risks in their accountable areas and how they contribute to the overall risk of the corporate as a whole.



# 9. Effective Risk Modeling and Validation

Risks shall be modeled as forward-looking measures that reflect potential likelihood and impact on the intrinsic value of TISCO assets, liabilities, or businesses. Mark-to-market practice shall be adopted in all portfolios as appropriate, where independent validation from risk management shall be adopted in the case of high complexity in valuation. Key risk models with sufficient information shall be validated through a systematic back-testing process or other prudent statistical tools.

# 10. Regulatory best practice

TISCO Group has adopted risk management policies and guidelines that comply with all regulations and best practice standards of the Bank of Thailand (BoT), the Securities and Exchange Commission (SEC) and other regulatory authorities.

#### 11. New Business or Product

All new businesses or products shall be approved by the portfolio risk authority and relevant specific-area risk authority according to the procedure outlined in the risk management guideline. New business or product will be evaluated in terms of its risk-reward characteristics, the contributions to the overall corporate risk profile, and the consistency with corporate capital capacity.

#### 12. Related Party Transaction

All business transactions among TISCO Group and related party shall be on a similar basis with same treatment of regular customers. Additionally, the related transaction shall be transparent and auditable. Meanwhile, the proportion of business transaction among TISCO Group shall be controlled under regulatory guideline.

# 13. Stress Testing

Stress Testing is a procedure to assess the impact on the company's financial status under extreme risk events. Stress Testing process is designed to be as a supplementary tool for the analysis of credit risk, market risk and funding risk. Risk Management Committee is responsible to oversee the framework for stress tests. The Committee will establish guidelines and key required assumptions to perform stress tests based on the appropriate framework. Meanwhile, Risk Management Function is responsible to facilitate all related business units in order to perform periodically stress tests, and report the stress testing results as well as the recommendations on any important aspects to the Risk Management Committee. Stress testing assessment and results shall be integrated to setting and evaluating the internal management strategy which may involve reviewing the need for limit changes or developing contingency plans.

# **Risk Management Framework**

In accordance with enterprise-wide risk management policies and objectives, risk management and internal control have been monitored and controlled by the Board of Directors of the Company with the delegation to the Executive Board of Directors of the Company. An effective management process has been established for assessing and managing all firm-wide risk exposures at both the portfolio and transactional levels to ensure the financial soundness and safety of TISCO Group. Senior management and relevant business advisory committees oversee the entire risk management framework and strategy for all business areas supported by planning and budgeting function. Risk Management Committee, supported by enterprise risk management, risk and business analytics, and operational risk management functions, are set up to oversee that enterprise-wide risk management of the group is undertaken according to the same standard. Specific-area risk authorities are then established to manage in-depth, transaction-level risks in each particular area, such as the Credit Committee, Problem Loan Committee, and Compliance & Operation Control Committee. These mechanisms are in turn supported by the Office of the Credit Committee and other supporting functions, governing compliance, and legal office. Business lines are fully accountable for managing their own risks within the policy guidelines established by the Risk Management Committee and specific-area risk authorities. All the business operations are under the risk limit approved by the Risk Management Committee including new business analysis in each business line. Additionally, risk limits triggered as well as new businesses shall be reported monthly to the Executive Board for acknowledgement. However, to enhance the overall risk management system, the risk management system shall be audited and reported to the Audit Committee which directly reports to the Board of Directors.

The roles and responsibilities of the relevant committees and risk management authorities are described as follows:

## Board of Directors

The Board of Directors of the Company shall ensure the institution of effective risk management system of the Bank and ensure that the Company has adopted and adhere to TISCO Group Risk Management Policy. The Board has assigned Executive Board the task of overseeing and monitoring risk management activities. This is achieved by setting risk limits and risk appetites, and ensuring the establishment of effective risk management systems and procedures in accordance with the standard practices of risk identification, assessment, monitoring and control, all of which are in line with the Audit Committee standards.



#### Board of Directors of Subsidiaries

Under consolidated supervision framework, the Board shall ensure that each subsidiary adopt and adhere to TISCO Group Risk Management Policy approved by the Board of Directors of the parent company. The Board will appoint other committees according to the needs and suitability to carry out specific tasks to ensure that the operations are in compliance with established Corporate Governance Policy and report risk management activities and financial performance to the parent company's Executive Board on a regular basis, in compliance with the Consolidated Supervision Principle of the Bank of Thailand.

#### Risk Management Committee

The Risk Management Committee of the company, comprising the senior managements from the TISCO Group, has been delegated from the Executive Board of Directors of the company in charge of the formulation and implementation of enterprise-wide risk strategies and action plans in connection with risk management policies and guidelines. The Risk Management Committee meeting is regularly held once a month. Enterprise risk management, risk and business analytics, and operational risk management functions support the Risk Management Committee in setting up and monitoring risk management policies and guidelines and performing enterprise-wide risk management activities through research, assessment, and reporting process. Moreover, Risk Management Committee of TISCO Bank has also been established in effective management and control of risks in various business units of the bank by adopting the risk management policy from the parent company. Under consolidated supervision principle of the Bank of Thailand, Risk Management Committee of TISCO Bank directly reports to the Risk Management Committee of the company.

#### Specific-Area Risk Authorities

Specific-area risk authorities are set up to address in-depth risk management and controls at the transaction level. Key specific-area risk authorities include the Credit Committee and Problem Loan Committees, which are in turn supported by the Office of the Credit Committee in overseeing credit approval and risk management. In addition, Executive board of Directors of the bank and Board of Directors of other credit-granting subsidiaries shall control and follow up all specific risk areas which are directly reported to the Board of Directors of the bank as well as the Board of Directors of the company on a regular basis.

#### **Risk Types**

Risk management of TISCO Group considers five risk factors which are 1) Credit Risk 2) Liquidity Risk 3) Market Risk 4) Operational Risk and 5) Strategic Risk. Details are shown in item 3.1-3.5

The overall risk of TISCO Group is at a manageable level, with amount of capital fund remaining strong for further business expansion which has already been assessed by the Bank of Thailand. Moreover, TISCO Group has guidelines for risk management according to each type of risks.

Additional details are shown in Part 3 Section 14: Management Discussion and Analysis

# 3.1 Credit Risk

Credit Risk is defined as the possibility of obligor's failure to meet the contract agreement with TISCO Group. If the failure occurs, it requires the Bank to maintain higher provisions for loan losses. As a result, it adversely impacts net income and capital of TISCO Group.

#### 3.1.1 Default Risk

Default risk occurs from higher credit quality. As of December 31, 2016, NPL ratio of TISCO Group decreased from 3.2% at the end of 2015 to 2.5% at the end of 2016 mainly resulting from a decrease in non-performing loan of retail and corporate portfolios. Moreover, in order to prevent rising credit risk, an increase in expected loss was also absorbed by the provision expense set up during the year, with prudently managed non-performing loans (NPLs) including advanced risk management tools and stringent practice of loan collection, debt restructuring and write-off process. Additionally, NPL ratio of retail loan decreased from 3.5% at the end of 2015 to 2.9% at the end of 2016, where NPL ratio of corporate loan decreased to 0.9% at the end of 2016, compared to 2.7% at the end of 2015, mainly resulting from reclassification of Sahaviriya Steel Industries Plc. (SSI) from non-performing loan to special mention loan. Total NPLs was 5,710.14 million baht which decreased by 25.9% or 1,990.69 million baht. NPLs of the Bank were 5,120.99 million baht and there was NPLs of 589.15 million baht from other subsidiaries.

TISCO Group has applied collective approach for loan loss provisioning to the car hire-purchase portfolio following the Basel III framework. The loan loss reserve was derived from the best estimate of expected credit losses from the portfolio over the next 12 months, based on historical loss data incorporating with adjustment for the recent market situation. In 2016, TISCO Group has



utilized portion of general reserve to compensate the potential losses in the future. Meanwhile, as of December 31, 2016, loan loss reserve of TISCO Group was 7,983.64 million baht. Total loan loss reserve of the Bank was 7,500.53 million baht which was higher than the minimum loan loss reserve required by the Bank of Thailand at 4,426.91 million baht accounted 169.4% of minimum loan loss reserve requirement, reflecting the prudent provisioning policy to mitigate potential risk.

#### 3.1.2 Concentration Risk

Concentration risk is the risk from borrower concentration. As of December 31, 2016, hire purchase and commercial loans represented 61.0% and 20.7% of the total credit portfolio, respectively. The hire purchase portfolio, of which concentration was very low, had 137,285.30 million baht outstanding. Top-10 borrower exposure of hire purchase portfolio stood at 1,436.56 million baht or 1.0% of the total hire purchase portfolio, or equal to 0.6% of the total credit portfolio.

For the commercial loan portfolio, it was diversified into four different sectors: manufacturing and commerce 10,496.69 million baht; real estate and construction, 11,696.34 million baht; public utilities and services, 23,908.50 million baht; and agricultural and mining, 408.41 million baht. Lending to the above industrial sectors represented 22.6%, 25.1%, 51.4%, and 0.9% of the total commercial loan portfolio, and 4.7%, 5.2%, 10.6%, and 0.2% of the total credit portfolio, respectively. As top-10 borrower exposure stood at 29,879.91 million baht or accounting for 13.3% of the total credit portfolio, there is slight concentration in public utilities and services as well as manufacturing and commercial sector which have been managed under risk management procedure. Moreover, commercial loan portfolios are almost fully collateralized. In loan approval process, appropriate proportion of collateral value and financing amount is maintained to ensure that risks were kept within a manageable level. Furthermore, collateral values will be regularly appraised and effective loan drawdown procedure has been implemented. Portfolio credit quality was closely monitored.

#### 3.1.3 Collateral Risk

Collateral risk occurs from borrower defaults and the value after selling collaterals in the debt collection process cannot cover the original debt amount. As of December 31, 2016, lending portfolio of TISCO Group came mostly from TISCO Bank whereby 79.3% of the portfolio was asset backed or with collateral. For the hire purchase portfolio, the underlying asset under the loan agreement itself is still owned by TISCO Group. In case the borrowers of hire purchase loans cannot meet the terms and conditions, TISCO Group can follow up and seize the underlying assets immediately. After repossession, the process of asset liquidation can be completed within one month.

A major risk factor in the hire purchase business depends on the market value of used cars. A substantial decrease in the market value of a used vehicle results in credit loss, which directly affects the net income and capital of TISCO Group. Market prices for used cars depend on such diverse factors as market demand, type, brand, and tax regulations.

According to the past records, the recovery rate for asset liquidation in the secondary market was somewhat high at 70%-90% of the remaining net financing amount, which helped in absorbing losses from defaulted loans. TISCO Group has attempted to minimize credit risk by regularly updating its information regarding trends in the used car market, requiring high-value collateral, sufficient average down payment, and favoring well-known brands in the secondary market.

For commercial and mortgage loans, most collateral extended as loan guarantees was in the form of real estate, of which the value could be deducted for the purposes of loan loss provisioning. Collateral values were appraised according to regulations of the Bank of Thailand. The proportion of collateral value used in deducting the provisioning requirements for NPLs was 73.0% of the NPLs of commercial loan and mortgage loan.

Generally, the risk of real estate value changes depends on economic conditions. A recession in the Thai economy might result in lower values, which would require TISCO Group to reserve higher loan loss provisions. Moreover, the legal process of collateral acquisition through related laws and enforcement is both costly and time consuming. However, all pending cases are closely monitored on a regular basis.

# 3.1.4 Property Risk from Foreclosed Assets

Property risk from foreclosed assets is the impairment of assets transferred from loans, hire purchase receivable on which debtors had defaulted on their repayment obligations under the loan contracts or restructured receivables. The value of repossessed assets is stated at the lower of cost and net realizable value. Outstanding assets in the process of liquidation held by TISCO Group as of December 31, 2016 were worth 7.37 million baht, or 0.003% of total assets. Allowances for impairment stood at 61.5% of total foreclosed assets.



# Credit Risk Management Framework

The Risk Management Committee is delegated to oversee credit risk management of the corporate portfolio. The committee is responsible for formulating credit risk strategies and establishing guidelines and limits, as well as advising other credit risk authorities and retaining accountability on related issues. It also monitors and reviews credit risks at the portfolio level and reports essential credit risk information to the Board.

Credit risk is mainly incurred from subsidiary companies, in which conducting loan as main business. Specific-Area credit risk authorities include the Credit Committee, and Problem Loan Committee, which are established to oversee credit risk management and control at in-depth transaction level of subsidiary companies. The Credit Committee is responsible for reviewing and granting credit approvals to any single client proposed by lending officers. The Credit Committee may delegate its authority to designated persons for authorizing lower-risk transactions. The Problem Loan Committee was set up to monitor and follow up overdue payment of problem loan accounts and foreclosed assets on a regular basis.

Sound credit risk assessments are key risk practices at TISCO Group such as credit analysis, credit rating, delinquency analysis, concentration level and risk capital. All loan origination must operate under a sound credit granting process in which an effective credit rating system is employed in key business area. In retail lending area, quantitative-oriented approaches to credit grading are implemented, considering its homogenous high-volume characteristics, with emphasis on the use of extensive data mining and analysis. In corporate lending area, qualitative-oriented credit grading approaches shall be employed, taking into account its highly varying risk profiles, with well-defined standard.

Concentration risks are also essential in credit portfolio risk management. Appropriate guidelines on concentration risks are set up considering appropriate business practice and company risk capital capacity.

TISCO Group uses credit risk management guidelines and limits that are comprehensively applied to all credit-related functions both at the portfolio and transactional levels, as well as monitoring and managing problem loan and foreclosed assets.

## 3.2 Liquidity Risk

Liquidity risk is the possibility that TISCO Group might not be able to meet its obligations to repay debts when they come due, whether as a result of a failure in cash management or an inability to raise funds to meet demand in time. Liquidity risk comes from internal and external factors. Internal factors are maturity mismatches in the assets and liabilities profile which affect the level of liquid assets, while market liquidity and depositor confidence represent external factors affecting liquidity risk.

As of December 31, 2016, the value of liquid assets is 45,969.18 million baht, which comprised of cash at 1,149.00 million baht compared to 1,101.29 million baht in December 31, 2015, net transactions with interbank and money market at 38,067.42 million baht compared to 31,162.64 million baht as of December 31, 2015 and net current investment at 6,752.76 million baht compared to 7,886.07 million baht as of December 31, 2015.

Currently, liquidity risk from the maturity mismatch is moderate, once adjustments for the historical behavior of creditors and debtors such as loan defaults or rollovers are taken into account. According to maturity mismatch profile within 1 year, the cumulative gap has shown the matured assets over the matured liabilities accounted for 59,465.36 million baht. In addition, emergency credit line, cash flow from operations as well as inter-bank borrowing shall be utilized as a cushion against funding risk that might occur.

As of December 31, 2016, the Bank reported deposit 155,067.52 million baht, the outstanding long-term debentures (both subordinated and unsubordinated) of 22,823.00 million baht and short-term debentures of 41,539.00 million baht, and bill of exchange amounted to 5,966.92 million baht.

# Liquidity Risk Management Framework

Funding risk management is overseen by the Risk Management Committee who delegates day-to-day management of liquidity position to the accountable business line, subject to independent oversight and compliance to the approved risk policies and regulatory requirements. Key funding risk policies involve the management of cash flow maturity profiles, concentrations, liquidity reserves, and emergency contingency plan. Funding risk strategies shall take into account the liquidity status in the market and how unexpected changes would affect the company's risks. A manageable level of maturity mismatches of cash flows from assets and liabilities shall then be consistently maintained and regularly monitored, together with the level of liquidity reserve. Funding sources shall be well-planned to optimize risk/return while controlling excess concentrations in certain funding sources is crucially required. Contingency procedures for liquidity management in the times of unexpected financial crisis must be established and made ready for timely activation.



#### 3.3 Market Risk

Market risk stems from adverse changes in securities prices and interest rates, which affect the volatilities of net income, capital, asset value, and liabilities of TISCO Group.

# 3.3.1 Equity Price Volatility

As of December 31, 2016, the equity portfolio stood at 1,623.12 million baht, of which 405.15 million baht was listed equity, 781.89 million baht was ETF in current market value and 436.07 million baht was non-listed equity in book value.

TISCO Group gained profit from security investment amounted to 6.76 million baht. On the contrary, loss from the difference between fair value of securities as of December 31, 2016 and unrealized loss of securities according to the accounting standard of security foreclosure were 136.82 million baht.

#### (1) Listed Equity Risk and ETF

TISCO Group exposed to price risk from market price volatilities of listed equity and ETF investment. Investment portfolio in available-for-sale book stood at 1,187.03 million baht in which profit and loss will be realized when sale, however, a change in its value would impact the equity through unrealized gains or losses. As of December 31, 2016, unrealized loss from available-for-sale investments equaled 136.82 million baht.

TISCO Group calculates VaR for risk assessment purposes and files reports to management in charge as well as to the Risk Management Committee on a daily basis. VaR is a maximum potential loss at a predefined confidence level and time horizon. Three month investment horizon VaR at a 99.0% confidence level excluded unrealized gain/loss, as of December 31, 2016, was 154.87 million baht, decreased from 219.72 million baht as of December 31, 2015 mainly resulted from decreasing of market volatility from domestic and international events during the year. For effective risk management and control, trigger limits were set up to monitor the overall market risk profile according to internal guidelines, such as concentration trigger limit, stop-loss trigger limit, etc.

# (2) Non-Listed Equity Risk

Non-listed equity portfolio's book value stood at 436.07 million baht, slightly decreased from 446.16 million baht from the end of 2015. Presently, our investment strategy is not to increase the size of the non-listed equity portfolio. TISCO Group is instead seeking opportunities to liquidate them, while at the same time closely monitoring portfolio quality on a regular basis.

# 3.3.2 Interest Rate Risk

Interest rate risk can be classified into two types; namely risk from interest-bearing assets and liabilities profile, and fixed-income risk.

# (1) Risk from Interest-Bearing Assets and Liabilities Profile

Interest rate risk occurs whenever there is a mismatch in the re-pricing period of assets and liabilities. A movement in the level of interest rates may lead to higher borrowing costs when compared to earnings, resulting in lower interest rate income, which in turn influences TISCO Group's income and capital.

The Risk Management Committee also acts as the Assets and Liabilities Management Committee (ALCO), which is responsible for managing and maintaining interest rate risk at an appropriate level. TISCO Group's interest-bearing assets and liabilities structure, as of December 31, 2016, is provided in the following table.

(Unit: Million baht)

Interest Bearing Assets and Liabilities	Changed within 1 month	Changed within 2-12 months	Changed within 1-2 years	Changed after 2 years	Total
Assets	76,227.53	68,735.80	53,640.81	65,559.65	264,163.79
Liabilities	(88,496.18)	(116,678.23)	(5,793.90)	(17,348.71)	(228,317.03)
Net Gap	(12,268.66)	(47,942.43)	47,846.91	48,210.94	35,846.76

Under the change of interest rate within 1 year, TISCO Group had liabilities over assets within 1 month cause the net gap to stand at 12,268.66 million baht and gap for liabilities over assets within 2-12 month stand at 47,942.43 million baht. Considering the interest rates outlook of stable to decline trend, the repricing gap structure was still under acceptable risk level.



# (2) Fixed-Income Risk

Fixed-income risk is the result of a decrease in the value of fixed-income instruments when interest rates increase. As yields in the market go up, the value of fixed-income instruments decreases to maintain yields at the same level.

TISCO Group's fixed-income portfolio as of December 31, 2016 stood at 5,536.86 million baht, decreased from 6,749.25 million baht at the end of 2015. Average duration of the bond portfolio was 0.22 year, decreasing from 0.38 year from the end of 2015. Meanwhile, average duration of the debenture portfolio was 1.68 years, decreasing from 2.36 years from the end of 2015. However, Fixed-income risk was under acceptable risk and also meets the purpose of maintaining liquidity reserves according to the BoT requirements.

#### Market Risk Management Framework

Risk Management Committee is responsible to oversee the portfolio risk management and control of market risks. The business lines are accountable to manage market risks in their portfolios within the guidelines and limits set by the Risk Management Committee. Specific-Purpose Risk Authorities have been established in high-risk areas to oversee all aspects of transaction-level risks, such as setting investment guidelines, authorizing investment transactions and trade counterparties etc.

Market exposures shall be grouped appropriately according to the nature and characteristics of risks involved. Suitable risk treatment framework shall be implemented to effectively manage each class of market exposures. Portfolio market risks of all assets and liabilities shall be assessed and quantified using the Value-at-Risk (VaR) concept employing methodologies and techniques appropriate to the nature of risks involved. Back-testing has been prudently performed to validate internal value-at-risk model. In addition, stress testing in place as a supplement to VaR is performed under various extreme scenarios. The risk assessment and corresponding risk treatment has taken into account the transaction intent as well as the market liquidity of the securities.

Interest rate risk from banking book is analyzed on the basis of mismatch between the timing of interest rate re-pricing of assets and liabilities and its potential impacts on future net interest income of TISCO Group under simulated scenarios.

Sophisticated market risk positions, such as derivatives securities, shall be handled with special attention. Derivative risks must be decomposed into basic risks and analyzed such that the inherent risk profile is clearly understood. In addition, derivative risk management policy has been set up in order to effectively control and manage risks from derivative transactions with appropriation to complexity of the derivative.

# 3.4 Operational Risk

Reference is made to the definition given by Basel Committee on Banking Supervision of the Bank for International Settlements and in accordance with the Policy Statement of the Bank of Thailand in regard to the Operational Risk Management. Operation Risk is defined as the vulnerability of earnings, capital, or business continuity due to inadequate or deficient or failed internal processes, people, technology or external factors including the legal risk and fraud risk. The impact can be classified into financial loss and non-financial loss as reputational damage and business opportunity losses. TISCO Group well realizes that the operational risk is one of the risks those may significantly impact to the business undertaking of TISCO Group. Thereby, TISCO Group puts more emphasis on the operational risk management and continuously develops the operational risk management programs and processes with an aim to minimize the possible operational risks.

#### Operational Risk Management Framework

The operational risk management policy is set by TISCO Financial Group Public Company Limited and coherent adoption across all subsidiary companies in TISCO Group. Operational Risk Management function performs duties in supporting and impelling all functions in proceeding operations in accordance with the framework stipulated in the operational risk management policy as well as providing assurance on the adequate control systems established for each business under risk-return perspectives. Compliance functions shall have duty in overseeing all functions to operate in compliance with the rules and regulations of the supervisory authorities. Internal Audit function shall independently conduct audit process and provide assurance on the internal control system and whole risk management processes under the supervision of the Audit Committee.

Pursuant to the operational risk management process of the TISCO Group, it starts from the establishment of operational risk management culture by building control awareness to all business units and educating them in regard to the stipulations according to the operational risk management framework for thorough understanding and perception. For practicing as risk owner, all functions shall have to participate and take accountabilities in managing operational risk of functions under their supervision. Operational Risk Management function shall have duty in managing overall operational risk in an enterprise wide addition to the duty in supporting, overseeing and monitoring all functions to proceed in accordance with the determined operational risk management framework. TISCO Group has planned to develop and determine Key Risk Indicator and Risk Limit comprehensively covering all risky aspects. In the process of operational risk assessment, Operational Risk Management function shall assess the



operational risk of each key business area with the participation of the business owner on a regular basis (Risk Profile). According to this process, the key operational risk would be identified together with the assessment on the control effectiveness. The remedial action plan would be subsequently determined in order to mitigate the revealed residual risks or prevent the incurrence of possible risks for properly mitigating risks to be within the acceptable risk level as deemed appropriate with the business undertaking of each business (Risk and Control Self-Assessment). The result of the risk assessment in corporate level would be reported to the Risk Management Committee and the Audit Committee for acknowledgement.

In regard to the incident management process, TISCO Group has arranged the supporting system to log and track the incidents. The purpose of the system arrangement is aimed to have the systematic and integrated remedial process with monitoring control for timely responses. Other than that, the incident and loss database would be gathered to make analysis for mitigating repeated risks for monitoring purpose in order to minimize the error rate or enhance the operational efficiency. The overall results of the incident incurrence within TISCO Group as well as the notable operational incidents would be reported to the relevant committees for acknowledgement and determination remedial actions as deemed appropriate.

In current environment, the trend of fraud incurrence including cyber-crime attack is dramatically increasing. TISCO Group has always alerted and proactively prepared to properly respond any threats including but not limited to the various patterns of possible fraud incurrence those may possibly impact to the business undertaking either in form of the financial or reputational losses or whatever impacts. Thereby, the fraud risk management process has been set up. Pursuant to this fraud risk management process, all possible fraud risk scheme shall be identified to assess the occurrence possibility and the impact level to the TISCO Group. The effectiveness of control systems those being implemented for risk mitigation shall be measured to evaluate the residual risks and determine the proper fraud response plan to mitigate risks to be in the acceptable level. Additionally, TISCO has also established the suspicious transaction monitoring process that cover all irregularities possibly incurred in each single business unit in order to have prudent investigation on the appropriateness of transactional execution. In regard to cyber-crime attack, the TISCO Group has studied the potential cyber-crime attack possibly impacted to the business undertaking or damage to the assets of the organization in order to well plan the prevention including the supporting plan when got impact from such event.

Whereas the TISCO Group undertakes financial businesses and provides financial services to customers, the continuity of business undertaking in order not to disrupt the services provision to the customers is the crucial matter that the TISCO Group highly emphasizes on. TISCO has well developed and proactively prepared readiness of every system and process relating to the critical businesses for ascertaining the continuous business operations (Business Continuity Plan) without any disruption. Within the Business Continuity Plan, it also covers the process for recovering the critical systems to resume their availabilities within the determined period and the other relevant contingency and backup plans. The actions according to the Business Continuity Plan is subjected to be tested on an regular basis in order to make all relevant business units perceive and understand their roles and responsibilities and actions required to be taken whenever disaster incurs. In addition, TISCO has realized the severity of several impacts those may affect to the safety of employees, customers, counterparties or other relevant parties, thereby, the Emergency Plan has been established as an integral part of the Business Continuity Plan to determine appropriate action plans for managing various emergency situations exposed from external events with the primary objective to secure the safety and minimize possible losses. In order to support and enhance the efficiency of the proceeding in accordance with the Business Continuity Plan, TISCO Group has determined communication plan and channels for communication between managements and employees including the communicating channels with the external parties in order to convey the situation updates and the corporate action plans to all relevant persons in the timely manner.

Besides, TISCO Group has expanded its businesses into various aspects in both extending the existing businesses as well as setting up new businesses; therefore, operational risk increased accordingly following the business expansion. Nevertheless, the inherent risks in all aspects of such new businesses were analyzed and well managed to assure that the possible risks were mitigated to be in acceptable risks with prudent control process establishment in compliance with TISCO New Business Guideline prior to launching.

# 3.5 Strategic Risk

Strategic Risk is a form of uncertainty stemming from the possibility that TISCO Group might make an adverse business decision, improper strategy implementation or misalignment between strategy, target, organization structure, competition and resources that affect TISCO Group's earnings and capital.

# 3.5.1 Risk from Economic Conditions and Business Competition

Although TISCO Group diversifies its businesses in areas of high potential, most of them are influenced by changes in economic conditions. For hire purchase businesses, growth and credit quality are directly affected by the state of the economy, levels of competition and growth in public consumption. Strong economic growth results in faster growth in asset size and revenues of TISCO Group, and vice-versa. Strong market share and competitive advantage, however, make TISCO Group less vulnerable to



negative economic factors. In addition, the acquisition of retail banking business from Standard Chartered Bank (Thai) Public Company Limited aimed to strengthen retail banking business and increase business opportunity to expand customer base from the increase in product offering as well as increasing benefit value from the transfer. The transfer is expected to be completed within 2017.

For the equity investment of TISCO Group portfolio, the economic outlook, capital market performance and investor sentiment is still crucial to TISCO Group's financial performance. In a bullish economy, equity prices tend to increase significantly, resulting in improving the Bank's profit and capital. Conversely, unexpected events, such as terrorist attacks and natural disasters may cause a substantial drop in equity values, adversely affecting TISCO Group's financial performance. While the brokerage and underwriting business also depends on the condition of the stock market, most income is derived from trading volumes, with the result that the impact of price levels may not be substantial. In effect, TISCO Group has adopted a variable cost structure in the brokerage business, which minimizes the impact of unfavorable market conditions.

The asset management business is dependent only to a minor degree on economic conditions as fee income is based on the net asset value of funds under management. Profit and loss from investments do not directly affect TISCO Group's financial results. However, higher competition on pricing structure is a major risk factor in this business.

#### 3.5.2 Risk from Capital Adequacy

As of December 31, 2016, as TISCO Bank's capital requirement based on Basel III Internal Rating Based Approach (IRB), the regulatory capital adequacy ratio (BIS ratio) stood at 19.59% remaining higher than the 9.125% required by the Bank of Thailand. While Tier-I and Tier-II adequacy ratio stood at 14.73% and 4.86%, respectively, in which Tier-I adequacy ratio also remained higher than the minimum requirement at 6.625%. Meanwhile, the net capital rule (NCR) of TISCO Securities Co., Ltd. remained strong at 85.73%, greatly higher than the minimum required ratio by the SEC of 7.0%.

As an internal risk measurement of capital adequacy (ICAAP), the risk-based capital requirement of TISCO Group stood at 10,268.02 million baht, accounting for 29.6% of the projected total capital base of 34,678.53 million baht. In addition, capital surplus for future risks and business expansion stood at 24,410.51 million baht.

# 3.5.3 Risk from Subsidiaries' Financial Performance

TISCO Financial Group Plc. was established with the purpose of investing in other companies only. Therefore, the performance of the company depends on the performance of invested companies. Subsidiaries' risks involve the risk of TISCO Bank's business operation which is a core business of the company and other subsidiaries' business operations. The company holds shares of all 8 subsidiaries including TISCO Bank. However, while most of the net income comes from dividends received from its subsidiaries, volatile performance of subsidiaries may affect the overall the company's performance. In effect, the dividend payment to shareholders may also be volatile.

Profit recognition of TISCO Group came from all subsidiaries including TISCO Bank. As of December 2016, net profit of TISCO Bank and other subsidiaries was 4,564.68 million baht, where 895.62 million baht was from subsidiaries excluding TISCO Bank. Although the subsidiaries experienced outstanding business performance and generated profits to the company, investment strategy is important in the future. Therefore, the board of directors meeting has defined the investment policy for TISCO Group where the company will invest in those businesses having ability to support the competitive efficiency of the group. Besides, the market and industry trends, competitive environment and long-term profit making capability together with prudent risk management shall be considered.

Net income from subsidiaries, excluding TISCO Bank, accounted for 17.8% of total net income, which significantly affects the overall TISCO Group's income. Additionally, the net income from brokerage and investment banking are from TISCO Securities while net income from asset management is from TISCO Asset Management.

While subsidiary businesses are influenced by market activity and overall economic conditions, the impact of risk from securities and asset management businesses will have a significant effect only on Bank profitability, without having a severe impact on capital as the major focus is on services rather than lending or investment.

Internal control and risk management of subsidiaries is centralized at the Company which applying a universal set of standards and guidelines for all. The company sends its representatives to serve as directors at subsidiaries for at least half of the total directors and to participate in establishing important business policies, in which the annual business plans of subsidiaries require approval by the company.



# Strategic Risk Management Framework

The executive board and senior management directly oversee strategic risks of TISCO Group, with the policy to employ effective sound practices in strategic management that enable it to respond effectively to changes in the business environment and unexpected external events. Vision and mission statements reflect the company's core direction and how our business is conducted, around which all strategies and policies are formulated. Sufficient processes have been set up to carry out effective corporate strategy formulation, business planning, resource management, performance management, and other essential decision support systems. Strategic audit process is then performed at the board level of the company by non-management directors as the ultimate line of protection.

In organization and business practice, the principles and practices of good corporate governance have been adopted to protect the rights and interests of all stakeholders. The corporate governance framework has included corporate governance policy and strong systems of internal controls, which are subject to regular independent assessment and review.

TISCO Group manages strategic risk by setting up 3-year strategic plans to provide a clear business direction together with operating budgets. The plans are reviewed on an annual rolling basis and used to compare actual performance on a monthly basis.



# 4. Operating Assets

# 4.1 Major Fixed Assets

# Land, premises, and equipment – Net

Land, premises, and equipment of TISCO Group as of December 31, 2015 - 2016 are as follows: These assets are free from any obligations.

(Unit: Million baht)

	Type of Property	Contingent	Va	lue
List	Right	Liability	2015	2016
Land				
Cost Office condominium and building improvements	owner	none	17.51	17.51
Cost	owner	none	1,030.17	1,093.60
Revaluation	owner	none	2,103.90	2,103.90
Furniture fixtures computer and equipment				
Cost	owner	none	1,075.10	1,071.64
Motor vehicles				
Cost	owner	none	169.51	186.18
Total	4,396.19	4,472.83		
<u>Less</u> Accumulated Depreciation	(1,762.85)	(1,820.31)		
Land, premises, and equipment – Net	<u>-</u>		2,633.34	2,652.52

# Long-term contract

# 1. Contract

The subsidiary companies have entered into several lease agreements in respect of the lease of office building and branch office. The terms of the agreements are generally 1 - 10 years. As at December 31, 2015 and 2016, future minimum lease payments required under these non-cancellable operating leases contracts were as follows:

(Unit: Million baht)

T	Makadha	As at Dec	ember 31,
Types	Maturity	2015	2016
	Within 1 year	126	164
Lease office building and branch office	Over 1-5 years	118	150
	Over 5 years	50	46
Total	294	360	

# 2. Rental contracts between the Company and its subsidiaries

Office suite rental agreements between the Company and its subsidiaries located at TISCO Tower are based on 1-3 year contracts at normal market prices. These contracts are illustrated as follows:

Type of Assets	Renter	Owner	Area (sq.m.)
TISCO Tower Office	TISCO Securities Co., Ltd	TISCO Financial Group Plc.	3,405.39
TISCO Tower Office	TISCO Information Technology Co., Ltd.	TISCO Financial Group Plc.	2,857.67
TISCO Tower Office	TISCO Bank Plc.	TISCO Financial Group Plc.	1,286.47
TISCO Tower Office	TISCO Learning Center Co., Ltd.	TISCO Financial Group Plc.	590.00
TISCO Tower Office	Deutsche TISCO Investment Advisory Co., Ltd.	TISCO Financial Group Plc.	375.00



#### 4.2 Loans

#### **Classification of assets**

Asset classification in TISCO group consists of loans and receivables, investments in securities and property foreclosed. Our asset classification policies are in compliance with those set by the BOT and the SEC. The details of asset classification as of December 31, 2016 are shown below:

(Unit: Million baht)

	Loans and	Investments	Property	Investment	Total	%
Classification	receivables	in securities	foreclosed	in receivable	iotai	70
Pass	235,147	=	-	-	235,147	91.6
Special mention	16,277	-	-	-	16,277	6.4
Substandard	2,569	-	-	-	2,569	1.0
Doubtful	1,397	-	-	-	1,397	0.5
Bad debts	1,155	54	14	12	1,235	0.5
Total	256,545	54	14	12	256,625	100.0

#### **Provision for Loan Loss Policy**

TISCO Group's provisioning policy for bad debt allowances or losses from debt restructuring are in accordance with the regulations of the BOT and the SEC.

The provisioning requirements for bad debt allowances under the BOT regulations can be summarized as follows:

- 1. Assets classified as Loss shall be written off.
- 2. Assets classified as Doubtful to Loss require a provision of 100%.
- 3. Assets classified as Doubtful require a minimum provision of 100%.
- 4. Assets classified as Sub-Standard require a minimum provision of 100%.
- 5. Assets classified as Special Mention require a minimum provision of 2%.
- 6. Assets classified as Pass require a minimum provision of 1%.

The Bank of Thailand has imposed criteria to set up provisioning whereby the regulations require assets classified as Substandard, Doubtful, and Doubtful to loss to set a minimum provision in accordance with a 100% of the different between asset's carrying amount and present value of estimated future cash flow or the present value of estimated future cash flow from collaterals. Meanwhile, the loan portfolio with similar credit risk profile can be set on a portfolio basis following collective approach.

TISCO Group has a policy in applied portfolio provision basis or collective approach with loan portfolio which as similar credit profiles with adequate historical loss data. TISCO Group will prudently set provision level based on estimation of historical loss.

# **Provision of Asset Impairment Policy**

TISCO Group will reserve provisioning in cases of asset impairment by considering impairment indicators based on generally accepted accounting principles (GAAP) and by estimating the receivable value of the assets.

# Policy of revenue recognition on interest income

TISCO Group has a more conservative policy for recognition of interest income than the requirements of the BOT. The Group stops accruing income for loans on which interest payments are overdue by more than 1 month for commercial loans, and 3 months for retail loans, whether or not there is collateral. Furthermore, the Group will reverse all recorded accrued interest on such loans.

Income recognition of such loans will be reinstated to accrual basis only when the total overdue amount is received.

TISCO Group recognizes interest income from restructured loans, in corporate lending business only, on a cash basis. Income recognition will be restated to accrual basis only when receiving approval from the Problem Loan Committee, and assurance of borrower status regarding the capacity to repay principal and interest normally.



#### 4.3 Investment in Securities

Details of investment in securities are shown in Notes to Financial Statements, 3.4 Investments.

#### **Securities Investment Policy**

Securities investment policy is described in Part 1 Section 2: Business Operations by Area, item 2.3

#### **Risk Management of Investment Portfolio**

TISCO Group diversifies its investments in order to avoid high concentrations in single securities. Appropriate investment opportunities are emphasized to ensure a proper risk-return trade-off. In addition, the Group has set up an integrated risk management system to aggregate all investment risks, where the issues of capital adequacy and the prospect of risk-return from each investment are incorporated to enable timely portfolio adjustment if required. Details of risk management are listed in Part 1 Section 3: Risk Factors.

#### **Allowance for Impairment of Securities**

TISCO Group sets allowances for impairment of securities according to accounting standards. Investments in securities held for trading purposes are determined at fair value. Gains or losses arising from changes in the value of securities are included in determining earnings. Investments in available-for-sale securities, both held for short-term and long-term investment, are determined at fair value. Changes in the value of the securities are shown as separate items in shareholders' equity until the securities are sold, after which they are included in determining earnings.

The fair value of marketable securities is based on the latest bid price of the last working day of the period as quoted on the SET. The fair value of government bonds, state enterprise securities and private debt instruments is determined by using the formula quoted by the BOT, which is based on the yield rate quoted by the Thai Bond Dealing Center or other financial institutions. The fair value of unit trusts is determined based on their net asset value.

In the event the Company and its subsidiaries reclassify their investments in securities, the investments are adjusted to reflect their fair value on the reclassification date. Differences between the carrying amount of the investments and their fair value on that date are included in determining earnings or recorded as a surplus (or deficit) from changes in the value of investments in shareholder equity, depending on the type of investment which is reclassified.

### 4.4 Policies on investment in subsidiaries and joint venture company

The details on investment in subsidiaries and joint venture company are presented in Notes to Financial Statements item 3.5 Investment in subsidiaries and joint venture

The subsidiaries and joint venture company has a policy to invest its funds in investment activities that generate sufficient returns in relation to risk, with the objective to maximize value creation for the Company and its shareholders. The Company's investments can be divided into 2 groups Strategic Investment and Financial Investment.

#### 1) Strategic Investment

Strategic Investments are investment in equity of subsidiaries or affiliated companies for the purpose of fulfilling TISCO Group corporate mission, business strategies, and action plans. The Company will invest in strategic investment to the extent that the Company gains managerial control, and thus able to direct the company according to the Group direction and governance.

Strategic Investments shall be made in company with good business prospects, which supplements well with the group businesses. The investments shall also be justified in terms of risk-return in the long run, considering group's overall sustainability and profitability, and shall be free of any conflict of interests.

Subsidiaries companies under strategic investment are required to strictly comply with group's governance policies, which comprehensively constitutes all key strategic & control areas including governance and operating structure, business strategy, management, operations, risk and control, human resource, finance and accounting, corporate affairs, and public and client communications. All decisions for strategic investment required case by case approval by the Executive Board of TISCO Financial Group Plc.

#### 2) Financial Investment

Financial Investments are investment in financial instruments for the purpose of earning financial returns as well as for liquidity management. The investment may be in various types of financial instruments, e.g. fixed income, equities, hybrids, mutual funds, etc.

Financial investments shall be made with good justification of risk and returns, and careful consideration of liquidity, capital adequacy, and risk tolerance.



Financial investments shall also be made only in instruments that the Company has sufficient knowledge of risk and returns, and shall be well supported by good risk management system.

# Table illustrates details of investment in subsidiaries and joint venture company

(Unit : Million baht)

Company Namo	Paid up	Cost Method
Company Name	As of December 31, 2016	As of December 31, 2016
TISCO Bank Plc.	9,216	17,641
TISCO Securities Co., Ltd.	1,000	1,075
TISCO Asset Management Co., Ltd.	100	110
Hi-Way Co., Ltd.	100	273
TISCO Information Technology Co., Ltd.	20	22
TISCO Leasing Co., Ltd.	100	137
Primus Leasing Co., Ltd. <sup>/1</sup>	3	33 <sup>/2</sup>
TISCO Learning Center Co., Ltd.	5	5
All-ways Co., Ltd.	100	100
TISCO Tokyo Leasing Co., Ltd./3	60	73
Investment in subsidiaries and joint venture		10.460
company - net		19,469

<sup>&</sup>lt;sup>/1</sup> Ceased business operation and proceeding liquidation process /<sup>2</sup> Deducted impairment in investment /<sup>3</sup> Joint venture Company



# 5. Legal Disputes

As of December 31, 2016, the Company and its subsidiary companies had 30 unresolved cases from its regular business operations, all of them are civil cases caused by banking business operation (TISCO Bank Plc.) and asset management business (TISCO Asset Management Co., Ltd.) involving an estimated total amount 312.12 million baht, which was less than 5% of its shareholders' equity, consisting of:

- (1) 29 cases that TISCO Bank being sued (estimated total amount of 311.20 million baht), there were 18 cases involving total amount of 21.66 million baht which were in the tribunal process and not yet reach judgment. Furthermore, there were 11 cases, with a total value of 289.54 million baht that already dismissed by the Court of First Instance and/or the Appeal Court, however, the plaintiffs still appealed to the Appeal Court or Supreme (Dika) Court.; and
- (2) 1 case that TISCO Asset Management Co., Ltd. being sued (estimated total amount of 0.92 million baht) and the tribunal process was not reach judgment.

Additional details on legal disputes are presented in Notes to Financial Statements; 3.37.2 Litigation. The management of the TISCO Group believes that neither the Company nor its subsidiary companies will suffer material loss as a result of the abovementioned lawsuits. In addition, there is no claim against the Company by the directors, managements or any related person of the Company or its subsidiary companies.



# 6. General Information

#### **6.1 General Information**

Company Name : TISCO Financial Group Public Company Limited

Symbol : TISCO

**Type of Business** : Holding Company

Address : 48/49 TISCO Tower, 21st Fl., North Sathorn Road, Silom, Bangrak, Bangkok 10500

Registration Number : 0107551000223

Total registered capital : Baht 8,007,032,950

(Eight thousand and seven million, thirty two thousand and nine hundred and fifty Baht)

Paid-up Capital : Baht 8,006,554,830 (Eight thousand and six Million, five hundred and fifty-four thousand and

eight hundred and thirty Baht)

comprising of 800,645,624 common shares and 9,859 preferred shares, both with par value of

10 baht per share

 Home Page
 : www.tisco.co.th

 Telephone
 : (66) 2633 6888

 Fax
 : (66) 2633 6880

Reference:

**Share Registrar** : Thailand Securities Depository Co., Ltd.

93 Rachadapisek Road, Dindaeng, Dindaeng, Bangkok 10400

Tel. (66) 2009 9000 Fax (66) 2009 9991 SET Contact Center: (66) 2009 9999 Email: SETContactCenter@set.or.th

Website: www.set.or.th/tsd

**Auditor** : Ms. Somjai Khunapasut CPA License No. 4499

EY Office Limited

33rd Fl., Lake Rajada Office Complex, 193/136-137 Rajadapisek Road, Bangkok 10110

Tel. (66) 2264 0777 Fax. (66) 2264 0789-90



# **6.2 Other Important Information**

# Details of the juristic person that TISCO Financial Group Plc. held directly more than 10% of their issued shares asof December 31, 2016:

Company/Head Office's	Type of	of Type of Registered	Daid	Issued and	Shareholding by the Company		
Address	Business	shares	Capital	Paid-up Capital	paid-up shares	Amount of shares held	Percentage of ownership (%)
TISCO Bank Public Company Limited <sup>/1</sup>	Commercial Bank	Common Preferred			921,567,588 104	921,451,953	100.0
1st Fl., TISCO Tower, 48/2 North Sathorn Road, Silom, Bangrak, Bangkok 10500 Tel. (66) 2633 6000 Fax. (66) 2633 6800		Total	9,215,676,920	9,215,676,920	921,567,692	921,451,953	
Hi-Way Company Limited	Hire Purchase	Common			994,500	994,496	100.0
2046/16 New Petchaburi Road, Bangkapi, Huankwang, Bangkok 10310 Tel. (66) 2319 1717	and Leasing	Preferred Total	100,000,000	100,000,000	5,500 1,000,000	5,500 999,996	
Fax. (66) 2308 7405 TISCO Securities Company	Securities	Common	1,000,000,000	1,000,000,000	100,000,000	99,999,998	100.0
Limited 4th Fl., TISCO Tower, 48/8 North Sathorn Road, Silom , Bangrak, Bangkok 10500 Tel. (66) 2633 6999 Fax. (66) 2633 6660	Securities	Common	1,000,000,000	1,000,000,000	100,000,000	866,666	100.0
TISCO Asset Management Company Limited 9 <sup>th</sup> Fl., TISCO Tower, 48/16-17 North Sathorn Road, Silom, Bangrak, Bangkok 10500 Tel. (66) 2633 6000 Ext. 4 Fax. (66) 2633 7300	Asset Management	Common	100,000,000	100,000,000	1,000,000	999,994	100.0
TISCO Information	Service	Common	20,000,000	20,000,000	200,000	199,994	100.00
<b>Technology Company Limited</b> 6 <sup>th</sup> FI., TISCO Tower, 48/12 North Sathorn Road, Silom, Bangrak, Bangkok 10500 Tel. (66) 2633 4299 Fax. (66) 2633 7600	Support						
TISCO Tokyo Leasing Company Limited 16 <sup>th</sup> Fl., TISCO Tower, 48/30 North Sathorn Road, Silom, Bangrak, Bangkok 10500 Tel. (66) 2638 0900 Fax. (66) 2638 0913	Hire Purchase and Leasing	Common	60,000,000	60,000,000	60,000	29,400	49.0
TISCO Leasing Company Limited 6th Fl., TISCO Tower, 48/12 North Sathorn Road, Silom, Bangrak, Bangkok 10500 Tel. (66) 2633 7799 Fax. (66) 2633 7980	Hire Purchase and Leasing	Common	100,000,000	100,000,000	1,000,000	999,965	100.0
TISCO Learning Center Company Limited 12 <sup>th</sup> Fl., Zone A, TISCO Tower, 48/20 North Sathorn Road, Silom, Bangrak, Bangkok 10500 Tel. (66) 2633 7154 Fax. (66) 2633 7155	Service Support	Common	5,000,000	5,000,000	50,000	49,997	100.0
All-Ways Company Limited 15 <sup>th</sup> Fl., Zone A, TISCO Tower, 48/26 North Sathorn Road, Silom, Bangrak, Bangkok 10500 Tel. (66) 2633 7129 Fax. (66) 2633 7150	Credit Card	Common	100,000,000	100,000,000	1,000,000	999,997	100.0
Primus Leasing Company Limited/2 22 <sup>nd</sup> Fl., Zone A, TISCO Tower, 48/50 North Sathorn Road, Silom, Bangrak, Bangkok 10500 Tel. (66) 2633 7766 Fax. (66) 2633 7600	Leasing	Common	-	-	30,000	29,998	100.0

 $<sup>^{/1}</sup>$  Core company of TISCO Group  $^{/2}$  Ceased business operation and proceeding liquidation process



In addition, TISCO Bank Plc., a core company of TISCO Group, held 10% of issued shares in other companies, all of them are non-listed companies. The investment in such companies is classified as general investment.

Details of Investments in which a subsidiary company operating banking business holds not less than 10 percent of the equity of the investees as of December 31, 2016:

Company/Head office's	Type of	Type of	Registered	Paid-up	Issued and	Shareholdi Comp	
Address	Business	shares	Capital	Capital	paid-up shares	Amount of shares held	Percentage of ownership (%)
Jiji Press (Thailand) Company Limited 8 <sup>th</sup> Fl., Boonmitr Bldg., 138 Silom Road, Suriyawongse, Bangrak,	Services	Common	5,000,000	2,000,000	5,000	500	10.0
Bangkok 10500 Tel. (66) 2236 6628-9 Fax. (66) 2236 6800-1 K Line (Thailand) Limited	Services	Common	30,000,000	30,000,000	30,000	3,000	10.0
8 <sup>th</sup> Fl., Wall Street Tower Building, 33/29-31 Surawongse Road, Bangrak, Bangkok 10500 Tel. (66) 2625 0000 Fax. (66) 2632 7350		Common	, ,	, ,			
Juki (Thailand) Company Limited 28 <sup>th</sup> Fl., Q House Lumpini Building, 2801/2 South Sathorn Road, Thungmahamek, Sathorn, Bangkok 10120 Tel. (66) 2016 0140 Fax. (66) 2285 6325	Trading import and export	Common	3,000,000	3,000,000	30,000	3,000	10.0
PDTL Trading Company Limited 16 <sup>th</sup> Fl., Maneeya Building, 518/5 Ploenchit Road, Lumpini, Pathumwan, Bangkok 10330 Tel. (66) 2680 5800 Fax. (66) 2254 8338	Trading import and export	Common	1,000,000	1,000,000	10,000	1,000	10.0
Watana Inter-Trade Company Limited 25 <sup>th</sup> Fl., Thaniya Plaza Building, 52 Silom Road, Suriyawongse, Bangkok 10500 Tel. (66) 2632 8060 Fax. (66) 2236 7367	Trading import and export	Common	30,000,000	30,000,000	300,000	30,000	10.0
U M I Property Company Limited 30 <sup>th</sup> Fl., Chamnan Phenjati Business Center, 65/233 Rama 9 Road, Huaykwang, Huaykwang, Bangkok 10320 Tel. (66) 2246 7634-6 Fax. (66) 2247 7607	Real estate	Common	150,000,000	150,000,000	1,500,000	150,000	10.0
Siam Art Ceramic Company Limited 116/77 Nonsee Road, Chingnonsee, Yannawa, Bangkok 10120 Tel. (66) 2295 2041-8 Fax. (66) 2295 2040	Industrial	Common	110,000,000	110,000,000	11,000,000	1,100,000	10.0

# Part 2 Management and Corporate Governance



#### Part 2

# **Management and Corporate Governance**

# 7. Securities and Shareholder Information

#### 7.1 Registered and Paid-up capital

## (1) Registered and paid-up capital as of March 1, 2017 comprising of :

Registered capital : Baht 8,007,032,950

(Eight thousand and seven million, thirty two thousand and nine hundred and fifty Baht)

Paid-up capital : Baht 8,006,554,830

(Eight thousand and six million, five hundred and fifty-four thousand and eight hundred and

thirty Baht) comprised of

800,645,624 common shares (Eight hundred million six hundred forty five thousand six

hundred and twenty-four shares) and

9,859 preferred shares (Ten thousand seven hundred and fifty nine shares)

at par value of 10.00 Baht per share.

#### (2) Other Securities

#### **Preferred Shares**

The preferential rights of the preferred shares were expired on June 30, 2009. Thus, since July 1, 2009, the rights and benefits of preferred shares were equal to those of common shares in all aspects.

#### The issuance of Warrants with Non-Voting Depository Receipts (NVDRs)

As of March 7, 2017 Thai NVDR Co., Ltd., a subsidiary wholly owned by the SET, issued Non-Voting Depository Receipts (NVDRs) which have the Company's shares as underlying securities totaling 146,921,952 shares, or 18.35% of paid-up capital, consisting of 146,914,652 common shares and 7,300 preferred shares. Although all financial benefits received by NVDR investors are similar to the benefits from the Company's shares, NVDR investors shall have no voting rights in shareholder meetings except in case of a delisting decision. Therefore, if a great number of the Company shares are sold to investors as NVDRs, the number of shares with voting rights will be lessened.

Moreover, the number of NVDRs is subject to change and is not under control by the Company. Investors can obtain records of the Company's NVDRs from the website of the Stock Exchange of Thailand (www.set.or.th).

#### 7.2 Shareholder

# (1) The Company's Major Shareholders

The top 10 major shareholders whose names appeared in the share registration book as of March 7, 2017, are as follows.

No.	Shareholder Name		Total Share	eholding	
NO.	Shareholder Name	Common Shares	Preferred Shares	Total	Percentage
1	THAI NVDR CO., LTD.	146,914,652	7,300	146,921,952	1120.19
2	CHASE NOMINEES LIMITED	89,409,196	-	89,409,196	681.69
3	CDIB & PARTNERS INVESTMENT HOLDING PTE. LTD.	80,070,320	-	80,070,320	610.49
4	SATHINEE CO., LTD.	39,482,767	-	39,482,767	301.03
5	SOCIAL SECURITY FUND	25,057,030	-	25,057,030	191.05
6	STATE STREET BANK EUROPE LIMITED	22,824,017	-	22,824,017	174.02
7	STATE STREET BANK AND TRUST COMPANY	13,708,798	-	13,708,798	104.52
8	Mr. Prasert Virasathienpornkul	13,673,000	-	13,673,000	104.25
9	BNP PARIBAS SECURITIES SERVICES LUXEMBOURG	13,365,690	-	13,365,690	101.91
10	KRUNGSRI DIVIDEND STOCK FUND	11,489,500	-	11,489,500	87.60
	Total shareholdings of top 10 major shareholders	455,994,970	7,300	456,002,270	56.95
	Other Minority Shareholders	344,649,655	2,559	344,652,214	43.05
	TOTAL	800,644,625	9,859	800,654,484	100.00

CDIB & Partners Investment Holding Pte. Ltd. is 100% owned by CDIB & Partners Investment Holding Corporation via CDIB & Partners Investment Holding (Cayman) Limited. CDIB & Partners Investment Holding Corporation incorporated in Taiwan and engages in investment activities.



#### (2) Subsidiary Company operated as core business of the Group

Details of TISCO Bank Public Company Limited which Subsidiary Company operated as Core Company of the Group

#### (2.1) Registered and paid-up capital as of December 31, 2016 comprising of:

Registered capital : Baht 9,215,676,920 (Nine billion two hundred fifteen million six hundred seventy six

thousand nine hundred and twenty Baht)

Paid-up capital : Baht 9,215,676,920 (Nine billion two hundred fifteen million six hundred seventy six

thousand nine hundred and twenty Baht) comprised of

921,567,588 common shares (Nine hundred twenty one million five hundred sixty

seven thousand five hundred and eighty eight common shares) and

104 preferred shares (One hundred and four preferred shares)

at par value of 10.00 Baht per share.

#### (2.2) Major Shareholders of the Company

The top 10 major shareholders of TISCO Bank Public Company Limited, whose names appeared in the share registration book as December 29, 2016, were as follow.

			Total Shareh	olding	
No.	Shareholder Name	Common Shares	Preferred Shares	Total	%
1	TISCO Financial Group Public Company Limited	921,451,953	-	921,451,953	99.99
2	Mr. Kittichai Kraikorkit	30,247	-	30,247	0.00
3	Ms. Pornsuk Pornprapa	8,100	-	8,100	0.00
4	M.s. Supavadee Piyamongkolvong	6,000	-	6,000	0.00
5	Ms. Rachit Kowattanakul	6,000	-	6,000	0.00
6	Mr. Suchart Tangkvivij	5,000	-	5,000	0.00
7	BANK JULIUS BAER & CO., LTD.	4,800	-	4,800	0.00
8	Mr. Pracha Leelaprachakul	3,624	-	3,624	0.00
9	Mr. Songrit Kongpipatchaisiri	3,000	-	3,000	0.00
10	Mr. Prapat Srinuwattiwong	3,000	-	3,000	0.00
	Total shareholdings of top 10 major shareholders	921,521,724	-	921,521,724	100.00
	Other Minority Shareholders	45,864	104	45,968	0.00
	TOTAL	921,567,588	104	921,567,692	100.00

Reference was made to the Holding Company Restructuring plan of TISCO group. TISCO Financial Group Public Company, as the parent company of TISCO Group, was approved by the Bank of Thailand to hold 100% of TISCO Bank's total paid-up shares.

# (3) The company enters into shareholders' agreement with effect to security offering and issuance or management power of the company.

- None -

# 7.3 Other Securities

#### 7.3.1 Debentures issuance

The Company

- None -

# **Subsidiary Company**

As of December 31, 2016, the outstanding debentures of TISCO Bank Public Company Limited are detailed as follow:

1. The subordinated debenture of TISCO Bank Public Company Limited No. 1/2012 Due 2022 with call option

Type of Offering

Face Value

Offering Price

Issue size

Outstanding

Tenor

Tenor

Type of Offering

1,000 baht

1,000,000 units

1,000,000 units

1,000,000 units

10 years

Issuing Date

March 9, 2012



Maturity Date : March 9, 2022

Security : None

Coupon Rate : 4.85% per annum started from issuance date

Payment Date : Every 9<sup>th</sup> of March, June, September and December of each year during the term of the

debenture. If the due date of interest payment is not a business day, it shall be

postponed to the next business day.

Call Option/1 : With an approval from the Bank of Thailand in writing, the issuer may call debentures

prior to the maturity date at face value according to the debenture terms and conditions. The issuer shall send a notice to debenture holders at least 30 days but not more than 60 days prior to the call option exercise date to inform debenture holders of

the call option under the following conditions:

(a) On the 5<sup>th</sup> anniversary from the issuing date or on any coupon dates after the 5<sup>th</sup> year of issuance.

- i If the issuer can provide funding equivalent or better than the amount of debenture.
- ii After the redemption, issuer maintains total capital to risk-weighted assets ratio not less than the minimum rate which is specified by the Bank of Thailand.
- (b) The issuer is able to demonstrate that interests paid by this debenture can no longer be deducted as expenditure of the issuer for tax benefits; or
- (c) Any cases or conditions to be specified by the Bank of Thailand in the future.

Issue Rating : BBB+ from TRIS Rating Company Limited on April 8, 2016

Debenture holder : Bank of Ayudhya Public Company Limited

Representative/2

Debenture Registrar : TMB Bank Public Company Limited

2. The subordinated debenture of TISCO Bank Public Company Limited No. 2/2012 Due 2022 with call option

Type of Offering : Public Offering
Face Value : 1,000 baht
Offering Price : 1,000 baht
Issue size : 1,243,000 units
Outstanding : 1,243,000 units
Tenor : 10 years

Issuing Date : December 19, 2012 Maturity Date : December 19, 2022

Security : None

Coupon Rate : 4.60% per annum started from issuance date

Payment Date : Every 19<sup>th</sup> of March, June, September and December of each year during the term of

the debenture. If the due date of interest payment is not a business day, it shall be

postponed to the next business day.

Call Option : With an approval from the Bank of Thailand in writing, the issuer may call debentures

prior to the maturity date at face value according to the debenture terms and conditions. The issuer shall send a notice to debenture holders at least 30 days but not more than 60 days prior to the call option exercise date to inform debenture holders of

the call option under the following conditions:

(a) On the 5<sup>th</sup> anniversary from the issuing date or on any coupon dates after the 5<sup>th</sup> year of issuance.

- i If the issuer can provide funding equivalent or better than the amount of debenture.
- ii After the redemption, issuer maintains total capital to risk-weighted assets ratio not less than the minimum rate which is specified by the Bank of Thailand.
- (b) The issuer is able to demonstrate that interests paid by this debenture can no longer be deducted as expenditure of the issuer for tax benefits; or
- (c) Any cases or conditions to be specified by the Bank of Thailand in the future.

Issue Rating : A- from TRIS Rating Company Limited on April 8, 2016

<sup>&</sup>lt;sup>1</sup>Terms and Conditions amendments were notified to the debenture holders on October 22, 2012

<sup>&</sup>lt;sup>2</sup>Bank of Ayudhya Public Company Limited was appointed to be Debenture holder Representative replacing TMB Bank Public Company Limited effective from January 1, 2016



Debenture holder : Bank of Ayudhya Public Company Limited

Representative/2

Debenture Registrar : TMB Bank Public Company Limited

3. Tier 2 Capital Instrument (Subordinated Debentures) of TISCO Bank Public Company Limited No. 1/2014 Series 1 Due 2024, with the issuer's right to early redeem (with loss absorption at the point of non-viability and regulatory authorities decide to provide financial aids to the issuer, and may be written off in proportion not exceed the lowering of par value of common share and preferred share after the lowering of such shares is made)

Type of Offering : Private Placement to not more than 10 investors within any 4 months period

Face Value : 1,000 baht

Offering Price : 1,000 baht

Issue size : 1,600,000 units

Outstanding : 1,600,000 units

Tenor : 10 years

Issuing Date : January 29, 2014 Maturity Date : January 29, 2024

Security : None

Coupon Rate : 6.00% per annum started from issuance date

Payment Date : On the 29th of January April July and October of each year during the term of the

debenture. If the due date of interest payment is not a business day, it shall be

postponed to the next business day.

Call Option : With an approval from the Bank of Thailand in writing, the issuer may call debentures

prior to the maturity date at face value according to the debenture terms and conditions. The issuer shall send a notice to debenture holders at least 30 days but not more than 60 days prior to the call option exercise date to inform debenture holders of

the call option under the following conditions:

(a) On the 5<sup>th</sup> anniversary from the issuing date or on any coupon dates after the 5<sup>th</sup> year of issuance.

i If the issuer can provide funding equivalent or better than the amount of debenture.

ii After the redemption, issuer maintains total capital to risk-weighted assets ratio not less than the minimum rate which is specified by the Bank of Thailand.

(b) The issuer is able to demonstrate that interests paid by this debenture can no longer be deducted as expenditure of the issuer for tax benefits; or

(c) Any cases or conditions to be specified by the Bank of Thailand in the future.

Issuer Rating : A from TRIS Rating Company Limited on April 8, 2016

Debenture holder

ntivo

Representative

Debenture Registrar : TMB Bank Public Company Limited

4. Tier 2 Capital Instrument (Subordinated Debentures) of TISCO Bank Public Company Limited No. 1/2014 Series 2 Due 2024, with the issuer's right to early redeem (with loss absorption at the point of non-viability and regulatory authorities decide to provide financial aids to the issuer, and may be written off in proportion not exceed the lowering of par value of common share and preferred share after the lowering of such shares is made)

Type of Offering : Private Placement to not more than 10 investors within any 4 months period

Face Value : 1,000 baht
Offering Price : 1,000 baht
Issue size : 800,000 units
Outstanding : 800,000 units
Tenor : 10 years

Issuing Date : February 19, 2014 Maturity Date : February 19, 2024

Security : None

Coupon Rate : 6.00% per annum started from issuance date

Payment Date : On the 19<sup>th</sup> of February May August and November of each year during the term of the

debenture. If the due date of interest payment is not a business day, it shall be

postponed to the next business day.



Call Option

- With an approval from the Bank of Thailand in writing, the issuer may call debentures prior to the maturity date at face value according to the debenture terms and conditions. The issuer shall send a notice to debenture holders at least 30 days but not more than 60 days prior to the call option exercise date to inform debenture holders of the call option under the following conditions:
- (a) On the 5<sup>th</sup> anniversary from the issuing date or on any coupon dates after the 5<sup>th</sup> year of issuance.
  - i If the issuer can provide funding equivalent or better than the amount of debenture.
  - ii After the redemption, issuer maintains total capital to risk-weighted assets ratio not less than the minimum rate which is specified by the Bank of Thailand.
- (b) The issuer is able to demonstrate that interests paid by this debenture can no longer be deducted as expenditure of the issuer for tax benefits; or
- (c) Any cases or conditions to be specified by the Bank of Thailand in the future.

Issuer Rating : A from TRIS Rating Company Limited on April 8, 2016

Debenture holder

: -

Representative

Debenture Registrar

TMB Bank Public Company Limited

5. Subordinated Instruments intended to qualify as Tier 2 Capital of TISCO Bank Public Company Limited No.1/2015 Due 2025 with the Issuer's right to early redeem, which may be required to be written off (fully or partially) when the regulatory authorities decide to grant financial assistance to the Issuer

Type of Offering : Private Placement to not more than 10 investors within any 4 months period

Face Value : 1,000 baht

Offering Price : 1,000 baht

Issue size : 1,000,000 units

Outstanding : 1,000,000 units

Tenor : 10 years

Issuing Date : June 5, 2015

Maturity Date : June 5, 2025

Security : None

Coupon Rate : 4.50% per annum started from issuance date

Payment Date : Every 5<sup>th</sup> of March, June, September and December of each year during the term of the

debenture. If the due date of interest payment is not a business day, it shall be

postponed to the next business day.

Call Option : With a written approval from the Bank of Thailand, the issuer may early redeem the

debentures before the maturity date without consent from the holder under the

following terms and conditions:

(a) After the 5<sup>th</sup> anniversary of the issuance of the debenture or on any coupon date after the 5<sup>th</sup> year of issuance; or

(b) Any amendment on the Tax Law resulted in the changes of the issuer's tax benefits: or

(c) Any amendment on Capital Regulation resulted in disqualification of debentures as Tier 2 Capital; or

(d) Any cases or conditions to be specified by the Bank of Thailand in the future.

Issuer Rating : A from TRIS Rating Company Limited on April 8, 2016

Debenture holder

: -

Representative

Debenture Registrar : TMB Bank Public Company Limited

6. Subordinated Instruments intended to qualify as Tier 2 Capital of TISCO Bank Public Company Limited No.2/2015 Due 2025 with the Issuer's right to early redeem, which may be required to be written off (fully or partially) when the regulatory authorities decide to grant financial assistance to the Issuer

Type of Offering : Private Placement to not more than 10 investors within any 4 months period

Face Value : 1,000 baht
Offering Price : 1,000 baht



 Issue size
 : 1,000,000 units

 Outstanding
 : 1,000,000 units

 Tenor
 : 10 years

Issuing Date : December 17, 2015 Maturity Date : December 17, 2025

Security : None

Coupon Rate : 4.25% per annum started from issuance date

Payment Date : Every 17<sup>th</sup> of March, June, September and December of each year during the term of

the debenture. If the due date of interest payment is not a business day, it shall be

postponed to the next business day.

Call Option : With a written approval from the Bank of Thailand, the issuer may early redeem the

debentures before the maturity date without consent from the holder under the

following terms and conditions:

(a) On the  $5^{\text{th}}$  anniversary of the issuance of the debenture or on any coupon date after

the 5<sup>th</sup> year of issuance; or

(b) Any amendment on the Tax Law resulted in the changes of the issuer's tax

benefits; or

(c) Any amendment on Capital Regulation resulted in disqualification of debentures as

Tier 2 Capital; or

(d) Any cases or conditions to be specified by the Bank of Thailand in the future.

Issuer Rating : A from TRIS Rating Company Limited on April 8, 2016

Debenture holder

Representative

Debenture Registrar : TMB Bank Public Company Limited

7. Subordinated Instruments intended to qualify as Tier 2 Capital of TISCO Bank Public Company Limited No.1/2016 Due 2026 with the Issuer's right to early redeem, which may be required to be written off (fully or partially) when the regulatory authorities decide to grant financial assistance to the Issuer

Type of Offering : Private Placement to not more than 10 investors within any 4 months period

Face Value : 1,000 baht
Offering Price : 1,000 baht
Issue size : 680,000 units
Outstanding : 680,000 units
Tenor : 10 years
Issuing Date : August 10, 2016
Maturity Date : August 10, 2026

Security : None

Coupon Rate : 3.875% per annum started from issuance date

Payment Date : Every 10<sup>th</sup> of February May August and November of each year during the term of the

debenture. If the due date of interest payment is not a business day, it shall be

postponed to the next business day.

Call Option : With a written approval from the Bank of Thailand, the issuer may early redeem the

debentures before the maturity date without consent from the holder under the

following terms and conditions:

(a) On the  $5^{\text{th}}$  anniversary of the issuance of the debenture or on any coupon date after

the 5<sup>th</sup> year of issuance; or

(b) Any amendment on the Tax Law resulted in the changes of the issuer's tax

benefits; or

(c) Any amendment on Capital Regulation resulted in disqualification of debentures as

Tier 2 Capital; or

(d) Any cases or conditions to be specified by the Bank of Thailand in the future.

Issuer Rating : A from TRIS Rating Company Limited on April 8, 2016



Debenture holder :

Representative

Debenture Registrar : TMB Bank Public Company Limited

8. The Debentures of TISCO Bank Public Company Limited No. 2/2015 Tranche 2 Due 2017

Type of Offering : Private Placement specific for institutional investors and net worth investors

Face Value : 1,000 baht

Offering Price : 1,000 baht

Issue size : 6,000,000 units

Outstanding : 6,000,000 units

Tenor : 1.5 years

Issuing Date : July 20, 2015

Maturity Date : January 20, 2017

Security : None

Coupon Rate : 1.875% per annum started from issuance date

Payment Date : Every 20<sup>th</sup> of January and July of each year during the term of the debenture. If the

due date of interest payment is not a business day, it shall be postponed to the next

business day.

Issue Rating : A from TRIS Rating Company Limited on May 24, 2016

Debenture holder :

Representative

Debenture Registrar : TMB Bank Public Company Limited

9. The Debentures of TISCO Bank Public Company Limited No. 2/2015 Tranche 3 Due 2017

Type of Offering : Private Placement specific for institutional investors and net worth investors

Face Value : 1,000 baht

Offering Price : 1,000 baht

Issue size : 1,900,000 units

Outstanding : 1,900,000 units

Tenor : 2 years

Issuing Date : July 20, 2015

Maturity Date : July 20, 2017 Security : None

Coupon Rate : 2.00% per annum started from issuance date

Payment Date : Every 20th of January and July of each year during the term of the debenture. If the

due date of interest payment is not a business day, it shall be postponed to the next

business day.

Issue Rating : A from TRIS Rating Company Limited on May 24, 2016

Debenture holder : -

Representative

Debenture Registrar : TMB Bank Public Company Limited

10. The Debentures of TISCO Bank Public Company Limited No. 3/2015 Tranche 1 Due 2017

Type of Offering : Private Placement specific for institutional investors and net worth investors

Face Value : 1,000 baht
Offering Price : 1,000 baht
Issue size : 5,000,000 units
Outstanding : 5,000,000 units
Tenor : 2 years

renor : 2 years

Issuing Date : August 28, 2015 Maturity Date : August 28, 2017

Security : None

Coupon Rate : 2.00% per annum started from issuance date

Payment Date : Every 28<sup>th</sup> of February and August of each year during the term of the debenture. If

the due date of interest payment is not a business day, it shall be postponed to the

next business day.



Issue Rating : A from TRIS Rating Company Limited on May 24, 2016

Debenture holder :

Representative

Debenture Registrar : TMB Bank Public Company Limited

11. The Debentures of TISCO Bank Public Company Limited No. 4/2015 Tranche 1 Due 2017

Type of Offering : Private Placement specific for institutional investors and net worth investors

Face Value : 1,000 baht

Offering Price : 1,000 baht

Issue size : 2,780,000 units

Outstanding : 2,780,000 units

Tenor : 1.5 years

Issuing Date : December 4, 2015 Maturity Date : June 4, 2017

Security : None

Coupon Rate : 1.95% per annum started from issuance date

Payment Date : Every 4<sup>th</sup> of June and December of each year during the term of the debenture. If the

due date of interest payment is not a business day, it shall be postponed to the next

business day.

Issue Rating : A from TRIS Rating Company Limited on May 24, 2016

Debenture holder :

Representative

Debenture Registrar : TMB Bank Public Company Limited

12. The Debentures of TISCO Bank Public Company Limited No. 1/2016 Tranche 1 Due 2018

Type of Offering : Private Placement specific for institutional investors and net worth investors

Face Value : 1,000 baht

Offering Price : 1,000 baht

Issue size : 4,000,000 units

Outstanding : 4,000,000 units

Tenor : 2 years

Issuing Date : February 5, 2016 Maturity Date : February 5, 2018

Security : None

Coupon Rate : 2.00% per annum started from issuance date

Payment Date : Every 5<sup>th</sup> of February and August of each year during the term of the debenture. If the

due date of interest payment is not a business day, it shall be postponed to the next

business day.

Issue Rating : A from TRIS Rating Company Limited on May 24, 2016

Debenture holder : -

Representative

Debenture Registrar : TMB Bank Public Company Limited

13. The Debentures of TISCO Bank Public Company Limited No. 2/2016 Tranche 1 Due 2018

Type of Offering : Private Placement specific for institutional investors and net worth investors

Face Value : 1,000 baht
Offering Price : 1,000 baht
Issue size : 1,500,000 units
Outstanding : 1,500,000 units

Tenor : 2 years

Issuing Date : February 16, 2016 Maturity Date : February 16, 2018

Security : None

Coupon Rate : 1.95% per annum started from issuance date

Payment Date : Every 16<sup>th</sup> of February and August of each year during the term of the debenture. If

the due date of interest payment is not a business day, it shall be postponed to the

next business day.



Issue Rating : A from TRIS Rating Company Limited on May 24, 2016

Debenture holder :

Representative

Debenture Registrar : TMB Bank Public Company Limited

14. The Debentures of TISCO Bank Public Company Limited No. 3/2016 Tranche 1 Due 2019

Type of Offering : Private Placement specific for institutional investors and net worth investors

Face Value : 1,000 baht

Offering Price : 1,000 baht

Issue size : 5,000,000 units

Outstanding : 5,000,000 units

Tenor : 3 years

Issuing Date : March 23, 2016 Maturity Date : March 23, 2019

Security : None

Coupon Rate : 1.95% per annum started from issuance date

Payment Date : Every 23<sup>rd</sup> of March and September of each year during the term of the debenture. If

the due date of interest payment is not a business day, it shall be postponed to the

next business day.

Issue Rating : A from TRIS Rating Company Limited on May 24, 2016

Debenture holder :

Representative

Debenture Registrar : TMB Bank Public Company Limited

15. The Debentures of TISCO Bank Public Company Limited No. 4/2016 Tranche 1 Due 2019

Type of Offering : Private Placement specific for institutional investors and net worth investors

Face Value : 1,000 baht

Offering Price : 1,000 baht

Issue size : 5,000,000 units

Outstanding : 5,000,000 units

Tenor : 3 years

Issuing Date : April 27, 2016

Maturity Date : April 27, 2019

Security : None

Coupon Rate : 1.85% per annum started from issuance date

Payment Date : Every 27<sup>th</sup> of April and October of each year during the term of the debenture. If the

due date of interest payment is not a business day, it shall be postponed to the next

business day.

Issue Rating : A from TRIS Rating Company Limited on May 24, 2016

Debenture holder : -

Representative

Debenture Registrar : TMB Bank Public Company Limited

16. The Debentures of TISCO Bank Public Company Limited No. 5/2016 Tranche 1 Due 2017

Type of Offering : Private Placement specific for institutional investors and net worth investors

Face Value : 1,000 baht
Offering Price : 1,000 baht
Issue size : 4,000,000 units
Outstanding : 4,000,000 units

Tenor : 1 year

Issuing Date : November 14, 2016 Maturity Date : November 14, 2017

Security : None

Coupon Rate : 1.75% per annum started from issuance date

Payment Date : Every 14<sup>th</sup> of May and November of each year during the term of the debenture. If the

due date of interest payment is not a business day, it shall be postponed to the next

business day.



Issue Rating : A from TRIS Rating Company Limited on May 24, 2016

Debenture holder

Representative

Debenture Registrar : TMB Bank Public Company Limited

17. The Debentures of TISCO Bank Public Company Limited No. 6/2016 Tranche 1 Due 2017

Type of Offering : Private Placement specific for institutional investors and net worth investors

Face Value : 1,000 baht
Offering Price : 1,000 baht
Issue size : 5,000,000 units
Outstanding : 5,000,000 units

Tenor : 1 year

Issuing Date : December 15, 2016
Maturity Date : December 15, 2017

Security : None

Coupon Rate : 1.80% per annum started from issuance date

Payment Date : Every 15<sup>th</sup> of June and December of each year during the term of the debenture. If the

due date of interest payment is not a business day, it shall be postponed to the next

business day.

Issue Rating : A from TRIS Rating Company Limited on May 24, 2016

Debenture holder :

Representative

Debenture Registrar : TMB Bank Public Company Limited

As of December 31, 2016 TISCO Bank has outstanding subordinated and unsubordinated debentures issued and offered (excluding short-term debenture) totaled 47,503 million baht

13. Short-term Debenture of TISCO Bank Public Company Limited No. 1/2016

Type of Offering : Private Placement specific for institutional investors

Face Value : 1,000 baht
Offering Price : 1,000 baht

Issue size : up to 70,000,000 units

Outstanding : 16,859,000 units

Tenor : As specified in the supplement of terms & conditions of each series. The tenor of short-

term debenture will be within 270 days from issuance date

Issuing Date : As specified in the supplement of terms & conditions of each series. The issuance date

will be during January 15,2016 to January 14, 2017

Maturity Date : As specified in the supplement of terms & conditions of each series. The tenor of short-

term debenture will be within 270 days from issuance date

Security : None

Coupon Rate : As specified in the supplement of terms & conditions of each series whereby interest

rate of each series will be varied.

Payment Date : Payment at maturity date

Issuer Rating : A from TRIS Rating Company Limited on April 8, 2016

Debenture holder : None

Representative

Debenture Registrar : TISCO Bank Public Company Limited

As of December 31, 2016 TISCO Bank has outstanding short-term debenture totaled 16,859 million baht



The outstanding debentures of TISCO Tokyo Leasing Company Limited are as follow:

1. Guaranteed debenture of TISCO Tokyo Leasing Company Limited No. 1/2013 Tranche 2 with maturity date in 2017

Type of Offering : Private Placement
Face Value : 1,000 baht
Offering Price : 1,000 baht
Issue size : 650,000 units
Outstanding : 650,000 units
Tenor : 4 years

Issuing Date : September 17, 2013 Maturity Date : September 17, 2017

Guarantor : Century Tokyo Leasing Corporation

Coupon Rate : 4.37% per annum started from issuance date

Payment Date : On the 17<sup>th</sup> of March and September of each year during the term of the debenture. If

the due date of interest payment is not a business day, it shall be postponed to the next

business day.

Call Option : None

Issue Rating : AA+ from TRIS Rating Company Limited on June 3, 2016

Debenture holder : Bank of Ayudhya Public Company Limited

Representative

Debenture Registrar : Bank of Ayudhya Public Company Limited

2. Guaranteed debenture of TISCO Tokyo Leasing Company Limited No. 1/2015 with maturity date in 2018

Type of Offering : Private Placement
Face Value : 1,000 baht
Offering Price : 1,000 baht
Issue size : 1,000,000 units
Outstanding : 1,000,000 units

Tenor : 3 years

Issuing Date : March 25, 2015 Maturity Date : March 25, 2018

Guarantor : Century Tokyo Leasing Corporation

Coupon Rate : 2.94% per annum started from issuance date

Payment Date : On the 25<sup>th</sup> of March and September of each year during the term of the debenture. If

the due date of interest payment is not a business day, it shall be postponed to the next

business day.

Call Option : None

Issue Rating : AA+ from TRIS Rating Company Limited on June 3, 2016

Debenture holder : CIMB Thai Bank Public Company Limited

Representative

Debenture Registrar : CIMB Thai Bank Public Company Limited

3. Guaranteed debenture of TISCO Tokyo Leasing Company Limited No. 1/2016 with maturity date in 2019

Type of Offering Private Placement Face Value 1,000 baht Offering Price 1,000 baht Issue size 1,000,000 units Outstanding 1,000,000 units Tenor 3 years Issuing Date : March 17, 2016 Maturity Date : March 17, 2019

Guarantor : Century Tokyo Leasing Corporation

Coupon Rate : 1.99% per annum started from issuance date



Payment Date : On the 17<sup>th</sup> of March and September of each year during the term of the debenture. If

the due date of interest payment is not a business day, it shall be postponed to the next

business day.

Call Option : None

Issue Rating : AA+ from TRIS Rating Company Limited on June 3, 2016

Debenture holder : Bangkok Bank Public Company Limited

Representative

Debenture Registrar : Bangkok Bank Public Company Limited

As of December 31, 2016 TISCO Tokyo Leasing Company Limited has outstanding subordinated and unsubordinated debentures issued and offered totaled 2,650 million baht.

#### 7.3.2 Bills of Exchange

#### The Company

The Company was granted approval by the Securities and Exchange Commission to offer short-term bills of exchange to the public as detailed below:

Type of Offering : Public Offering

Type of securities : Short-Term Bills of Exchange

Type 1: Non transferrable bill of exchange without interest payment, offering price

at face value deducted market interest rate

Type 2: Non transferrable bill of exchange with fixed interest rate, offering price at

face value and interest is paid upon maturity

Type 3: Transferrable bill of exchange (without recourse) without interest payment,

offering price at face value deducted market interest rate

Type 4: Transferrable bill of exchange (without recourse) with fixed interest rate,

offering price at face value and interest is paid upon maturity

Tenor : Up to 270 days from issuance date

Issue size : Up to 10,000 units

Face Value : Not less than 1,000,000 baht

Issuing Period : From April 1, 2016 to March 31, 2017

Offering price per unit : For Bill of Exchange Type I and III : offering price at face value deducted market

interest rate

For Bill of Exchange Type II and IV: offering price at face value and interest is paid

upon maturity

Interest Rate : For Bill of Exchange Type I and III : No interest rate

For Bill of Exchange Type II and IV: Fixed interest rate and paid upon maturity

Interest Payment Date . For Bill of Exchange Type I and III : No interest payment

For Bill of Exchange Type II and IV: paid upon maturity as specified on the bill of

exchange

Issuer Rating : A- from TRIS Rating Co., Ltd on April 8, 2016

As of December 31, 2016, TISCO had outstanding short-term bills totaling 5,966.12 million baht with coupon rate ranging from 1.62% – 2.50% and average of 52 days to maturity.

#### **Subsidiary Companies**

As of December 31, 2016, TISCO Bank had outstanding bill of exchange, all in forms of bill of exchange, totaling 36.12 million baht with 2.50% coupon rate, all in forms of callable bill of exchange.

As of December 31, 2016, Hi-Way Co., Ltd. had outstanding short-term bill of exchange, all in forms of callable bill of exchange, totaling 1,470.00 million baht with interest rate of 1.75%.

As of December 31, 2016, TISCO Leasing Co., Ltd. had outstanding short-term bill of exchange, all in forms of callable bill of exchange, totaling 333.10 million baht with interest rate of 1.75%.



#### 7.4 Dividend Policy

#### The Company

The Company's dividend payment shall be made in accordance with the Articles of Association which states that no dividend shall be paid out of any money other than profits. In the event that the Company has an accumulated loss or cannot retain regulatory capital requirements after dividend payment, no dividend shall be paid.

Dividends shall be paid equally according to the number of shares, unless otherwise specified in the Articles of Association regarding dividend for preferred shares. Payment of dividends shall be subject to shareholder approval.

The Company shall pay dividends at the rate approximately 50% or more of net profit of each year, after appropriation of statutory reserve, subject to the current Company financial performance, long-term capital adequacy, capital expenditure requirements, business strategies, and provided that such dividend will have no impact on the Company's subsidiary's status as a Qualifying Bank under the definition of the Bank of Thailand.

The Board of Directors may from time to time pay interim dividends when it is clear that the Company has sufficient profit.

#### **Subsidiary Companies**

Subsidiary and affiliate companies' dividend will be the major source of income of TISCO Financial Group Plc. ("the Company"). Each and every subsidiary and affiliate companies shall make dividend payments as advised by the Company. The considering was based on financial performance, long-term capital adequacy, capital expenditure requirements, and business strategies of each company. For TISCO Bank ("The Bank"), the Bank shall pay dividends at the appropriate rate to ensure that after the dividend payment, the Bank BIS ratio will be maintained above 12% to satisfy the Bank of Thailand's criteria for Qualified Bank.

The Board of Directors of each subsidiary and affiliate companies may from time to time pay interim dividends when it has sufficient profit.



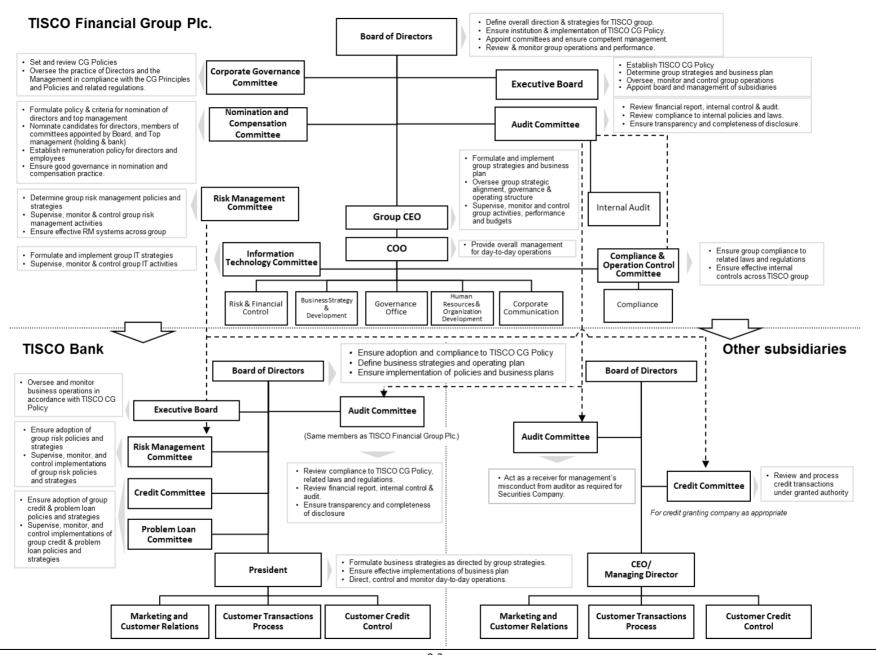
# 8. Management

# 8.1 Management Structure and Board of Directors

TISCO Financial Group Public Company Limited, the parent company of TISCO Group, oversees, monitors and controls business operations of all subsidiary companies to ensure that all companies in TISCO Group operate under the same standard to maximize shareholders' benefit. The corporate governance, risk management, business development, compliance and corporate support functions are centralized at the Company. Subsidiary companies function as strategic business unit, responsible for marketing & customer relationship, and transaction processing & credit control activities.

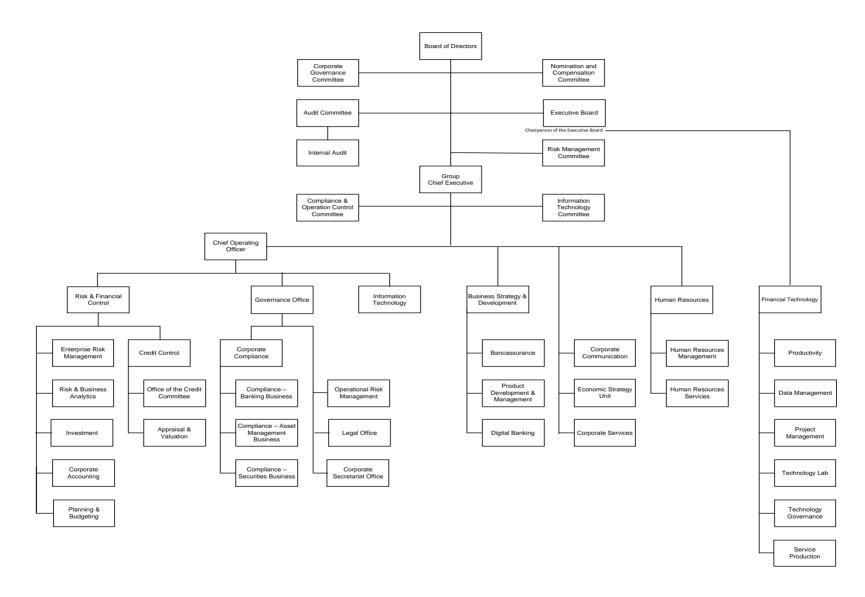
The Board of Directors is responsible for monitoring and controlling business operations of TISCO Group. Other Boards and committees will be appointed according to the needs and suitability to carry out specific missions and tasks. The governance structure of TISCO Group is exhibited as follows;







# Management Structure of TISCO Financial Group Public Company Limited as of February 1, 2017





The Board structure is comprised of Board of Directors and 4 boards/committees were appointed by the Board of Directors: (1) Executive Board (2) Audit Committee, (3) Nomination and Compensation Committee, and (4) Corporate Governance Committee. In addition, in 2010, the Company transferred certain Management Committee and management supervising important functions within TISCO Group from subsidiary companies to be employed under the Company. The Company seconded those management to the same subsidiary companies for the same responsibilities on full time basis. This is to ensure that they shall devote their time to effectively manage subsidiary companies under TISCO Group strategy and plan approved by the Board of Directors.

#### **Board of Directors Structure**

The Board of Directors consisted of Directors from diversified backgrounds and experience, with sufficient understanding of banking and finance, economics, law or any other fields deemed appropriate. The Board of Directors consisted of 12 directors, including 5 females and 7 males. The election of Board members followed the resolution of the shareholders meetings, as well as the laws and regulations and the Company's Articles of Association. The number of directors is appropriate for the Company's business operations, and the composition is in conformity with the notifications of the Bank of Thailand, the Capital Market Supervisory Board and the regulations of the Securities and Exchange Commission, as well as the diversity of age, gender, experience, and any other appropriate qualifications. As of March 1, 2017, the Board of Directors comprised the following directors:

- The seven Independent Directors<sup>1</sup>, 58.33% of the total number of directors, are Mr. Pliu Mangkornkanok, Assoc. Prof. Dr. Angkarat Priebjrivat, Prof. Dr. Pranee Tinakorn, Ms. Patareeya Benjapolchai, Ms. Panada Kanokwat, Prof. Dr. Teerana Bhongmakapat and Mr. Sathit Aungmanee
- The four Executive Directors<sup>2</sup>, 33.33% of the total number of directors, are Ms. Oranuch Apisaksirikul, Mr. Takashi Kurome and Mr. Chi-Hao Sun (Mr. Howard Sun)
- The one Non-executive Director, 8.33 % of the total number of directors, is Mr. Hon Kit Shing (Mr. Alexander H. Shing)

<sup>&</sup>lt;sup>1</sup> "Independent Director" has the meaning specified in the Bank of Thailand"s Notification No. SorNorSor. 13/2552 Re: Corporate governance of financial institutions, and the Capital Market Supervisory Board"s Notification No. TorJor. 28/2551, Re: Application and approval for offering newly issued shares, and/or their amendments (if any). Moreover, the number of shares held by an independent director and his/her related parties combined shall not exceed 0.5% of the total voting shares of the Bank, or the Bank"s parent company, subsidiaries, or associate companies, or major shareholders, or the persons having the authority to control the Bank. This shareholding restriction of not more than 0.5% is the Bank"s standard, which is a higher standard than that set by the Capital Market Supervisory Board, which prohibits an independent director from holding more than 1% of the total voting shares of the company of which he/she is a director.

<sup>&</sup>lt;sup>2</sup> "Executive Director" means any director who holds an executive position, or any director who is in charge of any actions deemed to be taken by executive, and shall include any authorized director except where it can be demonstrated that such authorized director signs on transactions which have been approved by the board of directors and jointly with other directors, following the Capital Market Supervisory Board"s Notification No. TorJor. 28/2551 Re: Application and approval for offering newly issued shares, and/or their amendments (if any).



#### 8.1.1 Board of Directors

The Board of Directors members were appointed by the resolutions of the shareholders' meeting of the year 2016. As of March 1, 2017, the Board of Directors comprised the following directors:

Name	Position
1. Mr. Pliu Mangkornkanok	Chairman and Independent Director
2. Mr. Hon Kit Shing (Mr. Alexander H. Shing)	Vice Chairman and
	Member of the Nomination and Compensation Committee
3. Ms. Oranuch Apisaksirikul	Director and Chairperson of the Executive Board
4. Assoc. Prof. Dr. Angkarat Priebjrivat	Independent Director and
	Chairperson of the Audit Committee
5. Prof. Dr. Pranee Tinakorn	Independent Director and
	Chairperson of the Nomination and Compensation Committee
6. Ms. Patareeya Benjapolchai	Independent Director, Member of the Audit Committee and
	Chairperson of the Corporate Governance Committee
7. Ms. Panada Kanokwat	Independent Director
	Member of the Corporate Governance Committee
8. Prof. Dr. Teerana Bhongmakapat	Independent Director
	Member of the Audit Committee
9. Mr. Sathit Aungmanee /1	Independent Director,
	Member of Corporate Governance Committee and
	Member of Nomination and Compensation Committee
10. Mr. Takashi Kurome <sup>/2</sup>	Director and Member of the Executive Board
11. Mr. Chi-Hao Sun (Mr. Howard Sun)	Director and
	Member of the Executive Board
12. Mr. Suthas Ruangmanamongkol	Director, Member of the Executive Board,
	Group Chief Executive and Chief Operating Officer

Remark: /1 Mr. Sathit Aungmanee qualified as an independent director from January 7, 2016

# **Authorized Signatory**

Ms. Oranuch Apisaksirikul, the Chairperson of the Executive Board singly sign with the seal of the Company affixed or two executive directors namely Mr. Chi-Hao Sun (Mr. Howard Sun) and Mr. Takashi Kurome jointly sign with the seal of the Company affixed.

# Authority and Responsibilities of Chairman of the Board:

- 1. Provide leadership to the board and be responsible for the board's effectiveness of overall functioning, including maintaining a relationship of trust with board members. The Chairman will ensure that the Board and its committees work in conformity to the highest standards of corporate governance.
- 2. With supporting from Group CEO and Company Secretary, set agenda which are primarily focused on strategy, performance, value creation and accountability, and ensure that issues relevant to those areas are considered by the Board. The Chairman is accountable to the Board that directors will perform their duty with accountability and due care, and in compliance with the related laws and regulations, and in the best interest of TISCO.
- 3. Communicate relevant Board decisions within TISCO where deems appropriate. The Chairman shall also ensure effective communication with shareholders, government agencies and other relevant stakeholders and that the views of these groups are understood by the Board.
- 4. Ensure that the Board members receive adequate, accurate, timely and relevant information, particularly about TISCO's performance; the Board's decisions are made on a sound and well-informed basis; and the expression and discussion of dissenting views are encouraged within the decision-making process.
- 5. Ensure good working relationship between the executive and non-executive directors and ensure adequate time for discussion of all agenda, particularly strategic issues.

<sup>&</sup>lt;sup>/2</sup> Mr. Takashi Kurome was appointed as director, which effective from July 5, 2016 in replacement of Mr. Yasuro Yoshikoshi who resigned on July 4, 2016



- Ensure that the Board understands the nature and extent of the significant risks TISCO is willing to take in the implementation of its strategy, and review on an ongoing basis the effectiveness of risk management and internal control systems.
- 7. Provide access, advice and support to the Group CEO in the development of strategy. The Chairman also maintains access to senior management for vital information related to TISCO business as is necessary and useful.
- 8. Promote effective relationships and communications between non-executive directors and senior management.
- 9. Ensure that the performance and effectiveness of the Board and Board Committees are formally evaluated on an annual basis.
- 10. Monitor and ensure that management has taken appropriate action and/or is properly following up on the recommendations and resolutions made by the Board and Board Committees.

#### Authority and Responsibilities of Vice Chairman of the Board:

- 1. Take the role as the acting Chairman of the Board during the period when the Chairman is absent and the normal functions of the Chairman cannot be carried out until the Chairman resumes his normal duties or a new Chairman has been elected and appointed by the Board.
- 2. Assist the Chairman of the Board with agenda related to TISCO Board of Directors, in particular any agenda pertaining to the "Executive Committees or Bodies" created by the Board except any independent committees or bodies, such as Nomination and Compensation Committee, Audit Committee and Corporate Governance Committee.
- 3. Act as the Chairperson of TISCO Executive Board and any Executive Committees and Bodies (see definition above) when:
  - a. the Chairperson is absent or unable to perform the duties for a period of time until such replacement Chairperson is appointed by TISCO Board of Directors, or
  - b. recommended by the Nomination & Compensation Committee and approved by TISCO Board of Directors.

# Authority and Responsibilities of the Board of Directors:

- 1. Approve TISCO Corporate Governance Policy and oversee TISCO Group Governance.
- 2. Approve TISCO Company Statement: Vision and Mission.
- 3. Approval of Group's business model, corporate strategies, business plan, and financial budgets.
- 4. Approval of M&A, investment, divestment and disposal transaction involving high risk or materially impact TISCO.
- 5. Select and appoint a Chairman and Vice Chairman of the Board from the candidates of the Board as proposed by the Nomination and Compensation Committee.
- 6. Select and appoint the Group Chief Executive (Group CEO) from the candidates proposed by the Nomination and Compensation Committee.
- 7. Defining overall direction and strategies of TISCO Group and ensuring coherent implementation of those strategies through the institution of a Corporate Governance Policy to produce long-term value for shareholders.
- 8. Together with the Group CEO and senior management, set example at the top that establishes a culture of legal compliance and integrity.
- Appoint Board Committees, namely, TISCO Audit Committee, TISCO Nomination and Compensation Committee, TISCO Corporate Governance Committee, and TISCO Executive Board as proposed by TISCO NCC, to carry out the tasks assigned by the Board.
- 10. Appoint a Corporate Secretary to take care of the Board's and directors' activities and administer critical corporate matters in full compliance with all relevant laws and related regulations. The Corporate Secretary's responsibilities

The following activities require approval of the Board of Directors:

- 1. Vision, Mission, Brand and Corporate Value
- 2. Group's business model, corporate strategies, business plan, and financial budgets
- 3. Corporate Budget & Major Expenditure includes Head Count and Resource



- 4. Merger & Acquisition, investment, divestment and disposal transaction involving high risk or materially impact TISCO
- 5. Appointment of Board Committees and delegation of authority
- 6. Nomination and appointment names of qualified candidates for Group Chief Executive
- 7. Performance Evaluation of Group Chief Executive

The following responsibilities of the Board of Directors require approval from shareholders meeting: requirement by laws such as increase or decrease the Company's capital, issuance of debentures, sales or transfers of whole or important parts of the Company business to other persons, purchase or acceptance or transfer of business belonging to other companies, amendments to Company's Memorandum and Articles of Association, related parties transaction, as well as sale and purchase of relevant assets according to regulations stipulated by the Company's regulators.

The Board of Directors may assign any other committees or an attorney to conduct the businesses on behalf of the Board of Directors. Such assignment of power shall not allow the committee member or the attorney to have authority to approve transactions that they or persons who may have a conflict of interest - as defined by the Securities and Exchange Commission - with stakeholders or may have any other conflict of interest with the Company or subsidiary companies.

Details of the Board of Directors of TISCO Bank Public Company Limited, the core company of TISCO Group, are shown in 8.1.6 and Attachment 1-2.

#### 8.1.2 Executive Board

The Executive Board members were appointed by the Board of Directors. As of March 1, 2017, the Executive Board comprised the following directors:

	Name	Position
1.	Ms. Oranuch Apisaksirikul	Chairperson of the Executive Board
2.	Mr. Chi-Hao Sun (Mr. Howard Sun)	Member of the Executive Board
3.	Mr. Takashi Kurome <sup>/1</sup>	Member of the Executive Board
4.	Mr. Suthas Ruangmanamongkol	Member of the Executive Board

Remark: <sup>/1</sup> Mr. Takashi Kurome was appointed as director, which effective from July 5, 2016 in replacement of Mr. Yasuro Yoshikoshi who resigned on July 4, 2016

#### Authority and responsibilities of Executive Board:

- 1. Determine and propose group business strategy, merger & acquisition transactions, new business ventures, and new products involving high risk to TISCO Board for approval.
- 2. Review and oversee the TISCO Group business plan and budget, monitors performance and institutes TISCO Group's Centralized Policies on all important operational and control areas.
- 3. Approve credit with substantial amounts and/or transactions that involve high risks under TISCO Group's business framework.
- 4. Supervise subsidiary companies of transactions that involved high risk.
- 5. Act on behalf of TISCO as the major shareholder in appointment of the Board of Directors of all subsidiary companies, except TISCO Bank, TISCO Securities and TISCO Asset Management.
- 6. Ensure that managements of the company and subsidiary company refer material issues of the Group to Executive Board
- 7. Appoint TISCO Risk Management Committee, as required by the Bank of Thailand, to determine overall risk management policies and strategies, and also identify, evaluate and manage the risks inherent in TISCO's strategies.
- 8. Appoint and supervise Credit Committee and Problem Loan Committee.
- 9. Ensure that all sub-committees appointed by Group CEO are established, composed and operated appropriately and professionally.



#### 8.1.3 Audit Committee

The Audit Committee members were appointed by the Board of Directors. As of March 1, 2017, the Audit Committee comprised the following independent directors:

Name	Position
1. Assoc. Prof. Dr. Angkarat Priebjrivat	Chairperson of the Audit Committee
2. Ms. Patareeya Benjapolchai	Member of the Audit Committee
3. Prof. Dr. Teerana Bhongmakapat	Member of the Audit Committee

Note: All members of the Audit Committee have sufficient knowledge and experience to review the trustworthiness of financial statements.

# Authority and responsibilities of Audit Committee:

- 1. Review TISCO group's financial report to ensure accuracy and adequacy.
- 2. Review and evaluate that TISCO group has suitable and efficient internal control system and internal audit.
- 3. Review TISCO group's operations to ensure compliance with related laws and regulations.
- 4. Consider, select and nominate the independent person to be the external auditor of TISCO group, recommend remuneration of such auditor, removal of such auditor, as well as meet with the external auditor at least once a year without participation of management.
- 5. Consider connected transaction or the transaction that may cause conflict of interest to ensure the appropriateness and best interest of TISCO group.
- 6. Ensure the accuracy and completeness of the disclosure of TISCO group, especially the connected transaction or the transaction that may cause conflict of interest.
- 7. Prepare and disclose the Audit Committee report signed by the Chairperson of the Audit Committee in an annual report.
- 8. Consider the independence of TISCO group's Internal Audit function. Appoint, transfer, or dismiss Head of Internal Audit or other functions responsible to Internal Audit.
- Report to the Board of Directors in order that remedial action is taken within the time that the Audit Committee deems appropriate in case the Audit Committee finds or suspects any misconduct which may affect the Company's financial position and performance significantly as follows;
  - · Transaction which causes conflict of interest;
  - Fraud or irregularity or material defect in the internal control system;
  - Infringement of applicable laws. If the Board of Directors or the management do not take remedial action within the time that the Audit Committee proposed, the Audit Committee shall disclose such infringement in annual report and report to the Bank of Thailand.
- 10. Conduct the businesses as assigned by the Board of Directors in agreement of the Audit Committee.
- 11. Approve Compliance policy and assess the efficiency of compliance risk management.

# 8.1.4 Nomination and Compensation Committee

The Nomination and Compensation Committee members were appointed by the Board of Directors. As of March 1, 2017, the Nomination and Compensation Committee comprised the following directors:

Name	Position
1. Prof. Dr. Pranee Tinakorn	Chairperson of the Nomination and Compensation Committee
2. Mr. Hon Kit Shing (Mr. Alexander H. Shing)	Member of the Nomination and Compensation Committee
3. Mr. Sathit Aungmanee	Member of the Nomination and Compensation Committee



#### Authority and Responsibilities of Nomination and Compensation Committee:

- 1. Formulate policy, criteria, and method for nominating candidates for directors and Top Management of the Company and its subsidiary companies in TISCO Group to the Board for consideration and submit the policy to regulatory parties upon request.
- Select and nominate names of qualified candidates to the Board of Directors of the Company and its subsidiary companies, which are directly supervised by financial and capital market regulators (TISCO Bank, TISCO Securities and TISCO Asset Management), for the following positions;
  - Directors
  - Members of committees whose functions, responsibilities and authorities are directly given by the Board of Directors
  - Top Management
  - Advisor(s) to the Board of Directors and/or committees whose functions, responsibilities and authorities are directly given by the Board of Directors
- 3. Ensure that size and composition of the Board of Directors of the companies in TISCO Group is appropriate for the organization and the business environment. The Board should comprise members who have diversified expertise and experience.
- 4. Review and establish clear and transparent remuneration and benefit policy and criteria for the directors, committee members, Advisor(s) and TISCO Group's employees as proposed by the management.
- 5. Ensure that the Board remuneration is commensurate with their duties and responsibilities. Board members who handle the extra assignments should be compensated accordingly.
- 6. Devise performance assessment criteria for board members and TISCO Group's employees for annual remuneration review, taking into account their responsibilities and risks as well as enhancement of long-term shareholder value.
- 7. Evaluate the Group CEO's performance with input from Chairman of the Board of Directors, Chairpersons of the Audit Committee and the Corporate Governance Committee, and propose result to the Board of Directors for approval.
- 8. Review and approve promotion, remuneration, and benefit of Group CEO.
- 9. Review and consider the Group CEO's proposal for appointment, performance evaluation, promotion, remuneration, and benefit of each member of Management Committee and one further level down.
- 10. Review and consider the management's proposals for the total amount of annual performance-oriented, short-term and long-term incentives as well as merit increase for TISCO Group's employee.
- 11. Ensure that the meeting(s) between the Board and members of Management Committee in absence of the Group CEO is arranged at least once a year prior to his/her annual performance assessment.
- 12. Ensure that succession plan for Group CEO and members of Management Committee of the companies in TISCO Group is properly developed to allow smooth and continuity of business operations, and that such plan is reviewed periodically.
- 13. Disclose the nomination policy and process in the Annual Report.
- 14. Disclose the remuneration policy, actual payment in various forms for directors as well as prepare and disclose the Committee's report that at least covers the objectives, activities and opinion of the Committee in the Annual Report.
- 15. Report activities to the Board of Directors on a regular basis.
- Conduct the activities as assigned by the Board of Directors in agreement of the Nomination and Compensation Committee.



#### 8.1.5 Corporate Governance Committee

The Corporate Governance Committee members were appointed by the Board of. As of March 1, 2017, the Corporate Governance Committee comprised the following directors:

	Name	Position
1.	Ms. Patareeya Benjapolchai	Chairperson of the Corporate Governance Committee
2.	Mr. Sathit Aungmanee	Member of the Corporate Governance Committee
3.	Ms. Panada Kanokwat	Member of the Corporate Governance Committee

#### Authority and Responsibilities of Corporate Governance Committee:

- 1. Formulate and review the structure, scope, and policy of TISCO Corporate Governance and Code of Conduct of the Board of Directors' consideration and approval.
- 2. Give advice to the Board of Directors on the structure, roles and responsibilities, practice and charter of the Board of Directors and Board committees.
- 3. Review the evaluation or assessment process of the Board of Directors, Board committees, and the Management in compliance with Corporate Governance Policy, Code of Conduct and related laws and regulations.
- 4. Review result of corporate governance assessment by outside agencies and make recommendation to the Board of Directors.
- 5. Review corporate governance practice of TISCO by benchmarking to that of best practices for further improvement.
- 6. Work as a consulting body for the Board of Directors and the Management on matters regarding corporate governance and code of conduct.
- 7. Monitor the implementation of TISCO Corporate Governance Policies and Guidelines, TISCO Code of Conducts, and report its findings to the Board.
- 8. Consider the self-authorized transaction on expenses and business leave as reported by the Chairman of the Executive Board and the Group CEO on a monthly basis.
- 9. Monitor the adequacy of the company's disclosure practices relevance to sustainability development and corporate governance.
- 10. Advice the matters related to sustainable development issues, including CSR.
- 11. Perform other duties as assigned by the Board of Directors.

# **Board of Directors' Meeting**

Board Meetings are regularly scheduled in advance so that each member of the Board can manage their time to attend the meetings. Furthermore, in case of special agenda, additional meetings may be scheduled as necessary. The Board of Directors also assigns the Corporate Secretary to send out notice of the meeting together with documents relating to the meeting agenda, stating clearly which matters are to be acknowledged, approved, or considered, to every director at least 7 days prior to the date set for the meeting, and notify related committees and managements 2-3 weeks prior each meetings. In case of the most confidential document the Corporate Secretary may hand over the documents with header label 'CONFIDENTIAL' during the meeting then collect them back after the meeting adjourned.

The Board of Directors' Meeting No. 6/2016 on October 28, 2016 approved the preliminary schedule of the Board of Directors' Meetings for the year 2017 as follow:

Board of Directors' Meeting	Date	
No. 1/2017	Friday February 17, 2017	
No. 2/2017	Friday April 21, 2017	
No. 3/2017	Friday June 22, 2017	
No. 4/2017	Friday August 18, 2017	
No. 5/2017	Monday October 16, 2017	
No. 6/2017	Friday December 8, 2017	



The Board of Directors promotes transparent consideration of each issue and allocates adequate time for the management to present issues, with adequate time set aside for directors to thoroughly discuss important matters. The Board encourages the management to attend the Board of Directors' Meeting to present additional information relevant to their responsibilities.

During meetings, The Chairman of the Board should ensure that a number of Directors present at the meeting is not less than three-fourth of total Board members to constitute a quorum. Before the meeting, the Chairman should inform that the director(s) (who is interested director in any agenda would not allow to vote and comment) may relate to interest in any agenda, would not allow to vote and comment. After the meeting, the Corporate Secretary is responsible for preparing minutes of the meeting in which all issues, contents, and opinions are properly recorded and kept for inspection.

The Company also encourages non-executive directors to hold meetings as necessary to discuss issues without executive attendance. In 2016, there was one meeting among non-management directors in Agenda 4 of the Board of Directors' Meeting No. 4/2016 on July 26, 2016 which management directors as well as other management and staff voluntarily left the meeting, with formal minutes taking.

# Details of Board of Directors meeting attendance of TISCO Financial Group Public Company Limited's directors in 2016 are as follows:

Name	Time of Attendance	Percentage
No. of total meetings (times)	7	100
1. Mr. Pliu Mangkornkanok	7	100
2. Mr. Hon Kit Shing (Mr. Alexander H. Shing)	5	71.4
3. Ms. Oranuch Apisaksirikul	7	100
4. Assoc. Prof. Dr. Angkarat Priebjrivat	7	100
5. Prof. Dr. Pranee Tinakorn	7	100
6. Ms. Patareeya Benjapolchai	7	100
7. Ms. Panada Kanokwat	7	100
8. Prof. Dr. Teerana Bhongmakapat	7	100
9. Mr. Sathit Aungmanee	7	100
10. Mr. Yasuro Yoshikoshi /1	3	100
	(out of 3 times)	
11. Mr. Takashi Kurome <sup>/2</sup>	4	100
	(out of 4 times)	
12. Mr. Chi-Hao Sun (Mr. Howard Sun)	7	100
13. Mr. Suthas Ruangmanamongkol	6	85.7

Remark:  $\,^{/1}$  Mr. Yasuro Yoshikoshi resigned from directorship on July 4, 2016

<sup>/2</sup> Mr. Takashi Kurome was appointed as director, which effective on July 5, 2016



# Details of meeting attendance of TISCO Financial Group Public Company Limited's directors in 2016 are as follows:

		Time of Attendance			
Name	Executive Board	Audit Committee	Nomination and Compensation Committee	Corporate Governance Committee	
No. of total meetings (times)	12	12	8	2	
1. Mr. Pliu Mangkornkanok	-	-	-	-	
Mr. Hon Kit Shing     (Mr. Alexander H. Shing)	-	-	5	-	
3. Ms. Oranuch Apisaksirikul	12	-	-	-	
4. Assoc. Prof. Dr. Angkarat Priebjrivat	-	12	-	-	
5. Prof. Dr. Pranee Tinakorn	-	-	8	-	
6. Ms. Patareeya Benjapolchai	-	11	-	2	
7. Ms. Panada Kanokwat	-	-	-	2	
8. Prof. Dr. Teerana Bhongmakapat	-	12	-	-	
9. Mr. Sathit Aungmanee	-	-	8	2	
10. Mr. Yasuro Yoshikoshi <sup>/1</sup>	6	-	3	-	
	(out of 6 times)		(out of 3 times)		
11. Mr. Takashi Kurome /2	6	-	-	-	
	(out of 6 times)				
12. Mr. Chi-Hao Sun (Mr. Howard Sun)	12	_	-	-	
13. Mr. Suthas Ruangmanamongkol	11	-	-	-	

Remark:  $^{-/1}$  Mr. Yasuro Yoshikoshi resigned from member of the Nomination and Compensation Committee on July 4, 2016

### 8.1.6 Details of Board/Committees of TISCO Bank Public Company Limited, the core company of TISCO Group

#### 8.1.6.1 TISCO Bank's Board of Directors

As of March 1, 2017, TISCO Bank's Board of Directors consisted of 9 directors as follows;

Name	Position
1. Mr. Pliu Mangkornkanok	Chairman and Independent Director
2. Ms. Oranuch Apisaksirikul	Director and Chairperson of the Executive Board
3. Assoc. Prof. Dr. Angkarat Priebjrivat	Independent Director and Chairperson of the Audit Committee
4. Ms. Patareeya Benjapolchai	Independent Director and Member of the Audit Committee
5. Prof. Dr. Teerana Bhongmakapat	Independent Director and Member of the Audit Committee
6. Mr. Sathit Aungmanee	Director
7. Mr. Chi-Hao Sun	Director and Member of the Executive Board
8. Mr. Takashi Kurome	Director and Member of the Executive Board
9. Mr. Suthas Ruangmanamongkol	Director and Member of the Executive Board

Remark: <sup>/1</sup> Mr. Takashi Kurome was appointed as director, which effective from July 5, 2016 in replacement of Mr. Yasuro Yoshikoshi who resigned on July 4, 2016

# **Authorized Signatory**

Ms. Oranuch Apisaksirikul, Chairperson of the Executive Board, singly sign with the seal of the company affixed or any two of the following executive directors sign jointly with the seal of the company affixed namely Mr. Chi-Hao Sun, Mr. Takashi Kurome or Mr. Suthas Ruangmanamongkol.

 $<sup>^{/2}</sup>$  Mr. Takashi Kurome was appointed as member of the Executive Board, which effective on July 5, 2016



#### Chairman of the Board

- 1. Provide leadership to the board and be responsible for the board's effectiveness of overall functioning, including maintaining a relationship of trust with board members. The Chairman will ensure that the Board and its committees work in conformity to the highest standards of corporate governance.
- 2. With supporting from Group CEO and Company Secretary, set agenda which are primarily focused on strategy, performance, value creation and accountability, and ensure that issues relevant to those areas are considered by the Board. The Chairman is accountable to the Board that directors will perform their duty with accountability and due care, and in compliance with the related laws and regulations, and in the best interest of TISCO.
- Communicate relevant Board decisions within TISCO where deems appropriate. The Chairman shall also ensure effective communication with shareholders, government agencies and other relevant stakeholders and that the views of these groups are understood by the Board.
- 4. Ensure that the Board members receive adequate, accurate, timely and relevant information, particularly about TISCO's performance; the Board's decisions are made on a sound and well-informed basis; and the expression and discussion of dissenting views are encouraged within the decision-making process.
- 5. Ensure good working relationship between the executive and non-executive directors and ensure adequate time for discussion of all agenda, particularly strategic issues.
- 6. Ensure that the Board understands the nature and extent of the significant risks TISCO is willing to take in the implementation of its strategy, and review on an ongoing basis the effectiveness of risk management and internal control systems.
- 7. Provide access, advice and support to the Group CEO in the development of strategy. The Chairman also maintains access to senior management for vital information related to TISCO business as is necessary and useful.
- 8. Promote effective relationships and communications between non-executive directors and senior management.
- 9. Ensure that the performance and effectiveness of the Board and Board Committees are formally evaluated on an annual basis.
- 10. Monitor and ensure that management has taken appropriate action and/or is properly following up on the recommendations and resolutions made by the Board and Board Committees.

#### Authority and Responsibilities of TISCO Bank's Board of Directors:

Under consolidated supervision framework, the Board shall ensure that the Bank adopt and adhere to TISCO Corporate Governance Policy approved by the Board of Directors of the parent company. TISCO Corporate Governance Policy constitutes all key policies and guidelines concerning the governance and operating structure of TISCO group, business strategy, management and operations, risk and controls, human resources, finance and accounting, corporate affairs, and public and client communications. The Board shall carry out the following responsibilities within the policies and directions set forth in TISCO Corporate Governance Policy efficiently and effectively in the best interests of the shareholders.

- 1. Approve business & operating plan of the Bank, as directed by TISCO group's corporate strategies and business plan.
- 2. Ensure the institution of internal business codes and ethics, codes of conduct for directors, management and employees.
- 3. Continuously review the Bank's operations to ensure that its directors, management, and employees conduct the Bank's businesses in compliance with TISCO Corporate Governance Policy as well as related laws and regulations.
- 4. Ensure competent management of the Bank including appointing senior management.
- 5. Ensure the institution of effective systems for internal control and audit.
- 6. Ensure that the Bank's management refers significant issues to the Bank's Board of Directors.
- 7. Ensure that the Bank's management has in place risk management policies, processes and controls of all risk types. The Board shall be responsible for approval of adoption and ongoing implementation of such risk management policies and guidelines.
- 8. Appoint other committees according to the needs and suitability to carry out specific tasks to ensure that the operations are in compliance with established Corporate Governance Policy.
- 9. Ensure that the Bank has policies, guidelines and controls procedures for granting credit and investment transactions with related parties.



- 10. Ensure that there is a process for prompt submission of management letters from the external auditor and management to the Bank's Board of Directors.
- 11. Ensure that there exists appropriate check and balance in the management and/or major shareholders of the Bank, in particular, the proportion or the number of independent directors on the Board.
- 12. Ensure that the Board and the parent company receive sufficient information to effectively discharge its authorities, duties, and responsibilities.
- 13. Report business activities and financial performance to the shareholders.
- 14. Report business activities and financial performance to the parent company's Executive Board on a regular basis, in compliance with the Consolidated Supervision Principle of the Bank of Thailand.

The following responsibilities of the Board of Directors require approval from shareholders meeting: requirement by laws such as increase or decrease the Bank's capital, issuance of debentures, sales or transfers of whole or important parts of the Bank business to other persons, purchase or acceptance or transfer of business belonging to other companies, amendments to Bank's Memorandum and Articles of Association, related parties transaction, as well as sale and purchase of relevant assets according to regulations stipulated by the Bank's regulators.

The Board of Directors may assign any other committees or an attorney to conduct the businesses on behalf of the Board of Directors. Such assignment of power shall not allow the committee member or the attorney to have authority to approve transactions that they or persons who may have a conflict of interest - as defined by the Securities and Exchange Commission - with stakeholders or may have any other conflict of interest with the Bank or subsidiary company.

# 8.1.6.2 TISCO Bank's Executive Board

The Bank's Executive Board members were appointed by the Bank's Board of Directors with the approval from the parent company, TISCO Financial Group Public Company Limited. As of March 1, 2017, the Executive Board comprised the following directors:

Name	Position
1. Ms. Oranuch Apisaksirikul	Chairperson of the Executive Board
2. Mr. Chi-Hao Sun (Mr. Howard Sun)	Member of the Executive Board
3. Mr. Takashi Kurome <sup>/1</sup>	Member of the Executive Board
4. Mr. Suthas Ruangmanamongkol	Member of the Executive Board

Remark: <sup>/1</sup> Mr. Takashi Kurome was appointed as director, which effective from July 5, 2016 in replacement of Mr. Yasuro Yoshikoshi who resigned on July 4, 2016

# Authority and Responsibilities of TISCO Bank's Executive Board:

Under consolidated supervision framework, the Executive Board shall ensure that the Bank adopt and adhere to TISCO Corporate Governance Policy approved by the Board of Directors of the parent company. TISCO Corporate Governance Policy constitutes all key policies and guidelines concerning the governance and operating structure of TISCO group, business strategy, management and operations, risk and controls, human resources, finance and accounting, corporate affairs, and public and client communications. The Board shall carry out the following responsibilities within the policies and directions set forth in TISCO Corporate Governance Policy efficiently and effectively in the best interests of the shareholders.

- 1. Determine and propose business strategy, merger & acquisition transactions, new business ventures, and new products involving high risk to Board for approval.
- 2. Review and oversee the business plan and budget and monitors performance.
- 3. Approve credit with substantial amounts and/or transactions that involve high risks under TISCO Group's business framework.
- 4. Approve transactions involving high risk.
- 5. Appoint TISCO Risk Management Committee, as required by the Bank of Thailand, to determine overall risk management policies and strategies, and also identify, evaluate and manage the risks inherent in TISCO's strategies.



# 8.1.6.3 Audit Committee

The Bank's Audit Committee members were appointed the Bank's Board of Directors with the approval from the parent company, TISCO Financial Group Public Company Limited. As of March 1, 2017, the Audit Committee comprised the following independent directors:

	Name	Position
1.	Assoc. Prof. Dr. Angkarat Priebjrivat	Chairperson of the Audit Committee
2.	Ms. Patareeya Benjapolchai	Member of the Audit Committee
3.	Prof. Dr. Teerana Bhongmakapat	Member of the Audit Committee

Remark: - All members of the Audit Committee have sufficient knowledge and experience to review the trustworthiness of financial statements.

- The Audit Committee is same members of the parent company, TISCO Financial Group Public Company Limited

### Authority and responsibilities of Audit Committee:

Under consolidated supervision framework, TISCO Corporate Governance Policy constitutes all key policies and guidelines concerning the governance and operating structure of TISCO group, business strategy, management and operations, risk and controls, human resources, finance and accounting, and corporate affairs, and public and customer communications. The Audit Committee shall carry out the following responsibilities within the policies and directions set forth in TISCO Corporate Governance Policy efficiently and effectively in the best interests of the shareholders. The Audit Committee has authority and responsibilities as detailed below;

- 1. Review the Bank's financial report to ensure accuracy and adequacy.
- 2. Review and evaluate that the Bank has suitable and efficient internal control system and internal audit.
- 3. Nominate and/or remove the independent person to be the external auditor of the Bank and recommend remuneration of such auditor as determined by the Audit Committee of the parent company as well as meet with the external auditor at least once a year without participation of management.
- 4. Ensure the accuracy and completeness of the disclosure of the Bank, especially the connected transaction or the transaction that may cause conflict of interest.
- 5. Prepare and disclose the Audit Committee report signed by the Chairperson of the Audit Committee in an annual report.
- 6. Report to the Board of Directors of the Bank and Audit Committee of the parent company in order that remedial action is taken within the time that the Audit Committee deems appropriate in case the Audit Committee finds or suspects any misconduct which may affect the Bank's financial position and performance significantly as follows;
  - Transaction which causes conflict of interest;
  - Fraud or irregularity or material defect in the internal control system;
  - Infringement of applicable laws and regulations of related regulatory agencies. If the Board of Directors or the management do not take remedial action within the time that the Audit Committee proposed, the Audit Committee shall disclose such infringement in annual report and report to the Bank of Thailand
- 7. Conduct the businesses as assigned by the Board in agreement of the Audit Committee.
- 8. Report audit activities to the Board of Directors on a regular basis.
- 9. Report audit activities to the Audit Committee of the Parent Company on a regular basis in compliance with Consolidated Supervision Principle of the Bank of Thailand.



# Details of meeting attendance of TISCO Bank Public Company Limited's directors in 2016 are as follows:

	Time of Attendance			
Name	Board of Directors	Executive Board	Audit Committee	
No. of total meetings (times)	7	12	12	
1. Mr. Pliu Mangkornkanok	7	-	-	
2. Ms. Oranuch Apisaksirikul	7	12	-	
3. Assoc. Prof. Dr. Angkarat Priebjrivat	7	-	12	
4. Ms. Patareeya Benjapolchai	7	-	11	
5. Prof. Dr. Teerana Bhongmakapat	7	-	12	
6. Mr. Sathit Aungmanee	7	-	-	
7. Mr. Chi-Hao Sun (Mr. Howard Sun)	7	12	-	
8. Mr. Yasuro Yoshikoshi <sup>/1</sup>	3	6		
	(out of 3 times)	(out of 6 times)	-	
9. Mr. Takashi Kurome /2	4	6		
	(out of 4 times)	(out of 6 times)	_	
10. Mr. Suthas Ruangmanamongkol	6	11	-	

Remark:  $\,^{/1}$  Mr. Yasuro Yoshikoshi resigned from directorship on July 4, 2016

# 8.2 Management

The Company transferred certain senior management and management supervising major functions from subsidiary companies to be employed under the Company. Simultaneously, the Company seconded those managements to the same subsidiary companies for the same responsibilities on full time basis. This is to ensure that they shall devote their time to effectively manage subsidiary companies under TISCO Group strategy and plan approved by the Board of Directors.

As of March 1, 2017, Management Committee of the TISCO Group as defined by the Securities and Exchange Commission comprised the following members:

Name	Position in the Company	Position assigned in subsidiary company
1. Mr. Suthas Ruangmanamongkol	Group Chief Executive and Chief Operating Officer	-
2. Mr. Sakchai Peechapat	President	President, TISCO Bank Public Company Limited
3. Mr. Pitada Vatcharasiritham	Senior Executive Vice President	Senior Executive Vice President - Chief Corporate Banking Business, TISCO Bank Public Company Limited
4. Mr. Chalit Silpsrikul	Senior Executive Vice President	Senior Executive Vice President - Chief Retail Banking Business, TISCO Bank Public Company Limited
5. Mr. Metha Pingsuthiwong	Senior Executive Vice President	First Executive Vice President - Chief Wealth Management Business & Banking, TISCO Bank Public Company Limited
6. Mr. Paiboon Nalinthrangkurn	First Executive Vice President	Chief Executive Officer, TISCO Securities Company Limited Chief Executive Officer, Deutsche TISCO Investment Advisory Company Limited

 $<sup>^{\</sup>rm /2}$  Mr. Takashi Kurome was appointed as director, which effective on July 5, 2016



Name	Position in the Company	Position assigned in subsidiary company
7. Ms. Araya Thirakomen	First Executive Vice President	Chief Operating Officer TISCO Asset Management Company Limited
8. Mr. Chatri Chandrangam	First Executive Vice President - Risk & Financial Control	-
9. Ms. Yutiga Sonthayanavin	First Executive Vice President - Information Technology	-
10. Ms. Nipa Mekara	Executive Vice President	Executive Vice President – Corporate Banking Business, TISCO Bank Public Company Limited
11. Mr. Rungroj Jarasvijitkul	Executive Vice President	Executive Vice President - Retail Banking Business-Sales & Marketing 1 TISCO Bank Public Company Limited
12. Mr. Yuttpong Sriwongjanya	Executive Vice President	Executive Vice President  Retail Banking Business-Sales & Marketing 2  TISCO Bank Public Company Limited
13. Mr. Dejphinun Suthadsanasoung	Executive Vice President	Executive Vice President - Chief Retail Banking Operations TISCO Bank Public Company Limited
14. Mr. Picha Ratanatam	Executive Vice President	Executive Vice President - Wealth Management TISCO Bank Public Company Limited
15. Mr. Pairat Srivilairit	Executive Vice President - Governance Office	-

# Authority and Responsibilities of Management Committee:

- 1. To consider and formulate TISCO Group business strategy, financial goals, business plan including annual budget. The strategy, goals and plan must be balanced among short, medium and long term to maximize long term shareholders' value.
- To review and ensure that TISCO Group's operations are in accordance with its strategies and business plan, the overall business and financial performance meet TISCO's corporate KPI and all are in compliance with Corporate Governance Policy and related regulations.
- 3. To discuss and make decisions on Group's business direction and policy, diversification of business platforms, synergy of cross-over businesses functions, efficiency and control issues among high-impact business and operations areas, group human resource management policies and capital expenditure policies.
- 4. To serve as a forum for heads of business and control functions to lodge and discuss on certain conflict and disagreement arising from operations and/or management issues, which cannot be resolved within the organization's normal chain of command.

# Authority and Responsibilities of the Group Chief Executive:

- 1. Focus on strategy formulation, which is guided by the statement of vision and mission approved by the Board of Directors, by working in partnership with the Board of Directors in formulating such strategies and business plan including the level of risk appetite of TISCO Group.
- 2. Monitor the Company's overall performance with emphasis in long term value creation of the Company.
- 3. Be responsible to the Board for the business performance and its consistency with agreed business plans, corporate strategies and policies, and keep the Board updated on progress.
- 4. Lead, direct, and guide other Senior Management.



- 5. Oversee strategic alignment, governance and management structure, operations, risk management and control systems, and ensure effective implementation of strategies and the business plans across TISCO Group.
- 6. Facilitate the operating business units of TISCO in developing their own strategic plans for the future, and ensure that they are properly evaluated and that they are built into the overall corporate strategy.
- 7. Ensure that TISCO has the human capabilities and other resources required to achieve its plans, and that the management succession and management development plans are in place and presented to the Board on a prescheduled basis.
- 8. Ensure that business is conducted in accordance with TISCO Corporate Governance Policy and in compliance with related laws and regulations.
- Develop and maintain an effective framework of internal controls and risk management in relation to all business activities.
- 10. Ensure the preparation of, under the oversight of the Audit Committee, financial statements that fairly present the financial condition and result of operations of TISCO; and make the timely disclosures that investors need to assess the financial and business soundness and risks of TISCO.
- 11. Ensure that TISCO has a suitable system and policy for the timely and accurate disclosure of information in accordance with regulatory requirements and TISCO Corporate Governance Policy.
- 12. Ensure that the flow of relevant information to the Board is adequate, accurate, timely, and keep the Chairman promptly informed of all matters which are deemed important to the Board or of which the Board should be aware.
- 13. Establish TISCO Compliance & Operation Control Committee, TISCO Human Resource Committee, TISCO Management Committee, TISCO Technology and Infrastructure Committee and other committees, to carry out specific tasks.
- 14. Nominate members of TISCO Management Committee and management of one further level down for NCC approval.
- 15. Ensure that all committees appointed by the Executive Board and Group CEO are established, composed and operated; that the committees' decisions are made on a sound and well-informed basis; and that dissenting views can be expressed, discussed and recorded within the decision-making process.
- 16. Interface with the Board, employees, stakeholders, and communicate with public community.

# Authority and Responsibilities of Chief Operating Officer:

- 1. Provide overall management for day-to-day operations in TISCO utilizing limited resources to the most productive uses.
- 2. Assist the Group CEO in developing and cascading organization's strategy/ mission to the lower ranking staff.
- 3. Make plan by prioritizing customer, employee and company's requirement.
- 4. Work in partnership with the Group CEO and the management in attaining the highest standard of employee's quality and compliance to TISCO's Corporate Governance Policy and Code of Conduct.

As of March 1, 2017, the Company's management comprised the following 41 persons, the first to fifteenth person are member of management committee as defined by the Securities and Exchange Commission which shown in page 8-18.

Name	Position
1. Mr. Suthas Ruangmanamongkol	Group Chief Executive and Chief Operating Officer
2. Mr. Sakchai Peechapat	President
3. Mr. Pitada Vatcharasiritham	Senior Executive Vice President
4. Mr. Chalit Silpsrikul	Senior Executive Vice President
5. Mr. Metha Pingsuthiwong	Senior Executive Vice President
6. Mr. Paiboon Nalinthrangkurn	First Executive Vice President
7. Ms. Araya Thirakomen	First Executive Vice President
8. Mr. Chatri Chandrangam	First Executive Vice President - Risk & Financial Control
9. Ms. Yutiga Sonthayanavin	First Executive Vice President - Information Technology
10. Ms. Nipa Mekara	Executive Vice President



Name	Position
11. Mr. Rungroj Jarasvijitkul	Executive Vice President
12. Mr. Yuttpong Sriwongjanya	Executive Vice President
13. Mr. Dejphinun Suthadsanasoung	Executive Vice President
14. Mr. Picha Ratanatam	Executive Vice President
15. Mr. Pairat Srivilairit	Executive Vice President - Governance Office
16. Mr. Sathian Leowarin	Head of Business Strategy & Development and
	Acting Head of Digital Banking
17. Mrs. Kusumar Prathomsrimek	Head of Bancassurance
18. Mr. Noppawat Tangburanakij	Head of Product Development & Management
19. Mr. Nipon Wongchotiwat	Head of Risk & Business Analytics
20. Mr. Puvarin Kullaphatkanon	Head of Enterprise Risk Management
21. Ms. Chutintorn Vigasi <sup>/1</sup>	Head of Corporate Accounting
22. Mr. Kontee Sunthornpradit	Head of Planning and Budgeting
23. Ms. Voranuch Supaibulpipat	Head of Credit Control
24. Ms. Surang Techarungnirun	Head of Office of the Credit Committee
25. Mr. Pichit Treethephasumphan	Head of Appraisal & Valuation
26. Ms. Dulyarat Taveebhol	Head of Corporate Compliance
27. Ms. Maneerat Wattanajak	Head of Compliance - Banking Business
28. Ms. Yaninee Papnum	Head of Compliance - Asset Management Business
29. Ms. Sakornrat Manuwong	Head of Compliance - Securities
30. Mr. Chuenchit Trakarnratti	Head of Operational Risk Management
31. Ms. Nudtinee Suwanpanitch	Head of Legal Office
32. Ms. Jiraporn Sawsukpaiboon	Head of Internal Audit
33. Ms. Nartrudee Siwabut	Head of Corporate Communication
34. Mr. Somchat Lapapong	Head of Corporate Services
35. Mr. Watsakorn Thepthim	Head of Human Resources
36. Mr. Kittipong Tiyaboonchai	Head of Human Resources Management
37. Ms. Chutiporn Luangrungsawang	Head of Human Resources Services
38. Mr. Prayuk Charoencharaskul	Head of Productivity
39. Ms. Chintana Voramongkol	Head of Project Management Office
40. Mr. Montri Siripanasan	Head of Technology Lab
41. Mrs. Arayapha Panichprecha	Head of Technology Governance

Remark:  $^{\prime 1}$  Management as defined by the Securities and Exchange Commission

# 8.2.1 Management of TISCO Bank

As of March 1, 2017, the Management  $^{\prime 2}$  of TISCO Bank comprised the following members:

Name	Position
1. Mr. Sakchai Peechapat	President
2. Mr. Pitada Vatcharasiritham	Senior Executive Vice President - Corporate Banking
3. Mr. Chalit Silpsrikul	Senior Executive Vice President - Retail Banking
4. Mr. Metha Pingsuthiwong	Senior Executive Vice President - Wealth Management & Banking



Name	Position
5. Mr. Yuttpong Sriwongjanya	Executive Vice President - Retail Banking Business-Sales & Marketing 2
6. Mr. Rungroj Jarasvijitkul	Executive Vice President - Retail Banking Business-Sales & Marketing 1
7. Mr. Dejphinun Suthadsanasoung	Executive Vice President - Retail Banking-Operations
8. Ms. Nipa Mekara	Executive Vice President - Corporate Banking
9. Mr. Picha Ratanatam	Executive Vice President - Wealth Management
10. Mr. Manop Petdamrongsakul	Head of Corporate Finance
11. Mr. Prapatsorn Arthachinta	Head of Corporate Credit Structuring
12. Mr. Malatip Swintara	Co-Head of Business & Risk Assessment
13. Ms. Sunee Tongsombutpanich	Head of Business & Risk Assessment
14. Ms. Rapeeporn Ounchalanon	Head of Loan Administration
15. Mrs. Savika Jongpakpaisal	Head of Loan Documentation
16. Mr. Wittaya Mettaviharee	Assistant Head of Retail Banking - Sales & Marketing 1
17. Mr. Noppadol Chumwong	Head of Hire Purchase
18. Mrs. Parichat Suthatsanasuang	Head of Hire Purchase Captive
19. Mr. Teerayuth Prasertrattanadacho	Head of Retail Business Development
20. Mr. Suthep Trivannakij	Head of Branch Channel 1
21. Mr. Somboon Siriruck	Head of Branch Channel 2
22. Mr. Thawan Wichitwatee	Head of Branch Channel 3
23. Ms. Wipa Mettaviharee	Head of All Finance & Direct Sales
24. Ms. Penthip Laobooncharoen	Head of Retail & SME Credit
25. Mr. konchai Udomsrisuk	Head of Retail Collection
26. Mr. Worapoth Tirakaroon	Head of Retail Service & Support
27. Mr. Sukit Sakulwongyai	Head of Retail Follow-up & Legal
28. Mr. Nattanan Ananpreeyavit	Head of Contact Center
29. Mr. Prakrit Shoonhasriwong	Head of Mortgage Loan
30. Mrs. Wantana Kitchpanich	Head of Branch Operations Support
31. Mr. Thanom Chaiaroondeekul	Deputy Head of Wealth Management
32. Ms. Rachada Pruksanubal	Deputy Head of Wealth Management
33. Mrs. Kannika Paophongngam	Head of Private Banking
34. ML. Waraporn Worawarn	Head of Wealth Product
35. Ms. Saranya Weeramahawong	Head of Personal Banking
36. Ms. Karantarat Vongsa	Head of Treasury
37. Ms. Ladda Kulchatchai	Head of Custodian Service
38. Ms. Suwandee Khaolaorr	Head of Cash Management
39. Mr. Kittichai Tonnajarn	Head of Counter Services
40. Mr. Worawit Rungsiriopas	Head of Processing & Settlement

Remark: <sup>/1</sup> Management as defined by the Securities and Exchange Commission and Management of TISCO Financial Group Public Company Limited, the Parent Company of TISCO Group, seconded to manage the Bank

# Authority and Responsibilities of President:

Under consolidated supervision framework, the President shall ensure adoption and implementation of TISCO Corporate Governance Policy approved by the Board of Directors of the Parent company in the day-to-day management and decision making of the Bank. The President shall carry out the following responsibilities within the policies and

<sup>&</sup>lt;sup>/2</sup> Both First Executive Vice President of Risk & Financial Control, Mr. Chatri Chandrangam, and Head of Corporate Accounting, Ms. Chutintorn Vigasi, are employed under TISCO Financial Group Public Company Limited



directions set forth in TISCO Corporate Governance Policy efficiently and effectively in the best interests of the shareholders. The President has authority and responsibilities as detailed below:

- 1. Develop business & operation plan for the Company as directed by TISCO group's corporate strategies and business plan.
- 2. Ensure strategic alignment of the Bank to TISCO group's direction and ensure effective implementations of the Bank's business plan.
- 3. Direct, control, and monitor day-to-day operations of the Bank according to TISCO group's policies and guidelines.
- 4. Oversee the Bank's services, operations, risk management & control systems.
- 5. Monitor the Bank business activities and operating performance.
- 6. Control the Bank's financial budgets and manage the Bank's allocated resources.
- 7. Ensure that the Bank business conducts are in accordance with related laws and regulations.

#### 8.3 Corporate Secretary

The Board of Directors have appointed Mr. Pairat Srivilairit as the Corporate Secretary, effective from September 1, 2013, to be responsible for preparing and maintaining director profile, notice and minutes of the board meeting, annual report, notice and minutes of shareholders meeting, maintaining directors and management's report on conflict of interest, and performing other duties as required by the Capital Market Supervisory Board. (*Profiles and qualification of Corporate Secretary as shown in Attachment 1*)

#### 8.4 Director and Management Remuneration

#### 8.4.1 Director and Management Remuneration Policy

The remuneration of directors, proposed by the Nomination and Compensation Committee, shall be approved by shareholders. The scale and components of remuneration for directors and management has been set subject to the principle that such remuneration should be appealing enough to attract and retain quality directors, but avoid excessive pays. Remuneration for directors should be comparable to the general practice in the industry with regard to work experience and commitment, as well as the benefits each director brings. In addition, the remuneration shall be reviewed in comparison to comparable listed companies with similar size of business and the listed company average as disclosed in the Thai Institute of Directors Association (IOD)'s Thai Directors Compensation Survey.

Directors who are assigned with extra work (being members of other committee, for example) should be paid appropriately. The remuneration to be paid to such director or directors will be approved by the board. Remuneration for management shall be linked to the performance of TISCO Group, and that of each management member. The remuneration should be determined in accordance with the principles and policies approved by the Nomination and Compensation Committee with an endorsement from the Board of Directors.

To avoid conflict of interest and enhance transparency, remuneration shall always be approved from the higher level of command. Namely, shareholders approve the remuneration of the board of directors, the board of directors approves remuneration of the Executive Board, and the Executive Board approves remuneration of management upon the consideration of the Nomination and Compensation Committee.

Apart from the remuneration payable to directors of TISCO Financial Group Public Company Limited, TISCO Group only pays remuneration to subsidiary companies' directors who are non-executive director(s), that do not hold any directorship in TISCO Financial Group Public Company Limited and/or management position in TISCO Group of companies, in the same form and amount of TISCO Financial Group Public Company Limited's director. TISCO Group does not pay Executive Board meeting fee to director(s) who hold management position and full-time employment in TISCO Group, effective from January 1, 2017, to be valid until amended.

# 8.4.2 Financial Remuneration

The Company's shareholders approved at the Shareholders Ordinary General Meeting for the year 2016, the annual directors' remuneration in the form of reward, monthly fee, meeting fee and bonus at the amount of not greater than Baht 2,400,000 for the Chairman of the Board, and not greater than Baht 500,000 for each Board member, to be valid until amended. The Board of Directors, under the authority delegated by the shareholders, will determine appropriate amount and the exact amount to be paid each time. Besides, the directors are entitled to receive other remuneration or benefits paid for other appointments or special assignments from the Board of Directors. Following the Board of Directors' Meeting No. 2/2016 on April 22, 2016 approved new directors' remuneration to be allocated as follows:



Board/Committee	Monthly Fee (Baht / Month)	Meeting Fee (Baht / Meeting)
Board of Directors		
Chairman	200,000	-
Member	40,000	
Advisor	40,000	-
Executive Board		
Chairperson	-	40,000
Member	-	35,000
Audit Committee		
Chairperson	-	55,000
Member	-	40,000
Nomination and Compensation Committee		
Chairperson	-	50,000
Member	-	40,000
Corporate Governance Committee		
Chairperson	-	50,000
Member	-	40,000

# The details of Board of Directors' remuneration during January 1 to December 31, 2016 are as follows;

	Remuneration (Baht)					
	Poard of					Total
Name	Directors	Board	Committee	Compensation	Governance	TOLAT
	Directors	boaru	Committee	Committee	Committee	
	(Monthly Fee)	(Meeting Fee)	(Meeting Fee)	(Meeting Fee)	(Meeting Fee)	
1. Mr. Pliu Mangkornkanok	2,400,000	-	-	-	-	2,400,000
2. Mr. Hon Kit Shing	480,000	-	-	200,000	-	680,000
(Mr. Alexander H. Shing)				-		
3. Ms. Oranuch Apisaksirikul	480,000	480,000	-	-	-	960,000
4. Assoc. Prof. Dr. Angkarat Priebjrivat	480,000	-	660,000	-	-	1,140,000
5. Prof. Dr. Pranee Tinakorn	480,000	-	-	400,000	-	880,000
6. Ms. Patareeya Benjapolchai	480,000	-	440,000	-	100,000	1,020,000
7. Ms. Panada Kanokwat	480,000	-	-	-	80,000	560,000
8. Prof. Dr. Teerana Bhongmakapat	480,000	-	480,000	-	-	960,000
9. Mr. Sathit Aungmanee	480,000	-	-	200,000	80,000	736,000
10. Mr. Yasuro Yoshikoshi <sup>/1</sup>	240,000	210,000	-	120,000	-	570,000
11. Mr. Takashi Kurome <sup>/2</sup>	240,000	210,000	-	-	-	450,000
12. Mr. Chi-Hao Sun (Mr. Howard Sun)	480,000	420,000	-	-	-	900,000
13. Mr. Suthas Ruangmanamongkol	480,000	385,000	-	-	-	865,000
14. Ms. Krisna Theravuth/3	480,000	-	-	_	-	480,000
Total	7,920,000	1,495,000	1,580,000	800,000	260,000	12,601,000

Remark: /1 Mr. Yasuro Yoshikoshi resigned from director and member of the Executive Board and the Nomination and Compensation Committee on July 4, 2016

<sup>&</sup>lt;sup>/2</sup> Mr. Takashi Kurome was appointed as the director and member of the Executive Board, effective from July 5, 2016

<sup>&</sup>lt;sup>/3</sup> Ms. Krisna Theravuthi was appointed to be Advisor to TISCO's Board of Directors, with monthly remuneration of Baht 40,000



In 2016, total remuneration for the Board of Directors, the Executive Board, the Audit Committee, the Nomination and Compensation Committee, the Corporate Governance Committee (13 members) was 12,121,000 Baht, Advisor to the Board of Directors (1 member) was 480,000 Baht and the Management (39 persons <sup>1</sup>) was 371,905,429 Baht, the total amount was Baht 284,506,429 Baht. This was paid in the form of monthly compensation, meeting fees, provident fund, and bonuses, which varied according to TISCO Group's performance.

# Remuneration for subsidiary companies' directors

Regarding directors' remuneration for companies in TISCO Group, in addition to directors' remunerations paid to directors of TISCO, the Parent Company, in 2016, there are also remuneration to be paid to directors who do not hold any directorship in TISCO and/or management position in other subsidiary companies in the same form and amount to TISCO Board member, to be valid until amended. The Board of Directors of each subsidiary company, under the authority delegated by its shareholders, will determine appropriate amount and the exact amount to be paid each time. Besides, the directors are entitled to receive other remuneration or benefits paid for other appointments or special assignments from the Board of Directors.

In 2016, TISCO Bank paid remuneration to  $36^{/2}$  Managements (excluded 5 persons which are the Parent Company's management and seconded to manage TISCO Bank), was 178,187,143 Baht. This was paid in form of monthly compensation, salaries, provident funds, and bonuses which varied according to TISCO Bank performance.

### 8.4.3 Other Remuneration

The Company also provides other non-monetary benefits for directors as follow:

- 1. Executive vehicle for the Chairman of the Board with full support of related expenses incurred including vehicle checkup, maintenance, annual registration, and auto insurance
- 2. Directors & Officers Liability Insurance (D&O) with liability limit of no more than USD 6,000,000
- 3. Group Life & Accident Insurance with maximum summed insure of 6,000,000 Baht. The Company provides Health Insurance with maximum summed insure of 5,000,000 Baht instead for director(s) who are Thai national and over 60 years old, effective from January 1, 2017.

### 8.5 Human Resources

As of December 31, 2016, the total number of employees at TISCO Group was 4,171 (excluding senior management) of which 3,928 were permanent employees and 243 contract staff.

Major Function	As	As of		
	December 31, 2015	December 31, 2016		
1. Retail Banking	2,434	2,415		
2. Corporate Banking	134	130		
3. Wealth & Asset Management	991	961		
4. Corporate Affairs & CSR	681	665		
Total	4,240	4,171		

At the end of 2016, the number of employees of TISCO Group decreased by 68 staffs (-1.6% YoY). Meanwhile, TISCO Group's total employee remuneration in the form of salaries, bonuses, and provident fund contributions was 2,562,466,946 Baht.

# 8.5.1 TISCO Group Registered Provident Fund

TISCO Group established a Provident Fund in accordance with Ministerial Regulation 162 (B.E. 2526). The fund, called the "TISCO Group Registered Provident Fund", as per Ministerial Regulation 162 (B.E. 2526), has been registered in compliance with the Provident Fund Act B.E. 2530 since June 21, 1990. Rules and regulations of the fund, including the rights of members for the entire duration of their membership to the fund, have been set up to comply with Provident Fund Act B.E. 2530. The purpose of the fund is to encourage long-term savings among employees for their retirement or in the event of their leaving TISCO Group.

<u>Employee's Contribution</u>: Members shall remit contributions to the fund by granting the Employer permission to make deductions from their monthly salary. Members have two alternatives; to remit contributions at 5% of monthly salary, or at the same rate as the employer's contribution, which can be changed once a year.

<u>Employer's Contribution</u>: Employer is obligated to contribute to the fund on the same day as the employee, and the percentage of the employer's contribution depends on the employee's years of service as follows:



	Employer's Contribution (% of salary)		
Years of Service	Normal Rate	Special Rate	Total Rate
1st year	5	-	5
2nd year	6	-	6
3rd year	7	-	7
4th year	8	-	8
5th year	9	-	9
6th year	10	-	10
7th year	10	1	11
8th year	10	2	12
9th year	10	3	13
10th year	10	4	14
11th year and above	10	5	15

The fund is supervised by the fund committee, which is comprised of the employee's elected representatives and the employer's appointed representatives. Terms for fund committee members are valid for two years, and any individual can be reelected or re-appointed. The fund committee is responsible for the supervision of fund management and investment policy. To broaden choices of employees for more suit their risk appetite and needs, TISCO Group Provident Fund employs a master fund with 4 investment policies (sub funds) which are Fixed Income, Mixed, Equity and Foreign investments. There are 15 predefined investment allocation choices for members to choose from. Presently, the TISCO Group Master Fund Committee allows members to switch their investment policies twice a year.

### 8.5.2 General Human Resources Policies

To strengthen the group's corporate identity and brand personality, TISCO Group had established one Human Resources Policy that applies to all TISCO entities. Human Resources system and tools are developed to ensure the most effective human resource management and development. Human Resources operations are centralized for work efficiency and consistency. Meanwhile, decentralized authority and empowerment is embedded to allow business lines to execute competitive HR practices for competitive advantage in their own business environment and industry. The policy is shown as follows:

# 1. Principles of Dealing with People at TISCO Group

Because professionalism and trust in financial services is crucial, TISCO Group has established a clear definition of its corporate values in order to foster their development in TISCO Officers. The key to accommodate the journey of the organization towards success is to foster our officers to be sensible and do like TISCO Officers who are smart, well-doing and happy according to TISCO Group's values as below:

- 1 Mastery
- 2 Creativity
- 3 Integrity
- 4 Reliability
- 5 Customer Priority
- 6 Guidance

# 2. Hiring

In order to serve various business aims while maintaining a uniform corporate culture across the group, the selection and hiring of TISCO Group employees is based on corporate values and the required competency, i.e. Organizational Core Competencies, Functional Competencies, and Leadership Competencies.

To ensure good corporate governance, close relatives and immediate family members of the Board of Directors, the



Executive Board, and the Management Committee, will not be considered for any job vacancy in the TISCO Group. The same condition will apply to senior employees with managerial authority. Kin and immediate family members of other employees are to be considered on a case-by-case basis by senior management and the human resources function. Every candidate will be assessed to match their competency with the requirements of the position and potential for growth in the future.

TISCO Group has job promotion and job rotation policy in case of job vacancy in the TISCO Group. Even, the executive and human resource function also have duty to select the candidate from outside who have appropriate qualification in order to maintain the good quality of human resource. It is as important to hire the right person as it is to integrate newcomers into the organization so that their skills and behaviors can merge smoothly with TISCO Group culture.

#### 3. Employment at TISCO Group

To uphold the highest standards of Good Corporate Governance, TISCO Group has established a "Business Code of Conduct" that demonstrates its determination to be a good corporate citizen in society. These principles are to be respected everywhere and under all circumstances. The management will implement the necessary processes to ensure that these principles are enforced at all levels. Employees who fail to abide with the Business Code of Conduct cannot be maintained in employment and will be asked to leave the organization. Employees should also inform vendors, suppliers and the providers of outsourced services of our Business Code of Conduct in the issues related to them and they should comply.

TISCO Group favors a policy of long-term employment. Separations are only for cases violating the Bank's principles, business misconduct, retirement, leaving voluntarily, and falling into the separation criteria as stated in the rules and regulations that TISCO Group has registered with the Department of Labor. Whenever an operation or business cannot be maintained under the parent company's umbrella (TISCO Financial Group Public Company Limited), reasonable steps will be undertaken to avoid overall loss of employment and by fully respecting all related labor laws. Reasonable efforts will be undertaken to reduce, as much as possible, the suffering of our employees.

# 4. Assessment and Development

### 4.1 Assessment

Employees are assessed in all steps of employee movements from selection of new candidates to promotion, career development and succession planning. Assessments and evaluations are carried out in many aspects, including knowledge, skills, competencies, performance, and leadership, as well as alignment with corporate values. This ensures that quality of people be fit with TISCO Group's strategy, culture, technology and environment, which in turn ensure maximum human resources value. The Human Resources function will provide assessment tools at the corporate level, whereas business units will have the freedom to customize assessment tools under corporate HR consultation to suit each business environment while maintaining corporate standards of people quality.

# 4.2 <u>Development</u>

To sustain organizational growth, TISCO has prioritized human resources development as a primary policy. Learning culture is established by providing development solutions that satisfy both organizational requirements and individual development. A policy that encourages continuous self-improvement through learning leads to sustainable growth and, finally, a High Performance Organization.

Employee development plans are specific to each job positions in TISSCO and covers 4 types of competencies, namely, organization core, business, technical, and leaderships.

The Human Resources function is responsible for providing knowledge and skills development at the corporate level for corporate competitive advantage. At the Business Unit level, the Human Resources function provides consultation and advice on development methodology and techniques to maximize learning and development of human capital to add value to the business. Human Resources is also responsible for the recording of organizational knowledge and the skills inventory of all business units in TISCO Group. The Human Resources Development activities in TISCO are handled by a dedicated team — "TISCO Learning Center".

### 5. <u>Career Management</u>

To motivate employees and build up the organization's strength, every employee has opportunities for career progression, both vertically and horizontally. TISCO Group emphasizes "promotion from within" for available job positions. Should there be no best fit within the organization, hiring from outside then comes into consideration. Promotions in TISCO are in accordance with employee competencies level and degree of matched competencies.

Career development and progression are open for upwards, downwards and lateral movements both within business units and functions and cross-functions across TISCO Group. Open communication in career development and progression is mandatory between line managers and employees to ensure transparency and clear expectations.



### 6. Performance Management

The objective of Performance Management is to build a workforce committed to the delivery of quality service while building a trusting relationship between line managers and job performers. Performance Management will be a key responsibility of every employee who assumes a supervisory role. Regular counseling and guidance are the best tools for improving performance and helping people develop their skills. Efficient performance management emphasizing the achievement of agreed objectives is a prime responsibility for each manager. Candidates for managerial positions should clearly have demonstrated a willingness and ability to apply the performance management system and process. The components of the performance management system and process are outlined in the guidelines and manuals that support Human Resource policy and will be developed, updated and maintained by the Human Resources function.

### 7. Employee Compensation and Benefits

TISCO Group recognizes that its employees are its most important resource and thus places great emphasis on their health, safety and well-being TISCO Group arranges for all employees to have annual physical checkups, and has set up programs to promote continuous exercise for employees to promote good health and immunity to illness. The nursing facilities are also available at main sites to provide first aid and healthcare and provide advice on health and well beings to the employees.

TISCO Group favors competitive, stimulating and fair remuneration structures offering an overall competitive and attractive compensation package. Various forms of compensation are designed in combination to best match the nature of various jobs, as well as supply and demand. Remuneration includes salary, fixed and variable incentives/bonuses, social welfare, provident fund, health care and other benefits.

TISCO Group has adopted market benchmarking compensation system, incorporated with the job levels and job family, so that it is flexible and able to adapt to the evolution of market conditions. Its structure allows sufficient flexibility to effectively reward high professional insight and performance as well as individual potential in both generalist and specialist employees.

TISCO Group will establish a compensation practice based on relevant external compensation levels as well as the requirement of internal fairness. It is the responsibility of each manager to propose, within the framework of TISCO Group policy, the remuneration of his/her employees, taking into account the local market, competency in financial industry, individual performance, skills and potential for development.

It is also the responsibility of each manager, if needed, with the support of the Human Resources function, to communicate properly, clearly and with sufficient transparency, the individual remuneration of each staff member regarding his/her specific responsibilities. The quality of communication in these matters is an essential part of the dialogue that each manager will have with his/her employees. It should be realized that, however important remuneration is for each employee, it is not remuneration alone that will stimulate the motivation of staff.

TISCO Group rewards employees in the following aspects:

# 7.1 Pay for roles and responsibilities

All jobs in TISCO Group are clearly identified by key roles and responsibilities and slotted into the broad banding system. Certain pay levels are determined for each job by market surveys and benchmarking. The jobholders will be rewarded within the pay range of their particular job and band.

Individual remuneration is considered from skills, knowledge, behavior, attitude and potential to contribute to the business. Development of competency level will be valued and rewarded. Line managers have a direct responsibility to assess team members for a fair reward.

### 7.2 Pay for performance

Performance objectives and targets for each employee are preset and agreed at the beginning of the financial year. Employees who meet their target are entitled to earn rewards in the form of monetary bonuses or incentives of any form that TISCO Group will announce in the future.

Different types of businesses in TISCO Group can have different combinations and methods of pay, with senior management agreement and CEO and President approval, in order to drive business success.

# 8. <u>Human Resources Administration</u>

To be fully in compliance with labor laws and regulations, all HR practices related to labor laws are centralized at the Human Resources function so as to be handled properly. Any policies and/or HR practices that contradict national labor laws will be automatically superseded and the Bank's rules will be revised in accordance with new labor laws.

Employee data recording is centralized at the Human Resources function for overall and high-level workforce



management. Transfers or changes in employee status at all business units across TISCO Group are to be reported and processed according to the corporate HR guidelines and procedures.

### 9. Succession Planning

To prepare the organization for the future, all key positions are required to develop successors and put development plans in place. Succession planning is overseen by the HR Committee and Nomination and Compensation Committee with support from the Human Resources function.

In addition, Nomination and Compensation Committee of the Company responsible to prepare the succession plan of the senior executives of all companies in TISCO Group for tranquil and continuous business operation. The succession plan will periodically review. The Nomination and Compensation Committee of the Company will select and nominate names of qualified candidates to the Board of Director for the position of senior executives in the Company and its subsidiaries which contribute more than 25% of total revenue of TISCO Group.

### 8.5.3 Organizational Development & the Learning process

As a part of an ongoing plan towards becoming a learning organization, TISCO Group has continue to invest substantially in a program to develop all levels of personnel so that they can fully contribute to the organization and it's stakeholders. The TISCO Learning Center has been formed as a new unit dedicating to deliver training programs and roadmaps to enhance the organization competencies, including performance and competency development, productivity improvement, leadership and developmental effectiveness. TISCO Group continued to implement various development programs as follows;

### 1. Development programs to support business & marketing plans

### 1.1 Wealth Academy for Wealth Relationship Managers

Along with the improvement of tellers as customer service team, a dedicated and expertise team of wealth relationship managers has been developed for all segments of customers. The program aims to build financial and investment expertise and customer priority of the growing team of relationship managers. This is to ensure that the objective of increasing share of depositors can be achieved. In addition, TISCO is in the process to upgrade financial advisory skills of its wealth relationship manager by ensuring that they hold necessary professional licenses, including the Certified Financial Planner (CFP) accreditation.

# 1.2 The Teller academy

Teller Academy Program has been designed and continuously updated to equip new TISCO Bank tellers with all the necessary bank teller skills plus the awareness of risk management as well as customer services. Regular refresh courses are also administrated for all existing tellers to ensure that desired level of expertise can be maintained. All tellers are trained on the newly implemented core deposit system; ensure smooth operation which will allow tellers to provide better serve the clients. Service selling skills are also built to offer TISCO product consultancy.

# 1.3 Hire Purchase Marketing Development Program

The hire purchase marketing team plays an important role in providing retail finance solutions to TISCO clients. This newly designed program aims at the roles and comprehensive knowledge on retail finance products as well as customer service skills. This is to secure positioning of the all-in-one solution provider for retail finance clients and ensure a continuous growth in retail finance business.

# 1.4 Hire Purchase Manager Program

HPM – Hire Purchase Manager plays an important role as a leader of a marking team and strengthens a good relationship with TISCO clients. Designed by TISCO Group, this program aims at the roles and comprehensive knowledge on TISCO products including loan products, banking products and investment. To secure positioning of the all-in-one solution provider for our clients and to meet clients 'needs, this reflects our corporate's professionalization and is critical to our corporate's success.

# 1.5 Somwang Onboarding Program

According to expand Somwang business in suburban areas, new Somwang marketing staff will be trained at Somwang Learning Hub in form of blended learning which are designed to learn standard knowledge from E-learning along with on the job training from experience mentors. This aims at the roles and comprehensive knowledge on retail financial products focusing on loan against auto license as well as customer service skills. Regular refresh courses are also administrated for all existing Somwang marketing staffs to ensure that desired level of expertise can be maintained.



### 1.6 Somwang District Manager Program

Somwang District Managers play important role as leaders of Somwang marketing team in achieving business targets. Designed by TISCO Group, this program aims at the roles and comprehensive knowledge on TISCO retail products, marketing skills, credit approval and effective operations to meet clients' needs with leadership skills to reflects our leading corporate's professionalization and meets business goals.

### 2. TISCO Leadership Development Program

TISCO continuously develop its middle management team to support a rapid growth in business which leads to dynamic changes in organization size, corporate vision, missions, strategies, and branding. To cope with these changes effectively, Managers and Leaders play important roles in the organization. Being a role model and driving force, they have to understand and aware of rapid external changes as well as ability to motivate their teams and be adaptive to the changes around them. To lead into a single direction and synergies, TISCO Leadership program was launched for all managers and leaders. The program provides skills and knowledge on team management, leadership, and strategic management. This ensures effective and flexible management in TISCO as a modern organization.

### 3. Competencies Development Program

TISCO Group consistently values employee development and promotes training and development on specific job-related competencies, including organization core, business and technical competencies. The development programs are offered as per organizational learning roadmap and individual development plan and promotes employees to be developed continuously to ensure possession of necessary skills and knowledge, both from internal training and external training programs.

# 4. TISCO Culture and Value enhancement

TISCO Group emphasizes on organizational culture and corporate values, namely, Mastery, Integrity, Reliability, and Customer Priority, including the two behaviors, Creativity and Guidance so that TISCO employee could open up new opportunities for their clients and the society. The statement is further emphasized in 2013 as the group logo was changed to the "Ring of Opportunity". The campaign and communication was clearing designed and embedded with all other programs, from orientations, trainings, and other activities. A more specific campaign was administrated to promote and recognize adoption of corporate values into daily lives, including the Financial Architect of the month, and CEO awards program as well as incorporation in CSR activities to share employee expertise in personal financial management to students in the learning camp. Dedicated employee relation team was set up to ensure promotion of corporate values, culture and workplace environment as well as maintain strong and healthy relationships among all parties in the organization.

### 5. Knowledge Management, Learning Management System and e-Learning

TISCO Group is aware that employees are entitle to competencies development and therefore can assess to the organization knowledge. The learning management system has been implemented to allow employee to self-study and track their own development progress. It also systematically accumulates organization knowledge which serves as pool resources that enable future human resources development in the future.

# 6. Knowledge Management

TISCO Group values expertise and successful factors which have been accumulated and inherited in our corporate traditionally. To gather and apply this knowledge efficiently, this KNOWLEDGE MANAGEMENT is established to completely collect corporate's knowledge. This process begins from gathering knowledge from expert and experienced personnel as well as retired employees and systematically categorized to publish to our employees to learn and as a resource in continuously developing personnel in the future.



# 9. Corporate Governance

# 9.1 Corporate Governance Policy

TISCO Group is dedicated to providing competitive and innovative financial solutions that ensure complete customer satisfaction. Our commitment to the highest ethical standards and good corporate governance is the result of our belief that a truly successful business is one that conducts itself as a good corporate citizen of the society in which it operates. This can only be achieved by ensuring that the rights and interests of all stakeholders, which includes shareholders, employees, customers, business partners and creditors, competitors, society and the environment, are fully protected.

TISCO Corporate Governance Policy, developed from the 2006 Good Corporate Governance Policy for listed companies in aligning with the guideline set by the Stock Exchange of Thailand, is established to define group governance structure, code of conduct, operating structure, charters of governance bodies, as well as centralized operating policies in various areas for coherent adoption across all subsidiary companies in TISCO Group. The parent and subsidiary companies of TISCO financial group are required to strictly comply with this Corporate Governance Policy.

However TISCO has reviewed and updated Corporate Governance Policy which was approved by the Board of Directors on December 9 2016, it is set up to provide guiding principles of good corporate governance to the directors, management, and employees of TISCO Group in order to ensure that the Group complies with all relevant laws and regulations and carries out duties with maximum accountability, transparency, and equitable treatment to all stakeholders so as to promote managerial integrity, effectiveness, and efficiency across the group. The Corporate Governance Principle covers 5 main areas, namely, the Rights and Equitable Treatment of Shareholders, Interest of Stakeholders, Disclosure and Transparency, Responsibilities of the Board, and Integrity and Ethics (details of Corporate Governance Policy are presented on www.tisco.co.th).

To ensure that all employees understand and effectively carry out their duties in compliance with the relevant regulations and business code of conduct, TISCO Group launched the compulsory Compliance and Human Resource Policy Test through the TISCO intranet system. The test results will be evaluated to determine the level of understanding so that appropriate communication methods will be carried out to enhance the staff's awareness of their roles and responsibilities in good corporate governance. Employees taking the test will be able to learn instantly from the provided answers to all questions. The Company has revised the test in compliance with changes in laws and regulations. Completion of the test is required by all employees as one of their Compulsory Key Performance Indicator. All new staff employed during the year is required to complete the test in addition to attending the orientation. The result of the test will be considered as part of their evaluation.

TISCO's Shareholder Ordinary General Meeting for the year 2016 has achieved a full score from the Ordinary General Meeting Assessment Program conducted by the Securities and Exchange Commission in cooperation with the Thai Listed Companies Association, and the Thai Investors Association. The Thai Institute of Directors (IOD) also evaluated TISCO as the listed company with "Excellent" corporate governance recognition level considering from information disclosed through the Stock Exchange of Thailand's information dissemination channel and other Company's public documents. The Company has reported the assessment result to the Corporate Governance Committee, which further reported to the Board of Directors to review IOD's recommendations to continuously develop and improve corporate governance of TISCO Group.

TISCO Group emphasizes on information disclosure. Thus, regular meetings with investors both local and foreign were held to illustrate TISCO Group's policies, exchange viewpoints, and respond to any queries on the basis of trustworthiness and professionalism concerning all stakeholders.

### 1. Rights and Equitable Treatment of Shareholders

TISCO recognizes the basic rights of its shareholders and commits to protect and facilitate the exercise of its shareholders' rights. These rights include:

The right to buy, sell or transfer their shares; to receive their rightful portion of TISCO's profits; to easily obtain the relevant and adequate information on TISCO on a timely and regular basis; to participate effectively and vote in general shareholders meetings, and to be informed of the rules that govern the general shareholders' meeting; to elect and remove members of the Board of Directors; to participate in, and to be sufficiently informed on, decisions concerning fundamental company changes.

TISCO fairly and equally treats all shareholders, majority or minority, individual or institutional, foreign or Thai, either executive or non-executive. Among its policies are:

 a) Minority shareholders are protected from abusive actions by, or in the interest of, controlling shareholders acting either directly or indirectly.



- b) Insider trading and self-dealing abuses are strictly prohibited.
- c) Members of TISCO's board and senior management are required to disclose to the Board whether they, directly, indirectly or on behalf of third parties, have a material interest in any transaction or matter directly affecting TISCO.

The Company delivers Notice of the shareholder meeting to summon shareholders to join the meetings, attached with Proxy Form A (a simple form for general shareholders), Form B (a specific detail form for general shareholders) and Form C (for foreign shareholders who appointed custodians within Thailand to be responsible for the shares), any shareholders who cannot attend the meeting can have their proxies taken part on their behalf. In addition, the Company has contacted institutional investors, who are funds or custodians, to send in representatives for the meeting and facilitating on advance meeting document checking and providing information or responding to any inquiries.

With regard to shareholder meetings, in addition to the annual general meeting which must be convened within four months of the date ending the accounting period, the Board of Directors may summon an extra-ordinary meeting at such date, time and place as determined by the Board. Shareholders who hold an aggregate number of shares not less than one-fifth of the total number of paid-up shares may also request that the Board of Directors convene an extra-ordinary meeting by listing their names in a notice and submitting their reasons. Similarly, a group of shareholders numbering not less than 25, who hold an aggregate number of shares not less than one-tenth of the total number of paid-up shares, may also request an extra-ordinary meeting. In such cases, the Board of Directors must set the date, time and place of the meeting within one month of the date of receiving the notice.

The Company also gives great emphasis to shareholders' meetings as important occasions in which the shareholders have the right to participate in the decision-making process. TISCO strongly encourages shareholders to fully exercise their rights by facilitating in the following aspects:

• Invitation to shareholders to propose agenda items in the annual general meeting and nominate qualified candidates for director position

TISCO allocates sufficient time frame for the shareholder either one shareholder or combined shareholders, who is holding minimum shares of 100,000 shares or equivalent to less than one percent of total issued and paid-up capital of the Company, to propose agenda items that they deem worthy of being placed on the annual general meeting agenda, and to propose qualified director candidates. The shareholders can submit their proposals in advance of the meeting according to the criteria set by the Company. Regarding agenda items, the Board of Directors shall add items that are considered appropriate for the agenda and make sure that the items are included in the Notice of the annual general meeting. For nominations of qualified candidates for director positions, the Nomination and Compensation Committee shall review and propose candidates for the Board of Directors' consideration for further recommendation to the shareholders at the annual general meeting. In cases wherein proposals are disapproved by the Board and/or the Nomination and Compensation Committee, the Company shall state the reason for refusal to the shareholders in the shareholders' meeting, on the Company's website or any other appropriate information dissemination channels.

For the 2016 Annual General Meeting, TISCO invited shareholders to propose agenda and qualified candidates for director positions in advance, from August 28 to December 31, 2015. Before mailing out the Notice, the Company posted on the Company's website to inform shareholders their rights to propose additional agenda in the annual general meeting together with related procedures, deadline for the proposal of agenda so that the Board of Directors shall consider include or not include the agenda in the Notice, and methods of proposing qualified candidates for director position to the Nomination and Compensation Committee for further recommend to the Board of Directors and propose to the shareholders at the annual general meeting. In this regard, upon the posting of information, the Company also disclosed through the Stock Exchange of Thailand's information dissemination channel.

• Notification of Meeting Details and Materials

The Company prepares Notice of the shareholder meeting in both Thai and English and notifies the meeting details to investors prior to the meeting date through the Stock Exchange of Thailand's information dissemination channel and its website to allow shareholders adequate time to study meeting materials. Such notice and materials shall be sent to the shareholders not less than seven days before the date set for the meeting in accordance with the law. The information presented on the website shall be the same as that presented in the meeting materials sent to the shareholders; which include (1) Notice of the meeting (2) Procedure for meeting registration (3) Profile of the independent directors nominated to serve as proxies for shareholders (4) the Company's Articles of Association in the category of company's shareholder meetings, directors; with regard to the number of directors section, an election of directors, director's term of office and dividend (5) Agenda of the meeting (6) Annual Report (7) Proxy Forms (8) Registration and Voting Form (9) Meeting location map and (10) Return envelope. In addition, the Company shall publish Notice of the shareholder meeting in a Thai daily newspaper for three consecutive days and not less than three days before



the date set for the meeting. All agenda items shall indicate clearly whether it is a matter being proposed for acknowledgement, for approval, or for consideration, as the case may be, and include the opinions of the Board of Directors in said matters.

For the 2016 Annual General Meeting, TISCO disclosed Agenda of the meeting via the Stock Exchange of Thailand information dissemination channel since February 19, 2016 and disclosed Notice of the shareholder meeting in both Thai and English languages through the Stock Exchange of Thailand's information dissemination channel and its website since March 21, 2016 which was 33 and 30 days before the date of shareholders meeting, respectively.

### Meeting attendance

To protect shareholders' rights to attend the meeting and ensure equitable treatment for shareholders, TISCO assigned officers to check shareholders' or proxies' documents according to the requirements stated in the notice. Moreover, TISCO allowed enough time for any shareholder to register to attend the meeting in advance of the meeting time. TISCO utilized a computer and barcode system for registration and printing of voting forms for each agenda item to facilitate shareholder participation, and to ensure prompt and accurate registration, and for vote counting procedure. In addition, shareholders are also able to register to attend and exercise their voting rights on the agenda that they have not cast the vote in advance after the meeting's commencement. For shareholders unable to attend the meeting and would like to appoint a proxy, TISCO proposes more than one independent directors by presenting director profiles for the shareholders' selection, in addition to management, director or any other person attending the meeting on their behalf. TISCO has also attached Proxy Forms, which allows shareholders to specify their voting decision, with the notice. Moreover shareholders could cast their votes in advance on the Voting Form which had been sent out together with notice of shareholders' meeting. The shareholders can download other types of proxy forms and Voting Form from the Company's website.

For the 2016 Annual General Meeting, the Company proposed four independent directors, Chairman of the Board of Directors, Chairperson of the Audit Committee and Chairperson of the Nomination and Compensation Committee, Chairperson of Corporate Governance Committee including their profiles for shareholders to appoint as proxy. Proxy Form B which allows shareholders to indicate their voting directions was also enclosed in the Notice. In addition, shareholders can download other Proxy Forms from the Company's website.

# • Shareholders' opportunity for query and comment

Before the date set for the meeting, TISCO invites shareholders to submit questions regarding the Company and meeting agenda that requires clarification by the Board of Directors and the management at the meeting. The question may be submitted in advance via fax or email to Investor Relations. In the meeting, the Chairman shall allocate appropriate time and encourage equal opportunity for shareholders to express their opinions and raise their queries at the meeting as per the agenda. TISCO shall endeavor to arrange for all directors, executives of the Company and subsidiaries, as well as the auditors to attend the shareholders' meeting to answer the queries. The Company's directors and management will clearly explain and clarify such matters.

For the 2016 Annual General Meeting, 12 directors (out of 12 members), TISCO Management Committee members, and the auditors attended the meeting. In addition, representatives from the Bank of Thailand were also observed the meeting.

### Conduct of the meeting and voting

The meeting is conducted in accordance with the order of agenda as arranged in the notice of the meeting, unless the shareholders holding an aggregate number of shares not less than two-third of total number of shareholders attending the meeting resolve to change the order of the agenda. In addition, the shareholders holding an aggregate number of shares not less than one-third of the total number of paid-up shares may request that the meeting consider other matters in addition to those specified in the notice of the meeting. Before the meeting starts considering the agenda, the shareholders will be informed of number and proportion of shareholders or proxy attended the meeting, their voting rights, total votes required for each agenda and the voting process for each agenda. Every shareholder present in person or being represented by proxy is entitled to one vote per share, with the exception of cumulative voting for the appointment of directors. For the purpose of transparency and equitable treatment of the shareholders in the voting process, the Company shall utilize voting forms for all agenda and under cumulative voting for the appointment of director. The Company assigns inspectors to oversee and monitor the shareholders meeting to ensure that the meeting is conducted with transparency and compliance with the law and its Articles of Association. After the vote count is completed, voting results of each agenda will be announced to the meeting, by specifying the vote results as "For", "Against", and "Abstain" together with number of votes.

For the 2016 Annual General Meeting, the meeting was conducted according to the Company's Articles of Association with no additional agenda, no changes to the agenda order, or no changes in important information without prior notification to shareholders. In addition, the Company assigned DIA Audit Company Limited to ensure that the meeting was conducted with clear and transparency and in accordance with laws and the Company's Articles of Association. There were representatives of DIA Audit Company Limited to observe in the registration and vote counting throughout the meeting.



For director election agenda, TISCO has introduced a Cumulative Voting process, which allows minority shareholders to take part in nominating and electing Independent Directors. To ensure transparency and equitable treatment, shareholders are allowed to cast their votes for individual director.

The Company shall give notification of the shareholders' meeting resolutions to all investors through the SET's information dissemination channel within the same day of the meeting or at least one hour before the opening of the Stock Exchange of Thailand on the next working day. In addition, the Company shall also prepare the minutes of the meeting in which all relevant information, including all clarifications, queries, opinions, and resolutions are recorded and categorized into "For", "Against", and "Abstain" votes. TISCO shall disseminate the above minutes on its website and submit it to the Stock Exchange of Thailand within 14 days from the date of the meeting. The minutes of the meeting will be kept at the office. In addition, TISCO has arranged for a recording of the shareholders' meeting to be available on CD. Shareholders who are interested may request a copy of the CD from Investor Relations.

For the 2016 Annual General Meeting held on April 21, 2016, the Company notified the shareholders' meeting resolutions through the SET's information dissemination channel within the same day of the meeting and disclosed the minutes of the meetings on May 4, 2016, in compliance with the above mentioned timeframe.

Regarding measures taken to prevent conflict of interest, the Company has set the code of conduct for employees to ensure that employees comply with stipulated laws and regulations, conduct their duties with integrity, consider the Company's interests above their own, and refrain from exploiting inside information for their own benefit. Directors, Top Management or top 4 management whose ranks are subsequent to the Top Management, any person holding equivalent position of the fourth ranked management, and Accounting department managers must firstly file with the Company a report on his/her interest or related person's interest in relation to management of the Company upon the appointment and within 3 working days from the date of the change. In addition TISCO has set out rules regarding securities trading by employees, stating that all employees must open trading accounts only with its subsidiary, TISCO Securities Company Limited. Also, employees are required to seek approval from their supervisors and the Compliance Unit before executing trades. Moreover, it also prohibits Management Committee and insiders from trading TISCO's shares 7 days prior to the last working day of the month until 2 days after the financial statements or the summary statements of assets and liabilities of TISCO are published.

Directors, Top Management or top 4 management whose ranks are subsequent to the Top Management, any person holding equivalent position of the fourth ranked management, and Accounting department managers must report their securities holdings in TISCO, as well as the securities holding of their spouses and any minor children, to the Office of Securities and Exchange Commission. This report on securities holding must be filed within 30 days from the date of appointment and within 3 working days from the date of the change. Directors must also notify the Board via the Audit Committee of their shareholdings at the end of each quarter. The Audit Committee reviews director's shareholding and report to the Board for acknowledgement every quarter under Audit Committee's activities.

The above-mentioned persons must file a copy of their report on securities holdings to TISCO within the same date on which such a report is filed to the Office of Securities and Exchange Commission. In addition, Directors and management shall file with TISCO a report on his/her interest or a related person's interest in relation to management of TISCO or the subsidiaries in accordance with the rules, conditions and procedures specified by the Company in compliance with the Securities and Exchange Commission requirement.

TISCO Group has placed great emphasis on managing its business operations effectively under good governance guidelines. TISCO Group has no policy to encourage transactions between related parties or any other transactions that may result in a conflict of interest. Should any such transactions occur, they must be considered thoroughly by the Audit Committee. The Audit Committee shall report and/or propose to the Board of Directors Meeting for approval, as the case may be. The Company shall consider said transactions with the same conditions as those governing normal business transactions. Persons with vested interests shall not be entitled to vote for the approval of said transactions.

### 2. Interest of Stakeholders

TISCO treats all stakeholders fairly in accordance with TISCO Corporate Governance Policy – Section: Rights and Equitable Treatment of Shareholders, and their legal rights, either established by law or through mutual agreements. TISCO continues to develop processes to deliver superior financial products and services in order to meet stakeholders' expectations.

These stakeholders include TISCO's shareholders, employees, customers, business partners, creditors, competitors, and society at large.



# 2.1 Shareholders

In addition to direct benefits resulting from the rights and equitable treatment shareholders received from TISCO, they indirectly gain from the trust created by the fair treatment TISCO has given to other stakeholders. Such mutual trust in turn promotes co-operation between TISCO and its counterparts and is believed to be the key factor in maximizing the shareholders' long term wealth, and providing TISCO with financial stability and sustainability.

# 2.2 Employees

TISCO compensates its employees, permanent or contracted, fairly and they are rewarded based on an equitable performance evaluation system. They are equipped with the required standard of education and professional training, and provided with health care benefits and work place safety.

### 2.3 Customers

TISCO fulfills its contractual commitments to customers by providing professional and practical solution in accordance with the highest standard and code of conduct.

### 2.4 Business Partners and Creditors

TISCO treats its business partners fairly and honestly and honors any conditions agreed by both parties. TISCO's business partner selection policy and procedure are obviously and do not deal any business with them who suspected of taking bribes or corruption in any form.

TISCO also treats creditors fairly and honestly and honors any conditions agreed by both parties. In such business dealings, TISCO promises to abide by the Collective Action Coalition Against Corruption in the Private Sector and Intellectual Property Rights Act.

#### 2.5 Competitors

TISCO operates its business with respect for fair competition and integrity, works within the framework of applicable competition regulations, and refrains from action that may have a negative impact on the financial industry.

#### 2.6 Social and Environment

TISCO recognizes its social responsibility and has continuously undertaken development initiatives to make a better society. Resources and expertise are focused on sustainable issues which are important to stakeholders and TISCO, such as supporting education and financial literacy. Other CSR activities are allocated to social welfare, cultural and environment preservation, which are driven mostly by voluntary staff, and occasionally with customers and business partners, to cultivate their moral values and social conscience.

In addition, TISCO Group provides variety of channels, for instance, TISCO Contact Center, service counters, TISCO Group website, and TISCO dedicated functions. For example, Investor Relations Function is responsible for feedbacks from shareholders and investors community while TISCO HR Help Line is responsible for those from employees. Moreover, Compliance Function has been assigned to receive suggestions, complaints or any other concerns related to TISCO business operation and regulatory matters. Significant issues shall be reported to the Compliance Committee for consideration. The Compliance and Operation Control Committee will preliminary screen the issue before reporting to the Audit Committee in case of critical corporate issues. The Audit Committee will further review, advise and report the issues and/or outcome to the Board of Directors. In addition, in order to protect the rights and privacy of claimants, the company has set clear policies and operational procedures to handle with claims from customers, employees and stakeholders. Comments, complaints or any information given will be protected and kept confidential.

# **Complaint Channels**

**Channel 1** Inform the complaint at TISCO Bank's Head Office or branches through officers or filling

the form and submit to officers.

**Channel 2** Send a letter to the address below:

Compliance Department

TISCO Financial Group Public Company Limited

TISCO Tower, 21st Floor

48/49 North Sathorn Road, Silom, Bangrak, Bangkok, 10500

**Channel 3** Call TISCO Contact Center at 0 2633 6000 or fax the complaint to 0 2633 6800.

Channel 4 Post your complaint on TISCO's website

**Channel 5** TISCO HR Help Line for employee



# 3. Disclosure and Transparency

TISCO believes that its shareholders and other stakeholders are entitled to timely and accurate disclosure of all material information regarding the company, including financial reports, Quarterly Management Discussion and Analysis, and other important non-financial information, either by mandatory requirement or on a voluntary basis.

The disclosure is conducted in Thai and English, through easy access channels including TISCO's website, press conferences, quarterly analyst meetings, sessions with investors, and the information dissemination channels of the Stock Exchange of Thailand and the Security Exchange Commission.

TISCO makes publicly available on its website by the next working day the result of voting during the annual general meeting or extraordinary general meeting for all resolutions.

TISCO prepares reports for submission to relevant authorities and for public dissemination on the basis of equality and simplicity. The Board of Directors shall provide a report indicating the performance of the Company and important business activities over the course of the year to shareholders. Moreover, the Board of Directors is accountable for assessing the Company's internal control system, which is primarily assessed by the Executive Board and reviewed by the Audit Committee. The Board of Directors is also responsible to certify the accuracy of information in financial statements, the Board assigns the Audit Committee to review the financial statements of the Company and its subsidiaries to ensure that they are presented in accordance with generally accepted accounting principles and disclosed in an accurate and transparent manner to allow investors to make informed investment decisions. The Board provides the Statement of the Board of Directors' Responsibility for Financial Statements, while the Audit Committee provides reports on audit issues along with the auditor's report. Reports from the Board, the Audit Committee and the auditor's report are included in the Annual Registration Statement and Annual Report.

TISCO arranges for the disclosure of the names and responsibilities of directors and other committees, the number of meetings, each director's meeting attendance record, their remuneration, profile of directors and management, and other corporate information in the Annual Report and the Company's website.

The Company assigned its Corporate Secretariat Office and Investor Relations Function to represent the Company in communications with shareholders, investors, analysts, credit rating agencies and related regulatory bodies. The Company's information is publicly disseminated for easy access to interested parties through various channels, including reports submitted to the SET, the SEC, and the Company's website under the topic of "Investor Relations". Furthermore, TISCO has set up numerous activities to portray or update the Company's information as well as to provide responses to inquiries from investors such as Quarterly Analyst Meetings, Press Conferences, One-on-One meetings and Meetings with investors, both local and international. The mentioned activities are also participated by senior management. In this respect, the activities arranged in 2016 were as follows;

- 1. 5 Quarterly Analyst Meetings with approximately 60 persons attended each meeting
- 2. 1 Press Conferences with approximately 50 media representatives attended each conference
- 3. 2 SET Opportunity Day, arranged by the Stock Exchange of Thailand, with approximately 40 analysts and investors attended the meeting
- 4. 41 Company Visits and 13 conference calls with investors and equity analysts, both local and foreign
- 5. Meetings with investors, both local and foreign in America, Europe and Asia including the United States, United Kingdom, Japan, and Singapore. The details are as follows;
  - 5.1 11 Investor Conferences; comprising 5 local conferences and 6 international conferences, covering 105 investors attended

For more information, please contact Investor Relations at:

Address : TISCO Tower, 48/2 North Sathorn Road,

Bangrak, Bangkok, 10500

Telephone : 0 2633 6868

Fax : 0 2633 6855

Email : ir@tisco.co.th

Website : www.tisco.co.th

Directors and management shall file with the Company a Report of their Securities Holding in the Company and Report on their Conflict of Interest as details in 4 mentioned below.



### 4. Responsibilities of the Board

The Board of Directors is appointed by the shareholders to take overall responsibility for TISCO. These include directing, approving, and overseeing the implementation of, the group strategy, corporate governance and corporate values. The Board is responsible for selection of a qualified Group CEO and key senior management including oversight of the succession plan. It is also responsible for oversight of the Group CEO and senior management, and bears ultimate responsibilities for TISCO's business, risk strategy, and financial soundness as well as how TISCO organizes and governs itself. The Board is also responsible for annually review vision, mission and corporate value along with the business strategy for achieving the objectives and sustainable growth. In addition, monitoring the implementation of business strategy is the one of the Board's responsibility as well.

With the above responsibilities, TISCO has a policy to select its Board that possess, both as individual board members and collectively, appropriate and diverse experience, relevant competencies and personal qualities, including professionalism, personal integrity, and ability to make independent and analytical inquiry, and understand its business.

#### 4.1 Board Structure

The Board members are selected on the basis of, among other things, knowledge, experience, skill, diversity of expertise, integrity, ability to make independent analytical inquiries, and their understanding of TISCO Group's business environment. TISCO has clearly established the proper structure of the Board as well as Guidelines for Board Composition and Selection Criteria with regard to the proportion of independent directors, management directors, and directors nominated by major shareholders to ensure the appropriateness of the Board's composition. In addition, the term of office of TISCO's directors is 1 year as specified in the Articles of Association, whereby the whole Board of Directors shall be simultaneously elected at the annual general meeting each year. However, the former Board of Directors shall remain in office to conduct the business of the Company as necessary until the new Board of Directors take office.

Recognizing the crucial of their roles and to be in compliance with the Bank of Thailand regulations, directors, managers and person with controlling power are allowed to assume the position of Chairman, executive director, or director with signatory authority in no more than 3 listed companies. Directors and management should avoid other positions or jobs that may lead to conflicts of interest.

The Chairman of the Board of Directors shall be non-executive, and the Chairman of the Board of Directors and the Chairperson of the Audit Committee shall not be a member in any other committees. Moreover, the Board also clearly separates its roles and responsibilities from those of management to ensure a balance of power and authority, and to avoid a situation where a single individual has unfettered power in decision-making. For example, the Chairman of the Board of Directors and the top management shall not be the same person, and their roles and responsibilities must be clearly separated. To achieve high standards of performance, the Board delegates other committees to take on tasks that require in-depth consideration, such as the Executive Board, the Audit Committee, the Nomination and Compensation Committee and Corporate Governance Committee. TISCO assigns the responsibility of Corporate Secretary to take care of the Board's activities, monitoring compliance to the Board's resolution, handling Board Meeting and shareholders' meeting on matters concerning notice, minutes, including other duties as required by related laws and regulations of the governing authorities.

Moreover, to be compliance with the Securities and Exchange Act B.E. 2535, the Company assigned Committees and authorized persons in management (according to the Financial Institution Operation Act, B.E. 2551) to compile reports on their own interests and any involving persons to Corporate Secretary. Once any changes on the information are made, Corporate Secretary is responsible for restoring the data and reporting the changes to Chairman of the Board and Chairperson of the Audit Committee.

### 4.2 Board Self-assessment

In order to improve its performance, the Board of Directors has formulated self-assessment process to assess Board performance and efficiency according to corporate governance best practices. The Board of Directors assigns the Nomination and Compensation Committee to prepare and recommend Board Performance Self-assessment Guidelines for the Board's approval. The Nomination and Compensation Committee then reports the assessment result to the Board for acknowledgment.

Said assessment is essential to assess the appropriateness of the Board's composition and Board performance according to corporate governance best practices. The Board of Directors shall analyze the assessment results, recommendations and remarks from Board members and consider applying according to the Company's business environment and operations.

In 2015, the Nomination and Compensation Committee revised the self-assessment form to be in compliance with the Thai Director Association (IOD) and to be more accurate and suitable for the Company's business, good corporate governance and board's responsibilities. The assessment divided into 6 areas: 1) Board Policy, 2) Board Performance, 3) Board Structure, 4) Board Style, 5) Board Meetings, and 6) Board Members. The aforementioned self-assessment consists of two aspects, which are 1) comparison between usual practice and best practice and 2) efficiency. In the year 2015, the Committee agreed that the Board Performance, Board Structure, Board Members, Board Policy, Board Performance and Board Meetings were up to best practice



standard. As for the efficiency, most Board members give the 'excellent' score to all 6 areas of assessment. Certain areas naming Board Policy and Board Meeting were evaluated as 'satisfied'. Thus, the Committees added comments and suggestions in the assessment so that the Company could take it to consideration for further improvement.

In 2016, the Nomination and Compensation Committee provided the self-assessment divided into 2 forms: whole and individual which approved by the Board of Directors. Then the Corporate Secretary submitted the whole assessment which divided into 6 areas: 1) Board Policy, 2) Board Performance, 3) Board Structure, 4) Board Style, 5) Board Meetings, and 6) Board Members. The aforementioned self-assessment consists of two aspects, which are 1) comparison between usual practice and best practice and 2) efficiency as well as the individual assessment with effective aspect which divided into 3 areas: 1) Board structure and qualifications, 2) Board meeting, and 3) Roles, duties and responsibilities of the board.

Result of the year 2016, the Committee agreed that the Board Performance, Board Structure, Board Members, Board Policy, Board Performance and Board Meetings were up to best practice standard. As for the efficiency, most Board members give the 'excellent' score to all 6 areas of assessment. Certain areas naming Board Policy, Board Performance, and Board Meeting were evaluated as 'satisfied'. Thus, the Committees added comments and suggestions in the assessment so that the Company could take it to consideration for further improvement.

#### 4.3 Remuneration

To ensure that the remuneration policies are set up with transparency, the Board of Directors assigns the Nomination and Compensation Committee to formulate director remuneration policies with clear and transparent criteria. Director remuneration shall reflect their duties and responsibilities. Directors who are assigned with extra work should receive appropriate remuneration for special assignments. The Committee shall propose the remuneration to the Board Meeting and shareholders' meeting for approval. Remuneration for directors should be comparable to general practice in the industry with regard to work experience, expertise, commitment, as well as the contribution or benefit each director brings.

### 4.4 Board and Management Training

When a new director is appointed to the Board, senior management will arrange for an orientation regarding TISCO Group's business operations and past performance to provide clear understanding and enable the director to fully perform his/her duties. The Company shall also provide a copy of the Director Manual and the Corporate Governance Policy and to such director. It is TISCO Group's policy to encourage trainings and educational activities for directors on a regular basis. The Company has subscribed for membership in The Thai Institute of Directors Association for directors in order to keep abreast of news and updates as well as to attend trainings beneficial to a listed company directorship. Training schedules shall be regularly notified to the director in advance.

Details of the Board of Directors and Top Management attending training programs and seminars as of December 31, 2016 are as follows:

Name	Training Program	
1. Ms. Oranuch Apisaksirikul	Thailand Energy Academy	
	Certificate of Thailand Energy Academy (TEA 8)	
	King Prajadhipok's Institute and The Medical Council of Thailand	
	Intermediate certificate Course - Good Governance for Medical Executive Class 5	
2. Prof. Dr. Pranee Tinakorn	IOD Training Program	
	How to Develop a Risk Management Plan	
3. Ms. Patareeya Benjapolchai	IOD Training Program	
	Driving Company Success with IT Governance	
	Other Seminars	
	The Institute of Directors (UK) Annual Convention 2016 "Thriving in a Changing World"	
4. Prof. Dr. Teerana Bhongmakapat	erana Bhongmakapat IOD Training Program	
	Driving Company Success with IT Governance	
	Federation of Accounting Professions	
	Audit Committee Forum 2016 "New Auditor's Report: What's in it for you?"	
5. Mr. Takashi Kurome	IOD Training Program	
	Director Certification Program	



In addition, board members and top managements attended training programs related to the roles and responsibilities of directors, and also further their skills and knowledge in seminars or training programs which presented in Attachment 1.

# 4.5 Group Chief Executive Performance Assessment

The Board of Directors assigns the Nomination and Compensation Committee to prepare and recommend the Group Chief Executive Performance Assessment Guidelines for the Board's approval. The Nomination and Compensation Committee shall arrange the meeting(s) between the Board and Management in absence of the Top Management at least once a year prior to his/her annual performance Assessment. The Nomination and Compensation Committee then reports the assessment result to the Board Meeting. The assessment shall be divided into 2 main parts: Financial KPI and Non-Financial KPI. The set KPI is aligning with Company Vision Mission and short-term & long-term goal of the Company in considering the business situation and environment.

To ensure the most effectiveness on the assessment, the Nomination and Compensation Committee will arrange the meeting(s) between the Board and Management of TISCO Group, in absence of the Top Management at least once a year prior to his/her annual performance Assessment. In addition, for the performance assessment of TISCO Group's Chief Executive the assessment will take into the consideration the assessment result from sub-committees, namely the Audit Committee and the Corporate Governance Committee, and together with the assessment from the Nomination and Compensation Committee. The assessment result will be reported in the Board of Directors' Meeting.

#### 4.6 Succession Planning

To ensure stability and continuity of TISCO Group business operations, successor of all key positions has been determined. The Board of Directors assigns the Nomination and Compensation Committee to oversee the preparation of Top Management's succession plan. Said plan shall be regularly reviewed as appropriate. For other senior management positions, Top Management and Human Resources Function shall review and evaluate the successors for the Nomination and Compensation Committee's approval by considering factors that is qualification, knowledge, ability, experience, and evaluation of qualified management for successor in each position.

# 5. Integrity and Ethics

A reputation for integrity has been a cornerstone of TISCO's business since its inception. This provides confidence to all stakeholders that TISCO and its employees are performing and behaving consistently to the highest standards. They are guided by a set of values, such as compassion, dependability, honesty, loyalty, maturity, objectivity, respect, trust and professionalism. Integrity is TISCO's fundamental requirement in choosing and retaining its employees.

The members of the Board of Directors and employees of TISCO including the Group CEO and senior management also strive to maintain the highest standards of ethical conduct including:

- a) Compliance with applicable laws and regulations.
- b) Conflict of interest must be declared and appropriate arrangements made to ensure that those with a material interest are not involved in the decision-making process.
- c) Improper payments of any kind are prohibited; similarly no gift whose value is material and which may be interpreted as a form of inducement should be accepted or offered by TISCO's employees.
- d) Ethical issues must be dealt with in an efficient and transparent manner.

# **Anti-Corruption Policy**

In 2011, the Board of Directors approved to set up 'TISCO Group Anti-Corruption Policy', with an aim to enhance integrity and ethically business operation within TISCO group. Aside from the policy which is set up as business conduct guidance, the company has, over the year, consistently supported and participated in numerous anti-corruption activities. On October 8, 2013, TISCO was among the CAC member companies, certified as allies of the Thailand's Private Sector Collective Action Coalition Against Corruption and also renewed the above membership after completion of the first three-year term on August 16, 2016. For many years, the company has continuously support the activities held by the coalition e.g. communicating the anti-corruption policy in companywide, participating in the anti-corruption walk rally on "Anti-Corruption Day 2016" on September 11, 2016 at Royal Plaza (Sanam Luang).

For several times, TISCO Management has been invited to be key speakers in notable talks as well as taking part in numerous corporate governance supporting activities such as in 2016 being a keynote speaker of "CAC Company Visit" by the Thai Listed Companies Association and IOD for studying the anti-corruption policy and guideline by operating business with social responsibilities and good corporate governance.



#### 9.2 Other Committees

To optimize the efficiency of its corporate governance and achieve high standards of performance, the Board of Directors delegates committees to take on tasks that require detailed review or in-depth consideration. Such committees as the Executive Board, the Audit Committee, the Nomination and Compensation Committee, and others if necessary, are entitled to make decisions on behalf of the Board of Directors or submit recommendations for consideration, depending on the committee's specific charter. The structure of each committee shall be determined by the size of business, the scope of operation, the composition of the committee, the experience and expertise of each director, and in compliance with the Principles of Good Corporate Governance. The scope of authority given to other committees shall exclude approval for conducting transactions in which the committee member has or may have conflict of interest.

The Board of Directors is accountable for clearly defining and separating the roles and responsibilities of the Board of Directors, the Audit Committee, the Nomination and Compensation Committee, the Corporate Governance Committee and the Executive Board as detailed below. (Detail of Management Structure is described under Section 8.1.)

#### **Executive Board**

The Executive Board is authorized to act in operational matters that require in depth consideration in policy, procedural, human resources and administrative issues, which includes among other things, making recommendations to the Board on matters of budget allocation. The Executive Board also handles matters that, in ordinary circumstances would require Board review, but due to a particular circumstance needs immediate attention. This is usually relevant to urgent matters, which arise during the period between full Board Meetings. The Executive Board may also appoint and supervise other committees for specific operations in order to improve TISCO Group's efficiency.

Currently, the Executive Board, consisting of four Executives Directors, are Ms. Oranuch Apisaksirikul (Chairperson of the Executive Board), Mr. Suthas Ruangmanamongkol and Mr. Takashi Kurome and Mr.Chi-Hao Sun (Mr. Howard Sun).

# **Audit Committee**

TISCO Audit Committee provides an independent oversight and review of financial reports, internal controls and audits, and compliance of TISCO Group business activities to internal policies and related laws and regulations. It also ensures transparency and completeness of disclosure and is responsible for ensuring independent checks and balances to produce financial statements that fairly present and make timely disclosures to investors. The Audit Committee engages an independent auditor of TISCO to audit the financial statements prepared by management and issue an opinion that such statements are fairly stated in accordance with recognized accounting principles, as well as to oversee the relationship with the external auditor.

The subsidiary companies may set up their own Audit Committees according to regulatory requirements. To ensure adoption and implementation of responsibilities as defined by the TISCO Audit Committee, the Audit Committees of subsidiary companies, where applicable, must report to TISCO Audit Committee under the Guidelines on Consolidated Supervision of the Bank of Thailand.

The Audit Committee is appointed by the Board of Directors. Currently, the Audit Committee, consisting of three Independent Directors, namely Assoc. Prof. Angkarat Priebjrivat, Chairperson of the Audit Committee, Ms. Patreeya Benjapolchai and Prof Dr. Teerana Bhongmalapat. All members of the Audit Committee have sufficient knowledge and experience to review the trustworthiness of financial statements. Details of their experiences in financial statement are in Attachment 1.

# Nomination and Compensation Committee

The Nomination and Compensation Committee is charged with the responsibility of identifying qualified candidates for directorships, executive and advisor(s) to the Board and/or committees whose functions, responsibilities and authorities are directly given by the Board. The Committee ensures that only the most competent individuals, who can contribute to the institution and discharge their responsibilities in the interests of all shareholders, are appointed. The candidate shall be fit and proper for the office and shall be the best and most qualified candidate nominated for the office, taking into account the candidate's track record, age, experience, capabilities and other relevant factors. The Committee also ensures that the remuneration of directors is appropriate, with regard to their responsibilities and commitment. Directors who are assigned with extra work should receive additional compensation. In addition, the Committee reviews and recommends remuneration and benefit policy for the Board, advisors and TISCO Group's employees with clear and transparent criteria. The performance assessment criteria for Board members and TISCO Group's employees for annual remuneration review should be devised by the Committee, taking into account their responsibilities and risks as well as enhancement of long-term shareholder value. Moreover, the Nomination and Compensation Committee is in charge of conducting performance assessments of TISCO's Group Chief Executive and presenting the result to the Board of Directors for approval, reviewing and approval of promotion, compensation and other benefits of TISCO's Group Chief Executive, including reviewing proposals on appointment, assessments, promotions, compensations and benefits of the members of the Management Committee and one further level down.



The Nomination and Compensation Committee is appointed by the Board of Directors. Currently, the Nomination and Compensation Committee, consisting of three Directors, namely Prof. Dr. Pranee Tinakorn, Chairperson of the Nomination and Compensation Committee, Mr. Hon Kit Shing (Alexander H. Shing) and Mr.Sathit Aungmanee.

### Corporate Governance Committee

TISCO Corporate Governance Committee establishes Corporate Governance Policy and Code of Conduct, oversees the practices of the Board of Directors, Board committees, and management in compliance with the Corporate Governance Policy, Code of Conduct, and related laws and regulations.

The Corporate Governance Committee is appointed by the Board of Directors. Currently, the Corporate Governance Committee, consisting of three Directors, namely Ms. Patareeya Benjapolchai, Chairperson of the Corporate Governance Committee Mr.Sathit Aungmanee and Ms. Panada Kanokwat.

#### Specific-Area Committee of TISCO Financial Group

- The Risk Management Committee comprises senior management of key business and control areas of TISCO Group. It
  is appointed by TISCO Executive Board to determine overall risk management policies, risk limits and strategies of the
  group.
  - TISCO Risk Management Committee proposes risk management policies and strategies, as well as reports risk monitoring results to TISCO Executive Board and TISCO Board regularly.
- <u>TISCO Management Committee</u> comprises senior management of key business and control areas of TISCO Group appointed by Nomination and Compensation Committee with the proposal from the Group CEO and ratified by the Board of Directors. The Management Committee is responsible to formulate TISCO Group's business strategy, financial goals, business plan, including annual budget, and ensure that operations are in accordance that with strategies and business plan, and are in compliance with Corporate Governance Policy and related regulations.
- The Compliance and Operation Control Committee is appointed by Group CEO to review operational productivity, risks, and control activities, to ensure an optimal level of operations that promotes both operating efficiency and adequate risk controls.
  - TISCO Compliance & Operation Control Committee ensures that TISCO complies with related laws and regulations and effective internal controls across TISCO Group, reviews and determines mitigation plans and actions in response to significant operational risk incidents.
- <u>The Information Technology Committee</u> is appointed by the Group CEO to determine IT strategies and platforms for the group. It also ensures smooth and effective central IT and operating infrastructures including core servers, application architecture, MIS, building and office-related infrastructure and equipment. In addition, the Committee reviews IT capital expenditure and ensures sound IT and infrastructure security policy within TISCO Group.
- <u>TISCO Human Resources Committee</u> is appointed by Group CEO to review and determine organization structure and job structure, human resources policies and guidelines, succession and talent management, performance evaluation, job promotions and remuneration of TISCO Group.

# Specific-Area Committee of TISCO Bank and other subsidiaries

- The Risk Management Committee of TISCO Bank is responsible for controlling and monitoring the adoption of TISCO Financial Group's risk management policy to ensure effective managements in the bank's various business units. TISCO Bank Risk Management Committee reports to TISCO Risk Management Committee under the Guidelines on Consolidated Supervision of the Bank of Thailand.
  - The Enterprise Risk Management and Risk Research functions support the committee in assessing and monitoring bank risks at the portfolio level, under the guidelines and limits approved by the Risk Management Committee. It regularly reports on risk positions to the Risk Management Committee and relevant business lines, and performs risks analyses of new businesses.
- The Credit Committee of TISCO Bank and other credit-granting subsidiaries and the Problem Loan Committee of TISCO Bank are responsible for setting up credit granting criteria and controlling loan approval procedures at the transaction level to ensure comprehensive monitoring and control of credit risk. The Credit Control business line supports the committees in assessing and controlling the credit approval process of each transaction. In addition, the Internal audit function regularly reviews compliance to the credit approval guidelines and procedures.



# 9.3 Directors, Independent Directors and Management Selection Guidelines

# 9.3.1 Director and Independent Director Nomination

The Nomination and Compensation Committee shall, upon contemplating Company's need and good corporate governance, identify and propose qualified nominees, with knowledge, experiences, sufficient understanding of banking and finance including securities business, economics, law or any other fields deem appropriate. The Nomination and Compensation Committee shall consider the recommendation from minority shareholders on the nomination of directors or independent directors according to the Company's criteria as specified under Section 9.1.1

The Nomination and Compensation Committee shall recommend the Board to consider the appointment of new director and/or independent director for replacement of any vacancy occurring otherwise than by rotation, or propose the shareholders the election of directors to replace those who retire by rotation or appointment of additional directors and/or independent director. The election, appointment and removal criteria are as follows:

- 1. The shareholders shall, from time to time, by resolution of a general meeting of shareholders, determine the number of directors, which shall not be less than five, provided that not less than one half of the directors must domicile in Thailand. In addition, the number of directors who are persons of Thai Nationality shall be in compliance with related law.
- 2. The general meeting of shareholders shall elect directors on the following criteria and procedures:
  - (1) Each shareholder shall have a number of votes equal to the number of shares multiplied by the number of the directors to be elected.
  - (2) Each shareholder may exercise all the votes he or she has under (1) to elect one or several persons as director or directors. If several persons are to be elected as directors, the shareholder may allot his or her votes to any person in any number.
  - (3) The candidates shall be ranked in descending order from the highest number of votes received to the lowest, and shall be elected as directors in that order until all of the director positions are filled. In case that number of votes for candidates are tied and would otherwise cause the number of directors to be exceeded, the remaining elections shall be made by drawing lots.
- 3. At the general meeting of shareholders of each calendar year, the whole board of directors shall be simultaneously elected. However, the former board of directors shall remain in office to conduct the business of the company for the time being, as necessary, until the new board of directors takes office. Retired directors are eligible for re-election.
- 4. A director can be elected or removed only by the shareholders at a general meeting. A Board vacancy occurring for any reason other than rotation or retirement may be filled up by the remaining directors, unless, the term of the original director is less than two months. For the purpose thereof, the resolution of the appointment of new directors shall be valid with the vote of not less than three-fourths of the number of remaining directors. However, any person so appointed shall hold office only for the remainder of the term of the director to whom he has succeeded. If a general meeting of the shareholders removes a director, and appoints another person in his place, the person so appointed shall hold office only for the remainder of the term of the director so removed.
- 5. A general meeting of shareholders may resolve to remove a director before expiration of office with the votes of not less than three-fourths of the number of shareholders who attend the meeting and have right to vote. Such a motion must also represent an agreed number of shares equal to or not less than half of the total shares held by the shareholders who attend the meeting and have right to vote.

In terms of balance of power, it was determined to be in the Company's interest to have more non-executive directors than executive directors whereby directors who are representative of shareholders shall be determined based on proportion of their shareholding.

# 9.3.2 Management Selection

The Nomination and Compensation Committee shall identify and propose qualified nominees with necessary expertise to be appointed as Top Management to the Board. The prerequisites in selection should generally include consideration on the candidates' character, technical competence, and employment experience in the financial services field. The successful candidate should share the board's operating philosophy and vision of the Company's future in order to ensure that the institution's goals are met. It is important that mutual trust and a close working relationship are established. The Nomination and Compensation Committee shall recommend qualified candidates to the Board of Directors for approval.

For other senior executive positions, Top Management shall identify and propose qualified nominees for the Nomination and Compensation Committee's consideration and further recommendation to the Executive Board for approval.



# 9.3.3 Qualifications of Independent Director

The following are the qualifications of an Independent Director set up in accordance with the TISCO's Corporate Governance Policy, which are stricter than those specified by the Capital Market Supervisory Board and the Bank of Thailand:

- 1. Holding not exceeding 0.50 per cent of the total number of voting rights of the Company, its parent company, subsidiary companies, associated companies or juristic person which may have conflicts of interest, including the shares held by related persons of the independent director.
- 2. Neither being nor having been an executive director, employee, staff, or advisor who receives salary, or a controlling person of the Company, its parent company, subsidiary companies, associated companies, or juristic person who may have conflicts of interest unless the foregoing status has ended not less than 2 years.
- 3. Not being a person related by blood or registration under laws, such as father, mother, spouse, sibling, and son/daughter, including spouse of the son/daughter, management, major shareholders, controlling persons, or persons to be nominated as management or controlling persons of the Company or its subsidiary companies.
- 4. Not having any business relationship, as defined by the Capital Market Supervisory Board, with the Company, its parent company, subsidiary companies, associated companies or any juristic persons who may have a conflict of interest that could be barrier to independent judgment; or not being existing or previous major shareholder, director other than independent director or management of the stakeholders of the Company, subsidiary companies, associated companies or any juristic persons who may have a conflict of interest unless the foregoing relationship has ended not less than 2 years.
- 5. Neither being nor having been an auditor of the Company, its parent company, subsidiary companies, associated companies or juristic persons who may have conflicts of interest, and not being a major shareholder, non-independent director, executive or partner of an audit firm which employs auditors of the Company, its parent company, subsidiary companies, associated companies or juristic person who may have conflicts of interest unless the foregoing status has ended not less than 2 years.
- 6. Neither being nor having been any professional advisor including legal advisor or financial advisor who receives an annual service fee exceeding two million baht from the Company, its parent company, subsidiary companies, associated companies or juristic person who may have conflicts of interest, and neither being nor having been a major shareholder, non-independent director, executive or partner of the professional advisor unless the foregoing status has ended not less than 2 years.
- 7. Not being a director who has been appointed as a representative of the Company's director, major shareholder or shareholders who are related to the Company's major shareholder.
- 8. Not undertaking any business in the same nature and in competition to the business of the Company or its subsidiary companies or not being a significant partner in a partnership or being an executive director, employee, staff, advisor who receives salary or holding shares exceeding one per cent of the total number of shares with voting rights of other company which undertakes business in the same nature and in competition to the business of the Company or its subsidiary companies.
- 9. Not having any characteristics which make him/her incapable of expressing independent opinions with regard to the

#### 9.3.4 Direct or indirect business relationship or being provider of any professional service by Independent director over the past accounting period

- None -

#### 9.4 **Corporate Governance of Subsidiary Companies and Joint Companies**

The Company, the parent company of TISCO Group, oversees, monitors and controls business operations of all subsidiary companies to ensure that all companies in TISCO Group operate under the same standard to maximize shareholders' benefit. The corporate governance, risk management, business development, compliance and corporate support functions are centralized at the Company. Subsidiary companies function as strategic business unit, responsible for marketing & customer relationship, and transaction processing & credit control activities. Details on management structure are as shown on page 8-2.

According to the Notification of Capital Market Supervisory Board No. Tor Chor 4/2009, Application for and Approval of Offer for Sale of Newly Issued Shares (No.2)



The Board structure is comprised of 4 boards/committees: (1) Board of Directors, (2) Executive Board, (3) Audit Committee and (4) Nomination and Compensation Committee. In addition, in 2010, the Company transferred certain Management Committee and management supervising important functions within TISCO Group from subsidiary companies to be employed under the Company. The Company seconded those management to the same subsidiary companies for the same responsibilities on full time basis. This is to ensure that they shall devote their time to effectively manage subsidiary companies under TISCO Group strategy and plan approved by the Board of Directors.

To ensure coherent adoption of Corporate Governance across all subsidiary companies in TISCO Group<sup>2</sup>, roles and responsibility of the Directors and the Management who the Company seconded to manage the subsidiary companies has been clearly set. There are follow-ups procedures set to subsidiaries to ensure their promptly disclosure of any important information in accordance with relevant laws and regulations and to ensure that the subsidiaries are sufficient and appropriate internal control system, including monitoring Directors and the Managements to fulfill their duties and responsibilities according to the governed law and regulations. As stated, the Board of Directors has delegated its monitoring and supervising roles to certain Management and sub-committees. Details on scope of authorities, duties and responsibilities of Sub-Committees are as shown in subtopic 8.1 and 9.2. For subsidiary companies' related party transaction with related parties, significant acquisitions or dispositions of assets, or other significant transactions of subsidiary companies, i.e. termination of subsidiary companies, capital share increase or reduction must be approved by the Board of Directors or in the Shareholders' Meetings prior to conducting the transactions. Over the period, the Company has strictly followed Regulations of Stock Exchange of Thailand, Notification of the Securities and Exchange Commission, and relevant Notification of Capital Market Supervisory Board regarding any related party transactions and any transaction that may cause conflicts of interest.

### 9.4.1 Roles and Responsibilities of the Board

Key roles of the Board of Directors are divided into 2 areas: Performance roles, and Compliance roles. This illustrates that the Board of Directors not only places great emphasis on overseeing the Company's policy and strategic planning, but that it is also responsible for monitoring the Company's operations to ensure that key policies are implemented effectively and efficiently and in accordance with all laws, rules and regulations as well as upholding the highest ethical standards.

# (1) Performance roles of the Board – Strategy and policy formulation

The Board oversees the development of a long-term strategic plan, which reflects the Board's general business philosophy and vision for the future of the Company. Short-term business plans should outline specific and measurable targets that management adheres to and that are evaluated at regular intervals. The Board approves a business plan as a guideline for staff and annual budgets prepared by the management. The business plan also includes key performance indicators and business targets wherein variation from these targets is regularly measured and analyzed. In addition, business performance analysis prepared by management is regularly reported to the Board to provide updates on progress and achievement of targets. Timely performance monitoring and assessment helps the Company identify significant deviations of results from predefined business plans in order to perform corrective actions promptly.

The Board determines the operational policies designed to regulate areas of fiduciary and insider activities, human resource management, financial disclosure, auditing and investments that are consistent with TISCO Group's long-term and short-term strategic plans. By approving the implementation of such policies and procedures developed by management, the Board defines what practices are acceptable and in line with the overall business philosophy of the institution. Policies should be devised to assist management in determining what actions to take in various situations, limiting unnecessary errors resulting from ill-informed judgments.

All major activities of TISCO Group are to be regulated by policy which shall be flexible. When required, they should extend to cover new or improved practices and adapt to changing business conditions. Having clearly written policies prevents miscommunication. Newly introduced activities should not be undertaken without proper implementation of policy. The Board should specify appropriate procedures in monitoring and reporting risk activity.

In implementing policies, clear standards of performance are communicated through all levels of the Company, providing a single, authoritative source of reference. The Board also establishes the norm of periodically reviewing policies and revising such policies as necessary to ensure that they remain consistent with the institution's long and short term strategic plans.

TISCO Group has placed great emphasis on managing its business operations effectively under good governance guidelines. TISCO Group has no policy to encourage transactions between related parties or any other transactions that may result in a conflict of interest. Should any such transactions occur, they must be considered thoroughly by the Audit Committee. The Audit Committee shall report and/or propose to the Board of Directors Meeting for approval, as the case may be. The Company shall consider said transactions with the same conditions as those governing normal business transactions. Persons with vested interests

<sup>&</sup>lt;sup>2</sup> According to the Notification of Capital Market Supervisory Board Re: Application for and Approval of Offer for Sale of Newly Issued Shares



shall not be entitled to vote for the approval of said transactions.

### (2) Compliance roles of the Board – Supervising, Monitoring, and Accountability

Although the Board delegates a substantial part of its administrative function including day-to-day operations to a full-time management team of executives, in fulfilling its compliance roles, the Board is responsible for monitoring the Company's operations. The Board must be continually aware of the institution's operating environment. Directors are to be well informed of internal and external factors affecting the institution, including business environments, legal and regulatory frameworks. Directors also be aware of the potential liabilities imposed on them by law or regulations and ensure that the Company has appropriate policies and procedures in place to maintain compliance with them. Directors should also be aware and keep themselves updated on local, regional, national, and international financial trends and any statutory and regulatory changes affecting the Company.

The primary mechanism for overseeing TISCO Group's operations is regularly reported to the Board from the management containing relevant information regarding financial performance, management of the loan portfolio, liquidity risk, market risk, investment, assets and liabilities, and compliance. The Board shall carefully review reports and be aware of any warning signs of deteriorating performance, increased risk, abuse of power within the management, problems with internal control systems, compliance issues or issues relating to the accuracy and reliability of the reports.

In addition to providing the reports noted above, management should regularly brief the Board on the business environment, market trends, industry benchmarks, regulatory changes and macro-economic indicators. Management should be expected to promptly alert the Board of any competitive threats, business opportunities and changes within the industry, regulatory procedures that may impact the institution or information which would assist the Board in strategic planning, setting policy, or monitoring operations or business performance.

On the Board's role in supervising risk management, the Board ensures that management has identified potential risks and has established an adequate risk management process to assist in identification, measurement, monitoring and control of various categories of risk commonly encountered by financial institutions. It is the responsibility of the Board to approve and periodically review TISCO Group's risk management strategies that are ultimately implemented by management.

TISCO Group needs to comply with a large number of regulatory requirements, including various reporting obligations. It is the responsibility of the Board to establish and maintain rigorous internal controls to ensure that TISCO Group complies with all relevant laws and regulations and to highlight potential or actual breaches if and when they occur.

### 9.5 Control of Internal Information

TISCO Group's compliance manual acts as a set of guidelines to help employees perform their duties fairly and honestly, comply with applicable laws and regulations, avoid conflicts of interest, and not seek to benefit from insider information. Business guidelines, regulations, and the code of conduct have all been compiled to create the Company's compliance manual. With respect to TISCO Group's regulations governing employee securities trading, the Group requires management and employees to open trading accounts with TISCO Securities, its subsidiary. In this regard, he or she must, however the case may be, report their transaction to the Compliance function. Furthermore, the Group also prohibits senior management and insiders from trading the Company's shares within 7 working days before last day of the month until 2 days after the Company's monthly financial statements or concise assets and liabilities statement (C.B 1.1) are published. Penalties shall be imposed for any breaches.

### 9.6 Auditor's Fee

# 9.6.1 Audit Fee

The Company and its subsidiaries for the year 2016 amounting of 7,600,000 Baht to EY Office Limited.

# 9.6.2 Non Audit Fee

The Company paid non-audit fees in 2016 amounted of 1,050,000 Baht to EY Office Limited. These fees were for special audit under the requirement of the Bank of Thailand.

# 9.7 Compliance with Related Corporate Governance Practices

# 9.7.1 Business Ethics

TISCO Group has introduced a code of business ethics into the compliance manual and has established an Employee Code of Conduct to assist employees in performing their duties with integrity and fairness. The Corporate Governance Guidelines are displayed on the intranet system, "mytisco" for the management and employees at all level to follow. Additionally, in order to ensure honest and fair performance of the management and employees with regard to TISCO Bank, stakeholders and the public, TISCO Bank requires compliance with these regulations, and will impose serious penalties for any violations. The Compliance Function is charged with monitoring performance in accordance with the code of business ethics. A summary of TISCO Bank's code of business ethics is as follows:



Honest and fair conduct	Employees shall conduct their duties with honesty and fairness and refrain from exploiting their position for their own benefit or that of any particular group, or committing any dishonest action that may damage TISCO or customers.
2. Prudence	TISCO Group shall ensure that the business has been operated with prudence and due professional care that a prudent and competent expert would exercise under a given set of circumstances. TISCO Group employees must ensure that they have operated the business with prudent business practice at all time.
3. Legal and regulatory compliance	Employees shall comply with applicable laws and regulations, and refrain from assisting others to violate any laws, regulations, or ethical principles. Employees shall make an effort to learn, understand, and monitor changes to relevant laws and regulations, as well as keep up to date with their professional code of conduct.
4. Record keeping and reporting duties	TISCO Group's financial and other record keeping must be accurate and complete. TISCO Group shall not withhold any information from appointed auditors or other supervisory agencies, and shall disclose information required to evaluate the accuracy of financial statements and the integrity of TISCO Group's operations.
5. Duty of confidentiality towards TISCO and customers	Confidentiality towards TISCO and customers is fundamental to TISCO Group's business operations. Employees must protect all "Proprietary Information" they receive, whether or not such information is related to them, including financial information pertaining to TISCO. Customer transactions and activities within TISCO are deemed confidential and shall not be exploited for any employee's own benefit, nor be disclosed to any other party who is not authorized to receive such information. This obligation continues to apply after employment ends.  To protect the privacy of fellow employees, employees must maintain the confidentiality of their personal information.
6. Conflict of interest	Employees shall concentrate on their responsibilities to TISCO regardless of personal interest. Their business decisions shall be made to ensure maximum benefit for TISCO and its clients.
	Employees shall protect the interest of TISCO, as well as avoid the appearance of conflict of interest. Employees should not personally pursue business opportunities that would otherwise be available to TISCO as a reasonable business opportunity.
	Employees should avoid situations or arrangements in which employees are or could be perceived as competing with TISCO.
	Employees are not allowed to receive any benefits such as cash or gifts related to their involvement in situations or activities that lead or appear to lead to a conflict of interest between employees and TISCO or clients.
7. Political support	According to the rules laid down by TISCO Group, donations to political parties or political candidates including payments to government officials, is prohibited.
8. Customer Complaints	TISCO is committed to resolving and reporting the result of customer complaints using the highest standards and best practice procedures. All complaints shall be submitted to the responsible persons and should be resolved as soon as possible. A contact center is open 24 hours a day to receive complaints and other inquiries from customers.
9. Advertisement and Sales Literature	TISCO offers products and services that meet customers' needs, and discloses details and conditions for their understanding and clearness. TISCO realizes the importance of customers' rights and strictly complies with related rules and regulations.
10. Anti-Corruption	TISCO implements a zero-tolerance policy against corruption. TISCO Directors, management and employees are prohibited from receiving or offering bribes in any form and in all activities under the company's control. TISCO also ensures



	that charitable contributions, sponsorships, gifts, hospitality and other expenses, are transparent and will not be for the purpose of attempting to influence the recipient, whether government or private, into an improper exercise of functions, duties or judgment.
11. Environment, Health and Safety	TISCO complies with all applicable laws and relevant industry standards of practice concerning protection of health and safety of its employees in the work place and other persons affected by its business activities and the prevention of environmental pollution. TISCO is committed to continual improvement of Environment, Health and Safety management practices.
12. Respecting Human Rights	TISCO operates its business by strictly respecting human rights principles and believes that a successful business must operate with ethics and humanity, with everyone entitled to full equality.
13. Protecting TISCO's Property	In order to operate in an efficient and cost-effective manner, employees should properly maintain, protect from theft and waste, and use TISCO's property in an appropriate manner and for legitimate business purposes.
14. Copyright and Intellectual Property	TISCO respects and awares not to infringe any Copyright and Intellectual Property Right. Employees have duty to protect TISCO's intellectual properties from use or disseminate without permission as well as to respect the right of the Copyright's and the Intellectual Property's owner.
15. Strong Work Ethic	Employees must work full time for TISCO and show a high level of dedication to TISCO, feel personally responsible for their own job performance, be punctual, perform to the best of their ability, care about the quality of their work, respect their peers, and help a team meet its goal.
16. Outside Employment or Activities	Employees must not engage in any outside employment, business or activities, which create a real or an apparent conflict of interest or interference with TISCO's assigned duties, or in conflict with TISCO's hours of employment.  After normal working hours, full-time employees should not engage in any business, work or paid-activities, which may have a detrimental effect on their working performance with TISCO.
17. Care with External Relationships	To maintain a good relationship with the public, employees should take special care in dealing with the media, government officials and community groups.
18. Reporting Illegal or Unethical Behavior or Retaliatory Action	Employees have the responsibility to seek appropriate guidance regarding their actions when necessary and to report violations of laws, rules, and regulations that apply to our business, as well as violations of this Code of Conduct and other TISCO policies, to the extent that they know any violation has occurred. By reporting the misconduct, employees promote the ethical culture at TISCO.  TISCO has also set up a whistle-blowing procedure to receive reports of illegal or
	unethical behavior or retaliatory action from any person, both internally and externally. Reporter could report through the provided channel such as Official Website and an assigned e-mail address.
	TISCO is committed to ensuring confidentiality and protecting any person from retaliation who reports in good faith illegal or unethical behavior.
19. Disciplinary Action	Actions, which violate or appear to violate the code of conduct, will be investigated and processed according to disciplinary guidelines of TISCO. The facts that a particular action by any employee is not mentioned in the Code of Conduct and other guidelines do not prevent it from being unacceptable or discreditable, and therefore, the employee can be liable for disciplinary action.

TISCO is required to review the Corporate Governance Policy on an annual basis. In 2016, the Corporate Governance Committee has reviewed and improved it in line with the Corporate Governance Report of Thai Listed Companies and other related



regulations to implement and deploy as appropriate. And also explain the reason if the company can not comply with such a principle as the following details.

1.	The Board of Directors have a term limit of nine years or less for independent directors	The Board of Directors defines the qualification of independent director in accordance with the announcement of the Bank of Thailand without imposing a further limitation on term of independent director to preserve a continuous tenure of independent directors who are indispensable for supporting the Board of Directors' duties to achieve its objectives.
2.	The shareholding structure is easy to identify beneficial owners	The Company's securities are traded in the Stock Exchange of Thailand and some major shareholders of the Company are foreign institution investors holding shares through custodians, hence the identity of beneficial owners is beyond the Company's capacity to identify.
3.	The Company disclose CEO's compensation	The Group Chief Executive is a member of the Company's Management Committee and the compensation of the Group Chief Executive is included in the disclosure of total remuneration of management.



# 10. Corporate Social Responsibility

TISCO Group has placed great importance on doing business responsibly by formulating sustainability strategy elaborately in economic, society, environment and governance for the sustainable development of business and society at large, as disclosed in part 2 under the topic Corporate Social Responsibility. In 2016, TISCO Group received the Certificate of ESG 100 Company for two consecutive years from Thaipat Institute as 1 of 100 listed companies in Thailand with the outstanding performance in term of governance, society and environment.

### 10.1 Economic

Over the past 47 years, TISCO Group has been growing consistently with the sustainable development strategy driving behind. Even in the economic volatility situation, the satisfied profit has been generated under holding company management which is flexible and beneficial to business and customer base expansion including IT development to maintain our position as "Top Advisory House" that offers integrated financial services.

In 2016, TISCO Group strengthened its retail business by signing the contract for the transfer of retail banking business from Standard Chartered Bank (Thai) Public Company Limited to substantially increase customer base, franchise expansion, retail distribution channels, and more complete product lines. To create a common understanding on this matter, TISCO Group has prepared the comprehensive communication plan for the customers with the convenient contact channels and 24×7 Contact Center. In addition, another business expansion was microfinance business under TISCO Group called "Somwang Ngern Sang Dai" that has been expanded its branch network nationwide to enhance customers' convenience in accessing formal financial service for entrepreneurship. In the meantime, Somwang branch team also encouraged financial guidance in the communities through the program under the theme "Smart Saving, Smart Spending", focusing on household financial planning, appropriate saving, shark loan awareness, spending discipline as well as loan awareness. The program is part of financial discipline strengthening for overall society that also helps improve the quality of people who are TISCO potential customers. By the year 2016, the financial trainings were held 123 times in 60 provinces and covered 24,150 people, mostly local government officials, merchants, and farmers. After each training session, the appropriate measurable questionnaire was conducted by 74% of participants with the result shown all corrects for 90%.

In addition, to benefit every customer group: retail, corporate, and institution, TISCO Group has innovatively developed new financial products based on their risk profile, for example the launch of "TISCO My Link", a flexible investment-linked policy allowing customers to manage their investments with the prospect of earning higher returns as well as choose their desired level of protection. TISCO Group and Thaipat Institute, as the fund manager and one of the six co-founder, actively promoted "Philanthropic Investment Fund" a new dimension of investment for two consecutive years. The fund selectively invested in the Stock Exchange of Thailand's ESG 100 listed companies with the propose to bring its return to sustain CSR projects contributing to the increasing business value for customers and shareholders in the long term.

# 10.2 Social

As the proficient and capable manpower is the key factor toward the sustainable development, human resource investment has been placed important by TISCO through corporate value communication and learning development program via Learning Management System (LMS) i.e. financial planning, investment, debts management, retirement planning, to increase fundamental business and financial knowledge of TISCO staffs equally both in headquarters and branches. As the goal to be happy organization, TISCO Group applied the standard questionnaire internationally accredited by Aon Hewitt (Thailand) and Sasin Graduate Institute of Chulalongkorn University to evaluate their employee happiness. In 2016, TISCO Group accomplished the consideration of hiring disabled people for 20 positions according to Article 35 instead of pay a contribution to the fund in accordance with Article 34. The employment will begin in 2017 through the Thai Red Cross nationwide in collaboration with the Thai Bankers' Association.

Above all, community development participation is also one of the company's missions to achieve along with business. Thus, we integrated the normal operation in the form of activities to 3 major areas: 1) Educational Development - providing annual scholarships to needy students nationwide through TISCO Foundation for Charity. The total scholarships granted in 2016 is 7,403 scholarships worth 30,485,500 Baht covering 1,069 schools throughout the country. These scholarships are ongoing supports with no obligation for the students to continue higher education and make a living after graduation. Moreover, the follow-up on progress by visiting grantees' homes has been made annually to evaluate the outcome of scholarships for their maximum benefit in the future. In 2016, TISCO Group visited 22 grantees' schools/houses totaling 525 scholarships both in Bangkok and its vicinities, Nan, Chiangrai Angthong and Rajburi. TISCO Group also provided funds for stationaries/ teaching tools as well as school building construction and renovation. In 2016, Ban Non Bon School in Ubon Ratchathani province has been supported fund for the new school building worth 5.03 million Baht. The project will be completed in the second quarter of 2017. 2) Financial Literacy-



promoting financial consciousness to sustain the sufficiency economy philosophy of His Majesty King Bhumibol Adulyadej through the program under "Smart Saving, Smart Spending" campaign. TISCO group also organized the financial camps under the theme "Saving before Spending, Creating Financial Discipline", enabling high school students nationwide to access modern financial course, i.e. money saving tips and techniques, interest rate calculation, and apply in their daily lives as well as pass on the knowledge to their friends, families, and communities including report sharing results for after-camp add-on project contest. During the camp, we also held teacher financial program to enhance the effectiveness of financial knowledge sharing. TISCO financial camp has been annually held since 2013 totaling 10 camps with 1,005 students and teachers from 303 schools in 74 provinces nationwide participated. The participants expanded their learning to 116,609 people in 143 communities. In addition, TISCO Group has cooperated with other networks to carry on financial literacy activities such as the Thai Banker Association and CSR club's financial course for 7 universities in Nakhon Pathom for 2 consecutive years. 3) Public Activities- driven by TISCO staffs with a sense of givers to help maintain sharing culture as good members of society such as the annual religious activities, blood donation campaign, that has continuously been doing for more than 32 years. In 2016, the total blood received was 3,366 units equaling1,376,200 cc., saving 10,000 people who were in need.

### 10.3 Environment

TISCO Group recognizes the importance of environmental conservation and its relation to business operation as one of sustainability factor. The company encourages wise resources usage in operation practices along with instilling environmental consciousness among its employees with the goal to minimize environmental impacts from business operation and to promote stakeholders' cooperation in environmental conservation. For example, TISCO clients can take part in the policy through their business transaction by choosing no-slip ATM or use e-statement service. Besides, TISCO Group also adopted environmental conservation principle as one of the criteria in project loan approvals and doing business with vendors and business partners. Responding to digital age, TISCO Group has developed and improved working process to digital banking service for reducing duration of the transaction, traffic problems, and other resources usage. Last year, TISCO Tower joined the Thai Public Broadcasting Service (Thai PBS) in 30% water saving project by adopting new technology for the effective water management. Moreover, TISCO Tower received "Best Practice Award: Energy management and Sustainability" from Thailand Facility Management Association as the excellent building in effective energy saving both water and electricity management. In after process activity, TISCO Group continues its annual reforestation to raise environmental awareness among its employees. In 2016, the reforestation activity was held at Luk Phra Dabos project development area in Samut Prakan Province for the 6th consecutive year with 186 employees and executives planted 1,700 trees to restore the ecosystem of brackish water with an aim to develop the area into a learning center as well as to support the agro-tourism project creating jobs and income for people in the community in the future.

TISCO Group social activities as mentioned above were carried out by working groups and voluntary employees representing 50% of total employees.

### 10.4 Governance and Risk Management

TISCO Group is known for its strong corporate culture both governance and risk management in accordance with international standard as being awarded and accredited from the well-known organization. In 2016, TISCO Financial Group, TISCO Bank, TISCO Securities, and TISCO Asset Management were 4 of 9 companies being recertified from Collective Action against Corruption (CAC), reflecting the successes of policies and practices against corruption implementation as well as the announcement to fight against all kinds of corruption. In addition to conduct business in an ethical manner for long-term benefit of all parties, TISCO Group has also joined the annual anti-corruption activities for 6 consecutive years to raise public awareness on the consequences of corruption and to make change happened in Thailand.

TISCO Group has reported the Corporate Social Responsibility (CSR) activities in the Company's Annual Report and separately in "Sustainability Report" based on the Global Report Initiative (GRI) reporting framework which cover all information according the regulations in 10.1-10.3 of the Securities and Exchange Commission. The 2016 Annual Report includes the information collected from January 1, 2016 – December 31, 2016 and is disclosed on the website www.tisco.co.th under CSR and Investor Relations section. Moreover, in 2016, TISCO Group received "Certificate of Recognition" from Thaipat Institute on the achievement of SDG-Enhanced Sustainability Report 2016, in line with the 17 Sustainable Development Goals (SDGs) endorsed by United Nations.



# 10.5 Anti-corruption

TISCO Group emphasizes and is committed to transparently undertake businesses for over 47 years adhered to the principles of good corporate governance as well as anti-corruption guidance. TISCO has instilled in all employees operate with integrity and incorporated "Integrity" as an integral part of company's core values and include therein the Compliance Manual as well

In 2010, TISCO Group signed a mutual agreement with the Private Sector Collective Action Coalition Against Corruption and was certified as allies of the Thailand's Private Sector Collective Action Coalition Against Corruption on October 8, 2013 and has been recertified for another three years in August 16, 2016.

TISCO Group has launched the "Anti-corruption policy and guideline" and appropriately revised on regular basis to ensure the effectiveness of the stipulations stated therein mentioned policy and guideline. The key essences of such policy and guideline are regularly communicated to all staff through several dedicated channels i.e. announcement on intranet, e-learning, clarification in the arranged meeting whenever having key amendments. The perception and understanding on the key principles of Anti-Corruption policy and guideline have been included in the Compulsory KPI evaluation report. Addition to the letter of intent sent to engaged business partners, TISCO has publicly express the TISCO's intent on anti-corruption through the participation in anti-corruption activities arranged by organization, association or Private Sector Collective Action Coalition Against Corruption. (See more details in Section 10.5 Anti-corruption Guideline).

### **Anti-Corruption Guideline**

TISCO Group has launched "Anti-Corruption Policy" and "Anti-Corruption Guideline" to enforce the company's directors, executives and all staff of TISCO Group. The objective of guideline establishment is to guide the group of companies to practice with honesty, efficiency and effectiveness to prevent or minimize for possibly being vehicle of corruption. Additionally, the determination regarding the practice with counterparty or business partners, whistle blowing channel, the disclosure of information to public relating to the intent of company in combating with corruption, the report to the executives and the examination on the implementation of anti-corruption program were also included therein the Anti-Corruption Guideline.

In 2010, TISCO signed a mutual agreement with the Private Sector Collective Action Coalition Against Corruption (CAC) and was certified as allies of the Thailand's Private Sector Collective Action Coalition Against Corruption on October 8, 2013 and has been recertified for another three years on August 16, 2016. TISCO Group has met the commitments to the CAC declaration on anti-corruption by putting in place good business principles and control against bribery and now a full member of CAC.

TISCO has implemented program to fight against corruption, with details as follows:

- 1 Place "Integrity" as the company's core values. All of TISCO Group's employee conduct themselves with honestly and follow the code of ethics of the highest standards
- 2 Evaluate the company's annual Corruption Risk Evaluation during the company's annual Risk Assessment Evaluation
- 3 Adjust the level of the company's Anti-Corruption implementation to correspond with the result of the annual Risk Assessment Evaluation and implement the company's bribery policy
- 4 Provide Anti-Corruption training programs to employee to promote integrity, honesty, and accountability in the exercise of their duties and responsibilities by adding "Anti-Corruption Policy" into Competency KPI report which required 100% of test result.
- 5 Provide appropriate channels of communication to the employee and other stakeholders to report suspicious circumstances in confidence without risk of reprisal, and a designed officer will be tasked with investigating all report received.
- TISCO Group's top executives take part in promoting Anti-Corruption activities with other organizations on regular basis. In year 2016, the sixth year when TISCO has joined and participated as part of private sector in supporting the anti-corruption activities. In year 2016, TISCO has joined the activities to show power against corruption on the "Anti-Corruption Day" arranged in September 4, 2016 at Royal Plaza.
- 7 As being the certified company and already succeeded on recertification process for another three years, TISCO has been honored from the Private Sector Collective Action Coalition Against Corruption to share successful experiences, implementation plan, problems & obstacles and corrective actions as well as the key success factors for preparing readiness for certification process to the interested listed companies or non-listed companies which are interested to be certified as allies of CAC. The event was hosted at TISCO Tower on December 20, 2016 for over 80 participants.
- 8 Strengthen and enhance the control measures for procurement process to minimize the possibility of corruption or bribery.

  Additionally, the steering committee is appointed to assist in screening the appropriateness of price as well as the term of conditions for the high value procurement.
- 9 Strengthen the gift receiving guideline to be more stringent by prohibiting receive gift from customers, suppliers or business partners out of the festival period. In case being unable to refuse the receiving, all received gifts are subjected to deliver to TISCO Foundation on behalf of the givers for charitable activities as deemed appropriate. In the new year of



- 2017, TISCO submitted letters to seek the cooperation from customers, suppliers or business partners for not giving any gifts to employees and managements of TISCO Group.
- 10 Provide full cooperation to the supervisory authority to disclose the Anti-Corruption Progress Indicator. At present, TISCO Group was ranked at level 4 which referred to the company passed the certification and is one of members of Private Sector Collective Action Coalition Against Corruption in Private Sector. TISCO is on the preparation process to upgrade to level 5 by extending the anti-corruption practice to counterparty and business partners.
- 11 In regard to the securities company and asset management company, the subsidiaries within the TISCO Group, they also well provide the support on proceeding for prevention of involvement with the corruption. TISCO Securities Co., Ltd. where undertakes the research business for listed company has disclosed the Anti-Corruption Progress Indicator of such listed company in the research articles of the company in order to be the supportive information for investors.

Meanwhile, as for TISCO Asset Management Co., Ltd., has disclosed the Anti-Corruption Progress Indicator of the company in the fund fact sheet. Additionally, the factors regarding Anti-Corruption Progress Indicator as well as the being certified company of Private Sector Collective Action Coalition Against Corruption in Private Sector will be taken into account as considering factors for making investment for funds under management of the company.

For further Anti-Corruption policy was disclosed on TISCO's website at http://www.tisco.co.th/en/aboutus/governance.html

### 10.6 Honors and Awards in 2016

TISCO Group has received awards related to performance standards reflecting its standard policy and outstanding accomplishment in various fields of business. The awards received in the year 2016 were as follows:

# **Outstanding CEO Awards**

Mrs. Oranuch Apisaksirikul, Chairperson of the Executive Board, received "Outstanding CEO Awards" from "SET Awards 2016" for her excellent capabilities and outstanding performance leading TISCO Group to the advancement by adhering to good corporate governance, enhancing strategic with far-reaching vision, and contributing to sustainable business development in 2016.

# **Outstanding Company Performance Awards**

TISCO Financial Group received "Outstanding Company Performance Awards" from "SET Awards 2016" – Company with Market Capitalization of 30,000-100,000 Million Baht. This award was presented to the listed company with outstanding performance in business operation, good corporate governance, information disclosure, and quality of corporate financial statement.

# **Outstanding Securities Company Awards-Retail Investors**

TISCO Securities received "Outstanding Securities Company Awards – Retail Investors" in "SET Awards 2016". This award was presented to the securities company possessing excellent brokerage and good service as well as having inclusively quality and diversified securities analysis based on quantitative and qualitative data from key performance areas. Moreover, the survey of clients and good practices of staff and company are also considered in the evaluation.

# Certificate of Recognition for SDG-Enhanced Sustainability Report 2016

TISCO Financial Group received "Certificate of Recognition" from Thaipat Institute on the achievement of SDG-Enhanced Sustainability Report 2016, in line with the 17 Sustainable Development Goals (SDGs) endorsed by United Nations.

# **Certificate of ESG100 Company 2016**

TISCO Financial Group received "Certificate of ESG100 Company" for two consecutive years from Thaipat Institute as 1 of the top 100 listed companies demonstrating the outstanding performance in term of environmental, social, and governance.

### Certificate of Membership of Thailand's Private Sector Collective Action Coalition against Corruption (CAC)

TISCO Financial Group, TISCO Bank, TISCO Securities, and TISCO Asset Management received "Certificate of Membership of Thailand's Private Sector Collective Action Coalition against Corruption" in Q2/2016 presented by CAC Council. The certificate aims to encourage best practices in good governance, corporate social responsibility and anti-corruption among Thai companies as a role model for business sector.

### Best IPO Deal, Thailand

TISCO Bank received "Best IPO deal, Thailand" in The Asset Triple A Country Awards 2016 from The Asset Magazine as the financial advisor and co-lead underwriter of BCPG Public Company Limited.



# **Best Acquisition Financing, Thailand**

TISCO Bank received "Best Acquisition Financing, Thailand 2016" from The Asset Triple A Country Awards 2016 from The Asset Magazine as the mandated lead arrangers and lenders of Berli Jucker Public Company Limited (BJC).

# Top Bank in the Secondary Market, Corporate Bonds Thailand, Ranked 1st

TISCO Bank, as a provider of Thai corporate bond, received the first rank in "Top Bank in the Secondary Market, Corporate Bonds Thailand" from the Asset Benchmark Research Awards Dinner 2016 held by The Asset Magazine according to the survey result of institutional investors using bond trading in Asia.



# 11. Internal Control and Risk Management

TISCO Group has realized and emphasized the sound risk management and adequacy and appropriateness of internal control system in order to support and sustain the effective and efficient business undertaking of TISCO Group. The control structure has started with the established control environment for transparently operating businesses under good corporate governance, check and balance organizational structure, centralized policies and guidelines for enterprise-wide adoption, written and thoroughly communicated code of conduct, disciplinary punishment and the establishment of channels for accepting complaints and appropriate consideration process.

#### Oversight of Internal Control System and Risk Management

The business undertakings as well as the sound and adequacy of control system are under the supervision of the Board of Directors of TISCO Financial Group through the Executive Board and the Audit Committee. The centralized supervision has been conducted by TISCO Group in accordance with the consolidated supervision principles of the Bank of Thailand with major structures as follows;

- 1. The Executive Board of the parent company oversees entire risk management and internal control systems of TISCO Group by appointing and delegating specific sub-committees to oversee and control the dedicated responsible areas. In regard to the TISCO Financial Group, the parent company, the specific sub-committees have been appointed to centralize the oversight functions, namely: the Risk Management Committee, the Compliance and Operation Control Committee, and the Information Technology Committee. Meanwhile, the TISCO Bank, a subsidiary within the TISCO Group has also established specific sub-committees in relevant with the banking business, namely the Risk Management Committee, the Credit Committee, and the Problem Loan Committee. As for other subsidiaries within the TISCO Group, the appointment of the sub-committees have been considered and established to be in line with the complexity of the business undertaking of each subsidiary as deemed necessary and appropriate. The risk management and control system of each subsidiary within TISCO Group shall be implemented in accordance with Internal Control Policy, Corporate Governance Policy and Risk Management Policy as well as the relevant guidelines determined by the parent control as enterprise-wide adoption.
- 2. The Audit Committee of TISCO Financial Group shall perform duties independently in assessing the adequacy of the TISCO Group's internal control system established and supervised by the Executive Board including the effectiveness of the audit system. The Audit Committee of TISCO Financial Group shall consider Internal Control Assessment Form prepared by the management of the TISCO Group on an annual basis prior proposing to the Board of Directors for consideration and approval. In regard to the oversight function for the group's risks, the Audit Committee reviews the policy and guidelines for internal audit, oversee the appropriateness of internal control system through the performance of duties of Internal Audit Function and Risk Management Function as well as supervise the performance of duties of the Compliance and Operation Control Committee and the Audit Committee of other subsidiaries. The oversight functions are aimed to assess the fair accuracy of financial statements, the transparency of business undertakings, the adequacy and appropriateness of internal control and audit system of every business operations including the proceeding in compliance with laws and regulations. For other subsidiaries those been regulated by supervisory authorities, the Audit Committee, internal control and internal audit reporting process have been established in each company. In regard to the Audit Committee of the TISCO Bank, it has been appointed by the TISCO Bank to independently perform duties in assessing the adequacy of the Bank's internal control system and provide assurance on the fairly accurate and transparent financial statement reports as well as the work proceedings in compliance with the stipulated regulations. The committee shall directly report to the Audit Committee of TISCO Financial Group, whilst internal audit and control process in other companies shall also be reported directly to the Audit Committee of TISCO Financial Group as well.

# Overview of TISCO Group's Internal Control System and Risk Management

TISCO Group has implemented the internal control system and integrated-enterprise risk management framework, which are the international best practices, to ensure the achievement of objectives, efficiency and effectiveness of operations and compliance with laws and regulations. The internal control system has 5 key components those are described as bellows;

# 1) Control Environment

TISCO Group has developed appropriate control environment to promote the sound internal control system. The established control environment has started by defining "Integrity" as one of corporate core values, establishing Internal Control Policy and Guideline, structuring check and balance organization and supervisory lines and determining the appropriate approval authority and accountabilities to drive the pursuit of business objectives. In regard to the oversight function, the Board shall supervise the performance of duties of the Management



Committee as well as the effectiveness of establishment of sound control system and risk management process. Meanwhile, the Corporate Governance Committee shall oversee the performance of duties of the Board, directors and managements to assure that the proceedings are undertaken in accordance with Corporate Governance Policy, code of business ethics and relevant laws and regulations.

Pursuant to the control environment of TISCO Group, in regard to the control aspect, three lines of defenses are determined. The first line of defense is accountable by the managements and business operations in determining effective control measures in accordance with defined Risk Management policy and guideline to mitigate possible risks. The second line of defense is oversight function with main responsibilities in establishing risk management policy and guideline formulation under supervision of corporate policy. The third line of defense is independent assurance line of defense responsible by Audit Committee which performs duties through the operations of Internal Audit Function in assessing the effectiveness of risk management and control system.

#### 2) Risk Assessment

TISCO Group places great importance on effective risk management and controls. The Risk Management Committee is delegated to be responsible for establishing effective risk management policies, prudent risk management guidelines and limits as well as the monitoring and controlling process. The Risk Management Committee assesses and measures key risks, particularly in the areas of credit, market, funding, operational and fraud risks. With effective risk management framework and system, Risk Management Function is accountable for measuring and monitoring risks according to the defined Risk Management Guideline, regularly report the monitoring results to the senior management and relevant committee while overall risk management process is also examined by independent internal auditors on regular basis.

#### 3) Control Activities

TISCO Group has designed control system to be centralized management in order to provide assurance that all subsidiaries within TISCO Group operate businesses under the effective control system with standardized key processes. The determination of control system shall be developed to align with each environment and business operations. To manage potential risks might affect to the achievement of business objectives and might damage the TISCO Group to be at the optimum level, TISCO Group develops clear role and responsibilities, segregation of duties among operators, reviewers and evaluators through policies and procedures for assuring the check and balance controls as well as the appropriate audit system. The establishment of guidelines and procedures as well as the regular monitoring and controlling process have been placed more importance and emphasized on.

Additionally, the consideration for any businesses or activities shall be regard to the optimized benefit to the TISCO

Group including the related transactions. The related transaction is treated on arm's length basis in accordance with the principles of good corporate governance and the group's related party transaction policy.

# 4) Information and Communication

TISCO Group has continuously developed information technology system in order to provide the efficient information and communication management to support the achievement of control objectives. TISCO Group has brought the appropriate information technology and information security to adopt for business operations in order to secure the key information. Additionally, TISCO Group has also determined the channel and process to communicate or provide adequate and accurate information either to internal or external parties in timely manner.

# 5) Monitoring Activities

TISCO Group has established ongoing and separate evaluations of internal control process to ascertain whether the components of internal control are efficiently functioning. Other than the oversight function taken by Operational Risk Management Function, the TISCO Group has also arranged the reporting and communicating channel to report the internal control deficiencies to the responsible person for timely taking corrective action, including the establishment of audit process through the performance of duties of Internal Audit Function and Compliance Function. The examination result of the control effectiveness as well as the compliance with the laws and regulations stipulated by the supervisory authorities shall be regularly reported to senior management and the relevant committees.

# 11.1 Board of Directors' Report on Internal Control System

At the Board of Directors' Meeting No. 1/2016 on February 19, 2016 where the 7 members of independent directors including 3 members of Audit Committee were present, the Board considered the Company's internal control assessment form as prepared by the managements and reviewed by the Audit Committee. According to the assessment form, the evaluation was made to cover five aspects; Organizational Control and Environmental Measures, Risk Management Measures, Management Control



Activities, Information and Communication Measures and Monitoring. The Board viewed that the Company's internal control system is adequate and appropriate for business undertakings. The Company has established sound control system and sufficient resources to carry out according to the determined processes including sufficient monitoring controls for supervising business operations of subsidiaries to ascertain that they operates businesses under the sound control systems with appropriate control measures to prevent the conflict of interests.

# 11.2 Audit Committee's and Independent Auditor's Comment on Internal Control System

Audit Committee has agreed with Board of Directors' report on Internal Control System and had no comments on the internal control system. The details are provided in Attachment 6 Report of Audit Committee. Moreover, in year 2016, Ernst & Young Office Limited as independent auditor of the Company had no comments on the internal control system.

### 11.3 Head of Internal Audit Unit and Head of Compliance Unit

### (1) Head of Internal Audit

TISCO Group appointed Miss Jiraporn Sawsukpaiboon as a Head of Internal Audit who is qualified to take charge for Internal Audit function with her competency and auditing experience. Ms. Jiraporn is able to independently perform her duties with the support of the Audit Committee. Ms. Jiraporn is also appointed as the Secretary to the Audit Committee. Qualification of the current Head of Internal Audit is provided in the Attachment 3.

# (2) Head of Compliance

TISCO Group appointed Mrs. Dulyarat Taveephol to be a Head of Corporate Compliance to oversee the business operations in compliance with related laws and regulations. Compliance Function is under supervision of Governance Office which is headed by Mr. Pairat Srivilairit. Qualification of the current Heads is provided in the Attachment 3.



# 12. Related Party Transactions

The Company disclosed the detail of related party transaction under section 3.34 of notes to the consolidated financial statement for the year ended December 31, 2016. The Company and its subsidiaries had business transactions with related parties whereby such transactions shall be done on the same basis and conditions as applied to external parties.

### 12.1 Necessity and justification for the transactions

The related party transactions were necessary and justified in order to obtain maximize benefit of the group. These transactions were the supporting transaction for normal business operation of TISCO Group, according to the consolidated supervision principle by the Bank of Thailand. These transactions did not incur any conflict of interests.

# 12.2 Measures or procedures for approval of related party transactions

All transactions between related parties shall be done on the same basis and conditions as applied to external parties. Personal vested interests shall not be entitled to vote for the approval of said transaction. In addition, TISCO Group will be disclosed information in a transparent manner according to the Good Governance principle.

### 12.3 Policy or Future related transaction policy

The Group puts a strong emphasis on effective management under Good Governance and in accordance with rules and regulation of related regulators. In addition, the Group has set up "Related Party Transaction Policy" and implemented across the group, and therefore the Group has no policy to encourage transactions between related parties. Should any such transactions occur, the conditions would be the same as in normal business transactions for the group.

# Part 3 Financial Status and Performance



# Part 3 Financial Status and Performance

# 13. Key Financial Information

# 13.1 Financial Statements

# **Summary of Auditor's Report**

### The Consolidated Financial Statements of the Company and its Subsidiaries for the Year Ended December 31, 2016

The independent auditor for the Company's financial statements and the Company's and its subsidiaries' consolidated financial statements for the year ended December 31, 2016 was Ms. Somjai Khunapasut, Certified Public Accountant (Thailand) No. 4499, of EY Office Limited. The conclusion of his report can be summarized as follows:

Based on the independent auditor's audit, the financial statements presented fairly, in all material respects, the financial position of TISCO Financial Group Public Company Limited and its subsidiaries and of TISCO Financial Group Public Company Limited as at December 31, 2016, and their financial performance and cash flows for the year then ended in accordance with Thai Financial Reporting Standards.

# The Consolidated Financial Statements of the Company and its Subsidiaries for the Year Ended December 31, 2015 and 2014

The independent auditor for the Company's financial statements and the Company's and its subsidiaries' consolidated financial statements for the year ended December 31, 2015 and 2014 was Ms. Ratana Jala, Certified Public Accountant (Thailand) No. 3734, of EY Office Limited. The conclusion of his report can be summarized as follows:

Based on the independent auditor's audit, the financial statements presented fairly, in all material respects, the financial position of TISCO Financial Group Public Company Limited and its subsidiaries and of TISCO Financial Group Public Company Limited as at December 31, 2015 and 2014, and their financial performance and cash flows for the year then ended in accordance with Thai Financial Reporting Standards.



# Table Depicting the Consolidated Financial Statements of the Company and its Subsidiaries

# TISCO Financial Group Public Company Limited and its subsidiaries Statement of financial position

As of

			(Unit: Thousand Baht)
	December 31, 2016	December 31, 2015	December 31, 2014
Assets			
Cash	1,149,005	1,101,291	1,180,482
Interbank and money market items - net	38,067,417	31,162,645	38,057,993
Investments - net	7,188,845	8,332,419	14,795,457
Investments in subsidiaries and joint venture - net	442,750	284,107	207,228
Loans to customers and accrued interest receivables			
Loans to customers	245,114,243	259,724,989	286,017,305
Accrued interest receivable	520,704	542,488	572,383
Total loans to customers and accrued interest receivables	245,634,947	260,267,477	286,589,688
Less: Deferred revenue	(20,180,240)	(21,465,152)	(23,233,476)
Less: Allowance for doubtful accounts	(7,973,890)	(6,168,270)	(6,950,423)
Less: Allowance for loss on debt restructuring	(9,748)	-	-
Loans to customers and accrued interest receivables - net	217,471,069	232,634,055	256,405,789
Property foreclosed - net	7,366	47,390	120,905
Investment properties - net	32,157	32,157	17,267
Premises and equipment - net	2,652,515	2,633,339	2,483,759
Intangible assets - net	567,053	379,659	324,927
Deferred tax assets	513,602	317,686	296,074
Securities and derivative business receivable - net	1,373,757	1,130,190	1,819,258
Other assets	1,806,862	2,238,741	1,964,366
Total assets	271,272,398	280,293,679	317,673,505



# TISCO Financial Group Public Company Limited and its subsidiaries Statement of financial position (continued)

As of

	(Unit: Thousand Ba			
	December 31, 2016	December 31, 2015	December 31, 2014	
Liabilities and shareholders' equity				
Liabilities				
Deposits	155,067,524	158,344,190	205,588,846	
Interbank and money market items - net	5,196,603	10,030,060	10,692,435	
Liability payable on demand	180,242	356,335	399,916	
Derivatives liabilities	34,118	41,898	40,729	
Debts issued and borrowings	70,328,919	74,518,919	65,406,219	
Provision for long-term employee benefits	576,114	466,933	403,572	
Deferred tax liabilities	2,581	1,748	30,155	
Securities and derivatives business payables - net	1,510,870	1,275,029	1,250,067	
Accrued interest payable	753,021	896,969	1,129,253	
Income tax payable	565,781	312,895	566,574	
Other liabilities	5,731,082	5,854,374	6,342,046	
Total liabilities	239,946,855	252,099,350	291,849,812	
Shareholders' equity				
Share capital				
Registered				
33,858 preserence shares of Baht 10 each	339	339	339	
800,669,437 ordinary shares of Baht 10 each	8,006,694	8,006,694	8,006,694	
	8,007,033	8,007,033	8,007,033	
Issued and fully paid-up				
10,759 preference shares of Baht 10 each				
(31 December 2015: 18,558 shares of Baht 10 each)				
(31 December 2014: 33,558 shares of Baht 10 each)	108	186	336	
800,644,724 ordinary shares of Baht 10 each	100	100	330	
(31 December 2015: 800,636,925 shares of Baht 10 each)				
(31 December 2014: 800,621,925 shares of Baht 10 each)	8,006,447	8,006,369	8,006,219	
(ST December 2014, 000,021,923 shares of bank to each)	8,006,555	8,006,555	8,006,555	
Share premium				
Share premium of preference shares	-	-	-	
Share premium of ordinary shares	1,018,408	1,018,408	1,018,408	
	1,018,408	1,018,408	1,018,408	
Other components of shareholders' equity	1,447,136	1,381,775	1,680,354	
Retained earnings				
Appropriated-statutory reserve	801,000	709,500	596,300	
Unappropriated	19,951,807	16,979,196	14,429,068	
Equity attributable to owners of the Company	31,224,906	28,095,434	25,730,685	
Non-controlling interest of the subsidiaries	100,637	98,895	93,008	
Total shareholders' equity	31,325,543	28,194,329	25,823,693	
Total liabilities and shareholders' equity	271,272,398	280,293,679	317,673,505	
· · · · · · · · · · · · · · · · · · ·				



# TISCO Financial Group Public Company Limited and its subsidiaries

# Statement of comprehensive income

# For the years ended

(Unit: Thousand Baht, except earnings per share expressed in Baht)

	December 31,2016	December 31,2015	December 31, 2014
Interest incomes	16,011,544	16,887,553	18,890,867
Interest expenses	(5,091,110)	(6,757,696)	(9,351,077)
Net interest income	10,920,434	10,129,857	9,539,790
Fees and service income	5,396,850	5,255,965	5,187,250
Fees and service expenses	(230,082)	(198,932)	(211,639)
Net fees and service income	5,166,768	5,057,033	4,975,611
Net gains on trading and foreign exchange transactions	(9,468)	96,189	27,612
Net gains on investments	12,594	128,907	263,716
Share of profit from investments accounted for under equity method	131,212	97,655	52,129
Dividend income	78,973	92,332	96,930
Penalty fee income from loans	364,260	452,694	344,030
Income from business promotion relating to the hire purchase business	273,903	348,001	268,333
Other operating income	121,637	86,258	55,638
Total operating income	17,060,313	16,488,926	15,623,789
Expenses to business promotion relating to the hire purchase business	302,924	396,303	274,765
Total net operating income	16,757,389	16,092,623	15,349,024
Operarting expenses			
Employee's expenses	4,298,798	3,379,795	3,550,195
Directors' remuneration	12,745	12,680	13,240
Premises and equipment expenses	970,203	928,890	919,076
Taxes and duties	208,869	212,862	224,003
Other operating expenses	1,050,415	992,794	898,432
Total operating expense	6,541,030	5,527,021	5,604,946
Bad debt, doubtful accounts and impairment losses	3,972,366	5,277,415	4,426,460
Profit from operating before tax expenses	6,243,993	5,288,187	5,317,618
Income tax expenses	1,220,410	1,032,464	1,043,443
Profit for the year	5,023,583	4,255,723	4,274,175



# TISCO Financial Group Public Company Limited and its subsidiaries

# Statement of comprehensive income (continued)

# For the years ended

(Unit: Thousand Baht, except earnings per share expressed in Baht)

	December 31,2016	December 31,2015	December 31, 2014
Other comprehensive income			
Other comprehensive income to be reclassified to			
profit or loss in subsequent periods			
Gain (loss) on remeasuring available-for-sale investment	59,888	(334,715)	184,533
Share of other comprehensive income of joint venture:			
Cash flow hedges of joint venture	27,431	(20,802)	(1,694)
Income tax effects	(11,978)	66,943	(41,025)
Other comprehensive income to be reclassified to profit			
or loss in subsequent periods - net of income tax	75,341	(288,574)	141,814
Other comprehensive income not to be reclassified to			
profit or loss in subsequent periods			
Actuarial gains (losses)	(40,122)	6,091	(28,716)
Losses on revaluation of assets	-	-	(27,000)
Share of other comprehensive income of joint venture:			
Actuarial gains (losses) of joint venture	-	26	(354)
Income tax effects	7,995	(1,188)	11,114
Other comprehensive income not to be reclassified to profit			
or loss in subsequent periods - net of income tax	(32,127)	4,929	(44,956)
Other comprehensive income for the year	43,214	(283,645)	96,858
Total comprehensive income for the year	5,066,797	3,972,078	4,371,033
Profit attribute to			
Equity holders of the Company	5,005,894	4,250,119	4,249,515
Non-controlling interests of the subsidiaries	17,689	5,604	24,660
	5,023,583	4,255,723	4,274,175
Total comprehensive income attributable to			
Equity holders of the Company	5,050,062	3,966,053	4,345,059
Non-controlling interests of the subsidiaries	16,735	6,025	25,974
	5,066,797	3,972,078	4,371,033
Basic Earnings per share	6.25	5.31	5.31



# TISCO Financial Group Public Company Limited and its subsidiaries Cash flow statement For the years ended

(Unit: Thousand Baht)

			(Offic. Friousand Banc)
	December 31, 2016	December 31, 2015	December 31, 2014
Cash flows from operating activities			
Profit before income tax	6,243,993	5,288,187	5,317,618
Adjustments to reconcile profit before income tax expenses to net cash provided by (paid from) operating activities:			
Depreciation and amortisation	252,316	214,709	230,494
Bad debts and doubtful accounts	6,094,764	7,070,231	5,642,990
Share of profit from investments accounted for under equity method	(131,212)	(97,655)	(52,129)
Reversal of allowance for impairment of investments	4,420	(822)	(13,058)
Allowance for impairment of property foreclosed (reversal)	11,128	1	(67)
Gain on disposal of investments in securities	(17,682)	(131,268)	(262,848)
Unrealised (gain) loss on foreign exchange	(851)	(80,656)	17,467
Gain on disposal of equipment	(14,127)	(1,619)	(6,140)
Loss on written-off of equipment	941	2,909	1,759
Loss on written-off intangible assets	6,218	78	5,282
Gain on changes in value of investment properties	-	406	(412)
Gain on disposal of property foreclosed	(73,175)	(49,810)	(22,841)
Employee benefit expenses	89,986	95,269	65,002
Increase in accrued income	(19,887)	(14,654)	(22,658)
Increase (decrease) in accrued expenses	413,512	(279,820)	167,932
Net interest income	(10,920,434)	(10,129,857)	(9,539,790)
Dividend income	(78,973)	(92,332)	(96,930)
Cash received on interest income	16,335,057	17,201,200	18,639,189
Cash paid on interest expenses	(4,234,443)	(5,822,706)	(8,626,107)
Cash received on dividend income	78,973	92,332	100,930
Cash paid on income tax expenses	(1,173,584)	(1,275,371)	(1,129,610)
Profit from operating activities before changes in operating assets and liabilities	12,866,940	11,988,752	10,416,073
Operating assets (increase) decrease			
Interbank and money market items	(6,904,757)	6,895,479	15,151,442
Loans to customers	6,771,626	13,993,726	15,236,649
Securities and derivative business receivables	(243,566)	689,068	(272,596)
Receivables from clearing house	103,127	43,907	(20,527)
Property foreclosed	2,376,862	2,801,136	3,138,099
Other assets	(188,541)	(847,155)	337,517
Operating liabilities increase (decrease)			
Deposits	(3,276,666)	(47,244,657)	(59,292,796)
Interbank and money market items	(4,833,456)	(662,375)	(1,251,022)
Liabilities payable on demand	(176,093)	(43,582)	55,052
Securities and derivative business payables	235,841	24,962	(260,950)
Short-term debts issued and borrowings	(20,370,000)	(6,567,300)	23,922,600
Payable to clearing house	(96,576)	(756,680)	554,382
Provision for long-term employee benefits	(20,927)	(25,959)	(22,749)
Other liabilities	(1,213,333)	(378,844)	(1,100,336)
Net cash flows from (used in) operating activities	(14,969,519)	(20,089,522)	6,590,838



# TISCO Financial Group Public Company Limited and its subsidiaries Cash flow statement (continued)

# For the years ended

For the yea	rs enaea		
·			(Unit: Thousand Baht)
	December 31, 2016	December 31, 2015	December 31, 2014
Cash flows from investing activities			
Cash paid for purchase of investment in securities held for investment	(7,759,049)	(17,004,795)	(28,880,497)
Cash received from disposal of investment in securities heldfor investmen	8,968,790	23,346,837	26,038,728
Cash paid for purchase of equipment	(223,346)	(309,088)	(230,236)
Cash paid for purchase of intangible assets	(242,740)	(102,938)	(274,208)
Cash received from disposal of equipment	14,168	1,619	6,180
Net cash flows used in investing activities	757,823	5,931,635	(3,340,033)
Cash flows from financing activities			
Cash received from issuance of long-term debentures	16,180,000	17,680,000	2,400,000
Cash paid for the redemption of long-term debentures	-	(2,000,000)	(4,000,000)
Dividend paid	(1,920,590)	(1,601,304)	(1,601,294)
Net cash flows used in financing activities	14,259,410	14,078,696	(3,201,294)
Net increase (decrease) in cash	47,714	(79,191)	49,511
Cash at beginning of the year	1,101,291	1,180,482	1,130,971
Cash at end of the year	1,149,005	1,101,291	1,180,482



# 13.2 Important Financial Ratios

	_	2016	2015	2014
Profitability Ratio	_			
Gross Profit Margin	(%)	75.1	68.6	60.3
Net Profit Margin	(%)	29.9	26.4	27.7
Return on Average Shareholders' Equity	(%)	16.8	15.7	17.4
Interest Income Ratio	(%)	5.8	5.7	5.6
Interest Expense Ratio	(%)	2.2	2.6	3.1
Interest Spread	(%)	3.7	3.1	2.5
Return on Investment	(%)	2.6	4.2	5.3
Efficiency Ratio				
Net Interest Income to Total Assets	(%)	4.0	3.4	2.8
Return on Average Assets	(%)	1.8	1.4	1.3
Total Asset Turnover	(times)	0.06	0.05	0.05
Financial Ratio				
Debt to Equity Ratio	(times)	7.7	8.9	11.3
Total Loans to Total Borrowing and Deposits	(%)	99.7	102.2	96.8
Total Loans to Public Borrowing	(%)	145.1	150.5	127.8
Public Borrowing to Total Liabilities	(%)	64.6	62.8	70.4
Dividend Payout Ratio	(%)	N/A	45.2	37.7
Asset Quality Ratio				
Allowance for Doubtful Account to Total Loans and accrued interest receivable Bad Debt and Doubtful Account to Total Loans	(%)	3.5	2.6	2.6
and accrued interest receivable	(%)	1.9	3.3	1.9
Non-accrued loans <sup>1</sup> to Total Loans	(%)	2.9	3.1	2.8
Allowance for Doubtful Account to Non-performing loans	(%)	139.8	80.1	103.0
Accrued Interest Receivable to Total Loans	(%)	0.2	0.2	0.2
Other Ratios				
Capital Funds to Risk Weighted Asset (BIS)	(%)	19.59	18.01	16.79
Net Capital Rule (TISCO Securities)	(%)	85.73	84.03	54.73
<sup>1</sup> according to the Bank of Thailand's definition				



# 14. Management Discussion and Analysis

The Management Discussion and Analysis compares operating performance and financial position of TISCO Group for the year 2016, with those of the year 2015

#### **Movement of Money Market and Capital Market**

In 2016, the domestic economy resumed recovery momentum following the government stimulus measures, the expansion in tourism sector and the improvement in private consumption. Export sector showed sign of recovery during the second half of 2016. However, Thai economy still remained volatile from both internal and external factors. Therefore, the domestic car sale in 2016 declined by 3.9% (YoY), totaled 768,788 units. Furthermore, the external economic factors have caused the uncertainty toward global economy, including the U.S. Federal Reserve raising interest rates, the stagnant growth in Eurozone and the economic slowdown in China. The headline inflation for the year 2016 was reported at 0.2%, following the increase in oil prices.

The Bank of Thailand (BOT) maintained the policy rate at 1.50%. The average 3-month fixed deposit rates of Top-4 commercial banks decreased from 1.01% to 0.93% (YoY), while the average minimum lending rate of Top-4 commercial banks decreased from 6.51% to 6.26% (YoY).

The capital market in 2016 improved significantly from the previous year with SET index closed at 1,542.94 points, increased by 254.92 points or 19.8% from the end of 2015. The growth was resulted from the increasing foreign capital inflow, and also the market trading volume has increased from the volatile domestic and global market conditions. Therefore, the average daily turnover increased from 41,141.45 million baht in 2015 to 50,244.97 million baht.

# **Major Events**

On December 22, 2016, TISCO Bank Public Company Limited and All-Ways Company Limited, the subsidiaries which the Company holds 99.99% and 100% of shares respectively, have an agreement to transfer retail banking business from Standard Chartered Bank (Thai) Public Company Limited. TISCO Bank Public Company Limited will be the transferee of personal loans, mortgage loans, business loans, wealth management and retail deposits businesses while All-Ways Company Limited will be the transferee of credit card business. This transfer aimed to strengthen retail banking business and increase business opportunity to expand customer base from the increasing product offering, as well as the increase benefit value from the transfer. The transfer is expected to be completed within the year 2017 after the approval from the Bank of Thailand and shareholders of the transferor and transferee.

# 14.1 Operating Performance for the year 2016

TISCO Financial Group Public Company Limited ("the Company") had net profit from operations on a standalone basis totaling 3,118.93 million baht, mainly contributed by service fee income from subsidiary companies within the group. As a holding company, TISCO Financial Group Public Company Limited operates as shareholder in other company and no other major business. Therefore, the analysis was based on the Company's consolidated operating performance and financial position which comprised of 2 main businesses: commercial banking business and securities business.

In 2016, the net profit attributed to owners of the Company totaled 5,005.89 million baht, increased by 755.77 million baht (17.8% YoY), which mainly contributed by improved net interest income and non-interest income from core business , as well as the lower provision expense comparing to the previous year. Net interest income increased by 7.8% (YoY) from the ability to maintain overall loan yield and the effective cost management. Non-interest income from core business improved by 1.6% (YoY), mainly resulting from the increase in brokerage fee income by 2.8% (YoY) following increasing market trading volume. Banking fee increased by 0.9% (YoY) owing to the improvement in bancassurance business. Moreover, the Company recorded investment banking fee from underwriting service during the past year. Meanwhile, asset management fee remained stable comparing to the previous year. Moreover, provision expense declined by 24.7% (YoY) from the improved asset quality. All in all, the provision remained at a cautious level, partly from the setup of general provision against business volatility amid the economic uncertainty.

Non-performing loans (NPLs) continually declined following improved asset quality in both hire purchase business and corporate lending business, thanks to effective credit control. In addition, the Company reclassified Sahaviriya Steel Industries Pcl. (SSI) from non-performing loan to special mention loan after the Central Bankruptcy Court approved the debt rehabilitation plan. As a result, the NPL ratio at the end of 2016 decreased from 3.23% to 2.54% (YoY) while the loan loss provision coverage ratio increased to 139.8%.

Basic earnings per share for the year 2016 was at 6.25 baht per share, increased from 5.31 baht per share in 2015. Meanwhile, the return on average equity (ROAE) was at 16.8%, increased from 15.7% (YoY).



# (1) Consolidated Revenue Structure

The Company and its subsidiaries' consolidated revenue structure in 2015 and 2016 are illustrated in Table 1.

**Table 1: Consolidated Revenue Structure** 

	2015		2016		Change
Type of Revenue	Amount (Bt. million)	%	Amount (Bt. million)	%	% YoY
Interest income					
Interest on loans	5,681.85	35.3	5,568.41	33.2	(2.0)
Interest on interbank and money market items	540.42	3.4	497.30	3.0	(8.0)
Hire purchase and financial lease income	10,409.47	64.7	9,749.53	58.2	(6.3)
Investments	255.81	1.6	196.31	1.2	(23.3)
Total interest income	16,887.55	104.9	16,011.54	95.5	(5.2)
Interest expenses	(6,757.70)	(42.0)	(5,091.11)	(30.4)	(24.7)
Net interest income	10,129.86	62.9	10,920.43	65.2	7.8
Fee income		_		_	
Fee and service income	5,255.97	32.7	5,396.85	32.2	2.7
Fee and service expenses	(198.93)	(1.2)	(230.08)	(1.4)	15.7
Net fee and service income	5,057.03	31.4	5,166.77	30.8	2.2
Net gain on investment and foreign exchange					
transactions	225.10	1.4	3.13	0.0	(98.6)
Share of profit from investments accounted for under equity method	97.66	0.6	131.21	0.8	34.4
Other operating income	979.28	6.1	838.77	5.0	(14.3)
Total operating income	16,488.93	102.5	17,060.31	101.8	3.5
Expenses from business promotion relating to the	10,400.55	102.5	17,000.51	101.0	3.3
hire purchase business	(396.30)	(2.5)	(302.92)	(1.8)	
Total net operating income	16,092.62	100.0	16,757.39	100.0	4.1
Total operating expenses	(5,527.02)		(6,541.03)		
Bad debt, doubtful accounts and impairment	(=,==:==,		(5/5 12155)		
losses	(5,277.42)		(3,972.37)		
Profit before income tax and minority					
interest	5,288.19		6,243.99		18.1
Income tax expenses	(1,032.46)		(1,220.41)		
Profit before minority interest	4,255.72		5,023.58		18.0
Non-controlling interest	(5.60)		(17.69)		
Net profit	4,250.12		5,005.89		17.8

# (2) Net Interest Income

Net interest income in 2016 was 10,920.43 million baht, increased by 790.58 million baht (7.8% YoY). Total interest income was 16,011.54 million baht, decreased by 876.01 million baht (5.2% YoY) while interest expense declined by 1,666.59 million baht (24.7% YoY) to 5,091.11 million baht, owing to a further decline in cost of fund and the Company's effective cost management.

Yield on loan improved from 6.5% to 6.6% (YoY) following the shift in loan portfolio mix from hire purchase loan to consumer loans that offer higher yield. While, cost of fund decreased from 2.6% to 2.2% (YoY) driven by a continual decline in funding cost. Consequently, loan spread increased from 3.9% to 4.5% (YoY). In addition, the net interest margin also rose from 3.4% to 4.0% (YoY).

The Company reported net interest income after impairment loss of loans and debt securities totaled 6,948.07 million baht, increased by 2,095.63 million baht (43.2% YoY). Impairment losses on loans totaled 3,972.37 million baht, comparing with 5,277.42 million baht in 2015, mainly resulting from the effective credit control.

Table 2: Interest spread year 2015 - 2016

%	2015	2016
Yield on Loans	6.5	6.6
Cost of fund	2.6	2.2
Loan spread	3.9	4.5



#### (3) Non-interest Income

Non-interest income of the Company's core businesses reported at 5,932.70 million baht, increased by 93.75 million baht (1.6% YoY), mainly due to the increase in brokerage fee income by 22.58 million baht (2.8% YoY) to 825.27 million baht following increasing market trading volume. Banking fee income was reported at 3,778.97 million baht, increased by 35.25 million baht (0.9% YoY) from the improvement in bancassurance business. Moreover, the Company recorded the investment banking fee amounting 70.76 million baht from underwriting and advisory services during the year. Nonetheless, asset management fee was at 1,141.36 million baht, remained stable comparing to the previous year.

### (4) Bad debt, doubtful accounts and impairment loss of debt securities

In 2016, The Company set up provision for the year at 3,972.37 million baht, accounted for 1.72% of average loan, and decreased comparing with 5,277.42 million baht (YoY), mainly due to the improved asset quality of the loan portfolio. Generally, the provision still remained at a caution level amidst the environment of high economic uncertainty. TISCO Bank's provision included the setup of excess loan loss reserve of 1,943 million baht from the previous year, to cushion against potential business volatility. Hence, if excluded the setup of excess reserve, the provision would report at 0.88% of average loan.

### (5) Operating Expenses

Non-interest expenses were 6,541.03 million baht, increased by 1,014.01 million baht (18.3% YoY), mainly from the increase in variable expenses associated with revenue growth. The Company still maintained effective operating cost control, resulting in low cost to income ratio at 39.0%.

### (6) Corporate Income Tax

In 2016, the corporate income tax was 1,220.41 million baht, equivalent to the effective tax rate of 19.5%, which remained at the same level as in 2015.

### 14.2 Financial Position

# (1) Assets

As of December 31, 2016, the Company's total assets were 271,272.40 million baht, decreased by 3.2% (YoY) mainly due to the decline in loan portfolio from 238,259.84 million baht to 224,934.00 million baht (5.6% YoY) and the decrease in investments from 8,332.42 million baht to 7,188.84 million baht (13.7% YoY).

	December 31, 2015		December 3:		
Assets	Amount	%	Amount	%	% Change
	(Bt. million)		(Bt. million)		
Cash	1,101.29	0.4	1,149.00	0.4	4.3
Interbank and Money Market Items	31,162.64	11.1	38,067.42	14.0	22.2
Investment in Fixed income	6,749.25	2.4	5,536.85	2.0	(20.9)
Investment in Equity	1,583.17	0.6	1,652.00	0.6	4.4
Investment in Subsidiaries	284.11	0.1	442.75	0.2	55.8
Corporate Loans	43,327.30	15.5	46,509.94	17.1	7.3
Retail Loans	174,531.55	62.3	161,492.31	59.5	(7.5)
Commercial Loans	19,888.60	7.1	16,454.07	6.1	(17.3)
Other Loans	512.38	0.2	477.68	0.2	(6.8)
Allowance for doubtful accounts and					
for loss on debt restructuring	(6,168.27)	(2.2)	(7,983.64)	(2.9)	29.4
Other Assets	7,321.65	2.6	7,474.01	2.8	2.2
Total – The Company	280,293.68	100.0	271,272.40	100.0	(3.2)

Table 3: Assets Breakdown as of December 31, 2015 and 2016

# (a) Investments

As of December 31, 2016, the investment was 7,188.85 million baht decreased by 1,143.57 million baht (13.7% YoY) due to a decrease in fixed income investment.

# (b) Loans and Receivables Breakdown

Total loans and receivables as of December 31, 2016 were 224,934.00 million baht, declined by 13,325.83 million baht (5.6% YoY), following weak domestic economy and the slow recovery in domestic auto market. The composition of loan portfolio was 71.8% of retail loans, 20.7% of corporate loans, 7.3% of commercial loans and 0.2% of other loans.



Table 4: Loans and Receivables Breakdown as of December 31, 2015 and 2016

	December 3	31, 2015	December 3	31, 2016	
Type of Business	Amount	%	Amount	%	% Change
	(Bt. million)	70	(Bt. million)	-70	
Manufacturing and commerce	12,126.50	5.1	10,496.69	4.7	(13.4)
Real estate and construction	11,987.70	5.0	11,696.34	5.2	(2.4)
Public utilities and services	18,837.43	7.9	23,908.50	10.6	26.9
Agriculture and mining	375.67	0.2	408.41	0.2	8.7
Corporate Loans	43,327.30	18.2	46,509.94	20.7	7.3
<b>Commercial Loans</b>	19,888.60	8.3	16,454.07	7.3	(17.3)
Hire purchase	152,907.78	64.2	137,285.30	61.0	(10.2)
Mortgage	1,224.55	0.5	978.81	0.4	(20.1)
Consumption	20,399.23	8.6	23,228.20	10.3	13.9
Retail Loans	174,531.55	73.3	161,492.31	71.8	(7.5)
Others	512.38	0.2	477.68	0.2	(6.8)
Total – The Company	238,259.84	100.0	224,934.00	100.0	(5.6)

# (c) Non-performing Loans

In 2016, the NPL ratio was reported at 2.54%, decreased from 3.23% (YoY). NPL ratio of retail loan, corporate loan, and commercial loan were 2.91%, 0.89%, and 3.62% respectively. Total NPLs reported at 5,710.14 million baht, decreased by 1,990.69 million baht (25.9% YoY), which comprised of 5,120.99 million baht from the Bank and 589.15 million baht from other subsidiaries. The NPL amount continually declined (YoY) driven by the improved credit quality of the core loan portfolio, which consists of hire purchase loan and corporate loan, together with the NPL of commercial loan that reverted back to normal, following the effective credit control. Furthermore, at the end of 2016, the Company reclassified Sahaviriya Steel Industries Pcl. (SSI) from non-performing loan to special mention loan after the Central Bankruptcy Court approved the debt rehabilitation plan.

Table 5: NPLs Breakdown by Area as of December 31, 2015 and 2016

	D	ecember 31, 201	L <b>5</b>	ı	016		
Type of Business	% NPL	Amount (Bt. million)	%	% NPL	Amount (Bt. million)	%	% Change
Manufacturing and commerce	8.08	979.54	12.7	1.78	187.21	3.3	(80.9)
Real estate and construction	0.79	94.42	1.2	0.70	81.57	1.4	(13.6)
Public utilities and services	0.57	107.26	1.4	0.52	123.39	2.2	15.0
Agriculture and mining	2.09	7.86	0.1	4.85	19.83	0.3	152.3
Total NPL - Corporate Loans	2.74	1,189.08	15.4	0.89	412.01	7.2	(65.4)
NPL-Commercial Loans	2.03	404.66	5.3	3.62	595.16	10.4	47.1
Hire purchase	3.53	5,403.58	70.2	2.94	4,042.75	70.8	(25.2)
Mortgage Consumption	6.67 3.04	81.62 619.51	1.1 8.0	9.32 2.44	91.24 567.17	1.6 9.9	11.8 (8.4)
Total NPL - Retail Loans	3.50	6,104.71	79.3	2.91	4,701.16	82.3	(23.Ó)
Others	0.46	2.38	0.0	0.38	1.81	0.0	(24.0)
Total NPL – The Company	3.23	7,700.83	100	2.54	5,710.14	100.0	(25.9)

# (d) Allowance for Doubtful Accounts and Loss on Debt Restructuring

As of the year 2016, loan loss reserve of the Company was 7,983.64 million baht while total loan loss reserve of the Bank was 7,500.53 million baht which was higher than the minimum loan loss reserve required by the Bank of Thailand at 4,426.91 million baht or accounted 169.43% of minimum loan loss reserve requirement. The loan loss provision coverage ratio at the end of 2016 increased to 139.8%.



Table 6: Allowance for doubtful accounts – classified by the receivables classification of TISCO Bank

December 31, 2015 and 2016

Type of receivables	December 31, 2015	%	December 31, 2016	%	%
classification	(Bt. million)	70	(Bt. million)	70	Change
Pass	1,871	33.6	2,658	35.5	42.1
Special mentioned	1,163	20.9	2,041	27.3	75.6
Substandard	931	16.7	827	11.0	(11.2)
Doubtful	599	10.8	416	5.6	(30.6)
Doubtful of loss	694	12.5	273	3.6	(60.7)
Excess Provision	312	5.6	1,276	17.0	309.0
Total	5,570	100.0	7,491	100.0	34.5

### (2) Liabilities

As of December 31, 2016, total liabilities were 239,946.86 million baht, decreased by 4.8% (YoY), due to the decrease in total deposits from 165,281.11 million baht to 161,034.44 million baht (2.6% YoY), the decrease in interbank and money market from 10,030.06 million baht to 5,196.60 million baht (48.2% YoY) and the decline in debentures from 67,582.00 million baht to 64,362.00 million baht (4.8% YoY). The liabilities mix comprised of 67.1% total deposits including bill of exchange, 2.2% interbank and money market items, 26.8% debentures, and 3.9% other liabilities.

Table 7: Liabilities Breakdown by Area as of December 31, 2015 and 2016

	December 31, 2015 December 31, 2016			, 2016	01
Type of Borrowings	Amount (Bt. million)	%	Amount (Bt. million)	%	% Change
Deposits	165,281.11	65.6	161,034.44	67.1	(2.6)
Interbank and money market items	10,030.06	4.0	5,196.60	2.2	(48.2)
Debentures	67,582.00	26.8	64,362.00	26.8	(4.8)
Others	9,206.18	3.7	9,353.82	3.9	1.6
Total – The Company	252,099.35	100.0	239,946.86	100.0	(4.8)

# (3) Shareholders' Equity

As of December 31, 2016, shareholders' equity was 31,325.54 million baht, increased by 3,131.21 million baht (11.1% YoY) from an increase in retained earnings of the year 2016. As a result, the book value per share (BVPS) as of December 31, 2016 was 39.12 baht per share, increased from 35.21 baht per share (YoY).

# (4) Liquidity

As of December 31, 2016, The Company's cash was 1,149.01 million baht, increased by 4.3% (YoY). There was net cash flows used in operating activities total of 14,969.52 million baht mainly contributed by the lower of short-term debts issued and borrowings. There was net cash flow from investing activities totaled 757.82 million baht, contributed by the cash received from the disposal of investment in securities held for investment. Meanwhile, the net cash flows from financing activities totaled 14,259.41 million baht, contributed by the cash received from the issuance of long-term debenture.

# (5) Sources and Uses of Funds

As of December 31, 2016, the funding structure as shown in the consolidated financial statement comprised of 239,946.86 million baht in liabilities and 31,325.54 million baht in shareholders' equity, resulting in a debt-to-equity ratio of 7.7 times. The major source of funds on liabilities side was deposits, which accounted for 59.4% of total source of funds. Other sources of funds included interbank and money market items accounted for 1.9% of total source of funds, 27.2% of debenture and others liability, and 11.5% of shareholders' equity, respectively. The Company's major use of funds was loans, amounting 224,934.00 million baht, resulting in a loan-to-deposit ratio of 139.7%. The other uses of funds include interbank and money market items, and various securities.

# (6) Contingent liabilities

As of December 31, 2016, TISCO Bank, a subsidiary of The Company, had avals, guarantees, and commitments totaled 2,226.19 million baht, decreased by 4.7% (YoY) mainly driven by the lower of avals.

<sup>&</sup>lt;sup>1</sup> Deposit includes short-term borrowings from the Bank's regular client base



### 14.3 Business Segment Performances

### (1) Banking Business

#### Loans

Total loans and receivables as of December 31, 2016 were 224,934.00 million baht, declined by 13,325.83 million baht (5.6% YoY), following gradual recovery economy and the slow recovery in domestic auto market. The composition of loan portfolio was 71.8% of retail loans, 20.7% of corporate loans, 7.3% of commercial loans and 0.2% of other loans.

## **Corporate Lending**

Corporate lending portfolio totaled 46,509.94 million baht, increased by 3,182.64 million baht (7.3% YoY), mainly due to the loan drawdown from the clients in public utilities and services sector.

# **Commercial Lending**

Commercial lending portfolio totaled 16,454.07 million baht, dropped by 3,434.54 million baht (17.3% YoY) primarily from the decline in loan demand in logistic sector and Car Inventory Financing.

### **Retail Lending**

Retail lending portfolio totaled 161,492.31 million baht or decreased by 7.5% (YoY), where the portfolio consisted of 85.0% car and motorcycle hire purchase, 14.4% consumer loans and 0.6% mortgage loans. The outstanding hire purchase loans totaled 137,285.30 million baht, declined by 10.2% (YoY), resulting from the weak domestic consumption and high level of household debt. The domestic car sale in 2016 was 768,788 units, decreased by 3.9% (YoY), compared to 799,632 units in 2015. The car penetration rate of TISCO for the year 2016 reported at 8.0%. Meanwhile, consumer loans amounted 23,228.20 million baht, increased by 2,828.97 million baht (13.9% YoY).

#### **Other Loans**

Other loans portfolio totaled 477.68 million baht, decreased by 34.70 million baht (6.8% YoY).

#### Deposits

Total deposits and borrowings totaled 225,396.44 million baht, decreased by 3.2% (YoY). Total deposits totaled 161,034.44 million baht, decreased by 4,246.67 million baht (2.6% YoY), while debentures totaled 64,362.00 million baht, decreased by 3,220.00 million baht (4.8% YoY). As of December 31, 2016, the Bank had liquid assets totaling 43,336.86 million baht or 19.2% of total deposits and borrowings.

December 31, 2015 December 31, 2016 **Type of Deposits** % Change **Amount** Amount % % (Bt. million) (Bt. million) 1.9 3,690.70 18.2 Current accounts 3,122.04 2.3 Saving accounts 48,272.47 29.2 51,928.03 32.2 7.6 14,839.89 Fixed accounts 17,734.17 (16.3)10.7 9.2 Negotiate certificate deposit 89,215.51 54.0 84,608.90 52.5 (5.2)Short-term borrowings 6,936.92 4.2 5,966.92 3.7 (14.0)**Total deposits** 165,281.11 100.0 161,034.44 100.0 (2.6)

Table 8: Deposits Structure as of December 31, 2015 and 2016

# (2) Securities Business

In 2016, average daily turnover of TISCO Securities was 2,152.29 million baht, increased by 1.9% (YoY) from 2,112.53 million baht, following an increase in market trading volume during the capital market volatility. In addition, TISCO Securities reported brokerage fee income growth of 2.8% (YoY) totaled 825.27 million baht. Nonetheless, TISCO Securities' market share declined from 2.8% to 2.4% (YoY). The market share of retail investors decreased from 1.9% to 1.6% (YoY), while the market share of local institution sector (excluding proprietary trading) declined from 7.0% to 6.1% (YoY). Moreover, the market share of foreign institution sector decreased from 3.3% to 2.5% (YoY). All in all, TISCO brokerage volume comprised of 30.0% of local institutions, 30.7% of foreign institutions, and 39.3% of retail customers.

# (3) Asset Management Business

As of December 31, 2016, assets under management of TISCO Asset Management Co., Ltd. was reported at 193,162.42 million baht, increased by 8.2% (YoY), mainly from the growth in all business areas. The fee income from asset management in 2016 totaled 1,141.36 million baht, remained stable comparing to the previous year. Throughout the year 2016,



TISCO Asset Management Co., Ltd. continuously issued various types of mutual funds corresponding to market demands, namely Equity Trigger funds and Foreign Investment Fund (FIF) including fixed income funds and equity funds.

The composition of total asset under management was 67.9% provident fund, 13.8% private fund, and 18.3% mutual fund. Total market share of TISCO Asset Management Co., Ltd. in 2016 was 3.1%, ranking 9th in the market. The market share of provident fund was 13.5%, ranking 3rd in the market. The market share of private fund was 3.6%, ranking 8th in the market. For mutual fund, the market share was 0.8%, ranking 16th in the market.

Table 9: Assets under Management Breakdown by Type of Fund as of December 31, 2015 and 2016

Type of Fund	December 31	, 2015	015 December 31, 2016			
	Amount	%	Amount	%	% Change	
	(Bt. million)	-70	(Bt. million)	70		
Provident Fund	118,736.97	66.5	131,073.24	67.9	10.4	
Private Fund	26,413.25	14.8	26,732.95	13.8	1.2	
Mutual Fund	33,404.36	18.7	35,356.24	18.3	5.8	
Total	178,554.58	100.0	193,162.42	100.0	8.2	

# 14.4 Capital Requirements

As of December 31, 2016, TISCO Group's internal capital stood at 28,817.88 million baht comprising of Tier-I capital and available reserve adjustment. The integrated risk capital increased by 450.16 million baht from the end of 2015 to 10,268.02 million baht, mainly resulting from an increase in credit risk capital. In addition, the capital surplus remained strong at 18,549.86 million baht or 64.4% of total capital.

Comparing to the end of year 2015, the credit risk capital stood at 7,721.47 million baht, which increased by 686.55 million baht or 9.8% following some conservative adjustment in risk capital buffer, while loan portfolio contracted by 5.6% during the year. The non-performing loan of TISCO Group decreased from 3.2% to 2.5% compared to the end of 2015.

The market risk capital decreased from 495.33 million baht to 204.62 million baht, resulting from a decrease in risk capital of investment portfolio. Meanwhile, the overall duration gap decreased to 0.78 year, which was in a manageable level. The assets duration increased from 1.47 year to 1.48 year, while the liabilities duration excluding saving and current accounts, which are less sensitive to the interest rate movement, rose from 0.56 year to 0.70 year.

Table 10: Average Duration Mismatch of Assets and Liabilities and Its Impact

Type of Fund	Duration	(years)	1-Y Net interest income change to 1% interest rate increase (Bt. million)		
	2015	2016	2015	2016	
Assets	1.47	1.48	1,065.92	1,123.32	
Liabilities*	0.56	0.70	(1,317.18)	(1,066.34)	
Net Gap	0.91	0.78	(251.25)	56.98	

Note: \* Exclude saving and current account

In terms of regulatory capital requirement of the Bank and Securities Company, the positions were strong and sufficient levels to cushion for the expansion of asset in the future. At the end of 2016, the projected regulatory capital adequacy ratio based on IRB approach (BIS ratio) of the bank stood at 19.59%, remaining higher than the 9.125% required by the Bank of Thailand. While Tier-II and Tier-II capital adequacy ratio stood at 14.73% and 4.86%, respectively, in which Tier-I capital adequacy ratio also remained higher than the minimum requirement at 6.625%. Meanwhile, the net capital rule (NCR) of TISCO Securities Co., Ltd. stood at 85.73%, which was higher than the minimum required ratio by the SEC of 7.0%.

Table 10: Capital Adequacy Ratio as of December 31, 2015 and 2016

	December 31, 2015 <sup>/1</sup> (%)	December 31, 2016 <sup>/1</sup> (%)
Tier-I Capital	13.98	14.73
Total Capital	18.01	19.59

<sup>&</sup>lt;sup>/1</sup> Applied IRB approach



# 14.5 Credit Rating

The Company got credit rating 'A-' and rating outlook "Stable" as at April 8, 2016 from TISCO Rating Co., Ltd. The ratings reflect the Company's strong asset quality, capital base, profitability. The detail of credit ratings is shown as follows;

Credit Rating (Unsolicited Rating)	Announcement Date April 8, 2016		
Company Rating	A-		
Rating Outlook	Stable		

# 14.6 Forward Looking

Macro environment that impacted to the Company's operating performance can be categorized into 3 key factors including domestic and global economy, market interest rate trend, and industry car sales. The details are provided as follows;

Domestic economic outlook in 2017 is expected to grow at moderate level amidst various risk factors from both internal and external. The key economic growth drivers accelerating government's budget spending and infrastructure investment project. While the private investment shown low recovery sign among stable economic and political condition. However, private consumption still faces the high level of household debt. In addition, the export tends to improve as global economic conditions rebound.

On market interest rate, the Company expects the Bank of Thailand will continue accommodative monetary policy by maintaining the policy rate at 1.50%. Furthermore, the Bank of Thailand also has room for further policy easing in case of the inflation rate grows more than the projected target. The outlook of domestic car sales, a leading indicator that contribute to hire purchase business, is expected to grow modestly from 2016 with the improving drought situation and the release from first car buyers scheme in 2011.

Amidst the backdrop of domestic economic volatility, the company will continue to follow our focused strategies, good corporate governance, prudent business practice as well as strong risk management disciplines, in order to ensure business continuity & resiliency in the long run.

Certification of the accuracy of information



# **Certification of the Accuracy of Information**

The Company has examined the information contained in this annual registration statement and hereby certify that the information contained herein is neither false nor misleading nor missing any material information. The Company further certify that:

- (1) The financial statements and financial summary in this registration statement present fairly, in all material respects, the financial position, the results of the operations and cash flows of the Company and subsidiary companies.
- (2) The Company provides sound information disclosure systems to ensure that the Company has accurately disclosed all the Company's and subsidiary companies' material information and that all the procedures of the said systems were followed properly.
- (3) The Company provides reliable internal control system and ensure that the Company has comprehensively complied with the said system. Moreover, the Company has reported the internal control assessment as of February 9, 2017 to the auditor and the Audit Committee. The information presented includes errors and significant changes, if any, of the internal control systems as well as any misconduct which might have an effect on the preparation of the Company's and subsidiary companies' financial statements.

In order to ensure the authenticity and the wholeness of the said documents, the Company authorizes Mr. Pairat Srivilairit or Mr. Kontee Sunthornpradit to sign every page of each document. If any document does not contain the signature of Mr. Pairat Srivilairit or Mr. Kontee Sunthornpradit, the Company will deem that such document is not the document that the Company certified.

Name	Position	Signature	
Ms. Oranuch Apisaksirikul	Director, Chairperson of the Executive Board and Group Chief Executive, TISCO Group	Oranuch Apisaksirikul	

	Name	Position	Signature
Authorised Signatory	Mr. Pairat Srivilairit	Corporate Secretary	<u>Pairat Srivilairit</u>
Authorised Signatory	Mr. Kontee Sunthornpradit	Head of Planning & Budgeting	Kontee Sunthornpradit

# **Attachment 1**

Details of Directors, Management, Controlling Persons, and Corporate Secretary

### Attachment 1 Details of Directors, Management, Controlling Persons and Corporate Secretary

Name of	Age	Total	Family Education /		Work Ex	operience within 5 years	
Director, Management and Controlling Person	(years)	Shareholding <sup>/1</sup> (shares)	Relationship Director's Training Course Program with other Management	Period	Position	Company / Organization	Type of Business
Ir. Pliu Mangkornkanok	68	Common 2,221,010	- Master of Business Administration (Finance)		TISCO Group		
hairman of the Board of Directors		Preferred -	University of California at Los Angeles, USA	2012-Present	Independent Director	TISCO Financial Group Public Company Limited	Holding Company
dependent Director			Master of Science (Industrial Engineering)	2010-Present	Chairman of the Board of Directors		
			Stanford University, USA	2009-2010	Chairman of the Executive Board		
ne Director's date of first appointment:			Bachelor of Engineering (Industrial Engineering)		Group Chief Executive Officer		
ptember 2, 2008			Chulalongkorn University	2008-2010	Director		
			- Certificate of Capital Market Academy Leadership Progra		Independent Director	TISCO Bank Public Company Limited	Bank
e Director's date of latest appointment:			(Class of 10th)	2009-Present	Chairman of the Board of Directors		
ril 21, 2016			Capital Market Academy	2011-Present	Vice President	TISCO Foundation	Foundation
			- Directors Certification Program	1990-2012	Director		
			- Role of the Chairman Program		Other Company with Conflict of Interest		
			- Audit Committee Program		-		
			Thai Institute of Directors Association		Others Listed Company		
			- Executive Program in Energy Literacy for a Sustainable I	Future 2016-Present	Vice Chairman	Star Petroleum Refining Public Company Limited	Refinery
			Thailand Energy Academy Class 5		Member of Human Resources Committee		
				2012-Present	Independent Director		
					Chairman of the Audit Committee		
				2012-2015	Chairman of the Nomination and Remuneration Committee		
					Others Non-Listed Company		
				2011-Present	Director	Chuchawal-Royal Haskoning Limited	Engineering Consultant
				2010-Present	Director	Design 103 International Limited	Architect Consultant
				1973-2012	Director	Rama Textile Industry Company Limited	Manufacturer of Yarn
				2010-2011	Director	Solido Company Limited	Restaurant
					Others Organization		
				2015-Present	Advisor	Thai Institute of Directors Association	Association
				2007-2015	Vice Chairman		
				2011-Present	Director	Sem Pringpuangkeo Foundation	Foundation
				2004-Present	Councilor	Thailand Management Association	Association
				2013-2015	Honorary Director	International School of Engineering,	Academic Institute
						Faculty of Engineering, Chulalongkorn University	
r. Hon Kit Shing	39	Common -	- Bachelor of Science (Economics)		TISCO Group	, , , , , , , , , , , , , , , , , , , ,	
1r. Alexander H. Shing)		Preferred -	Massachusetts Institute of Technology, USA	2010-Present	Vice Chairman of the Board of Directors	TISCO Financial Group Public Company Limited	Holding Company
ce Chairman of the Board of Directors				2008-Present	Member of the Nomination and Compensation Committee		
ember of the Nomination and				2010-2012	Member of the Executive Board		
ompensation Committee				2009-2010	Vice Chairman of the Executive Board		
•				2008-2010	Director		
ne Director's date of first appointment:				2010-2014	Vice Chairman of the Board of Directors	TISCO Bank Public Company Limited	Bank
eptember 2, 2008				2010-2012	Member of the Executive Board	, , , , , , , , , , , , , , , , , , ,	
				2009-2010	Chairman of the Executive Board		
ne Director's date of latest appointment:				2007-2010	Director		
oril 21, 2016	1				Other Company with Conflict of Interest		
•					-		
					Others Listed Company		
					Others New Vista d Commence		
					Others Non-Listed Company		
				2015-Present	Chairman and Chief Executive Officer	Cottonwood Management, LLC.	Real Estate
				2012-Present	Managing Director	Capcelona Advisors, LLC.	Consultant Service
				2008-Present	Senior Advisor	CDIB & Partners Investment Holding Corporation	Investment
				2005-2011	Managing Director	Quintus Capital Group Limited	Investment
	1	1	1		Others Organization	1	(

Name of	Age	Total	Family	Education /		Work E	xperience within 5 years	
Director, Management and Controlling Person	(years)	Shareholding <sup>/1</sup> (shares)	Relationship with other Management	Director's Training Course Program	Period	Position	Company / Organization	Type of Business
. Ms. Oranuch Apisaksirikul		Common -	-	Honorary of Doctor of Philosophy (Business Administration)		TISCO Group		
Director		Preferred -		Western University	2010-Present	Chairperson of the Executive Board	TISCO Financial Group Public Company Limited	Holding Company
Chairman of the Executive Board				Master of Business Administration (Finance)	2008-Present	Director		
(Authorized Signatory)				Bachelor of Laws	2010-2016	Group Chief Executive		
				Bachelor of Accountancy (Accounting & Commerce)	2009-2010	Member of the Executive Board		
The Director's date of first appointment:				Thammasat University		President		
September 2, 2008				- Certificate of Capital Market Academy Leadership Program	2013-2014	Acting Head of Business Strategy & Development		
				Capital Market Academy	2010-Present	Chairperson of the Executive Board	TISCO Bank Public Company Limited	Bank
The Director's date of latest appointment:				- Directors Certification Program	2005-Present	Director		
April 21, 2016				- IOD Anti-Corruption Training Program for Corporate	2011-Present	Director	TISCO Foundation	Foundation
				and Executives	2011-Present	Director	TISCO Learning Center Company Limited	Services
				Thai Institute of Directors Association	2014-Present	Chairperson of the Board	TISCO Securities Company Limited	Securities
				- Top Executive Program in Commerce and Trade (TEPCoT 5)	2014-Present	Member of the Audit Committee		
				Commerce Academy	2010-2011	Chairperson of the Board		
				- Thailand Insurance Leadership Program	2009-2011	Director		
				OIC Advanced Insurance Institue		Member of the Audit Committee		
				- Advance Security Management Program (ASMP 4)	2014-Present	Chairperson of the Board	TISCO Asset Management Company Limited	Asset Management
				The Association National Defence College of Thailnd	2014-Present	Member of the Audit Committee		
				- Thammasat Leadership Program (TLP 2)	2010-2011	Chairperson of the Board		
				Thammasat University	2009-2011	Director		
				- Bhumipalung Phandin Program		Member of the Audit Committee		
				Chulalongkorn University	2010-2011	Chairperson of the Board	TISCO Information Technology Company Limited	Information Technology
				- Certificate of Thailand Energy Academy (TEA 8)	2009-2011	Director		
				Thailand Energy Academy		Other Company with Conflict of Interest		
				- Intermediate certificate Course - Good Governance for		=		
				Medical Executives Class 5		Others Listed Company		
				King Prajadhipok's Institute and The Medical Council of		=		
				Thailand		Others Non-Listed Company -		
					1	Others Organization		
					2015-Present	Chairman of SHIFT Fund Facility Investment Committee	The United Nations Capital Development Fund (UNCDF), Regional Office Based in Thailand	non-profit organization
					2015-Present	Director	Thai Listed Companies Association	Association
					2012-2013	Member of Risk Management Subcommittee	Government Pension Fund	Asset Management
					2010-2011	Advisor to the Risk Management Subcommittee		

Name of	Age	Total	Family Education /		Work Exp	erience within 5 years	
Director, Management and Controlling Person	(years)	Shareholding <sup>/1</sup> (shares)	Relationship Director's Training Course Program with other Management	Period	Position	Company / Organization	Type of Business
Assoc. Prof. Dr. Angkarat Priebjrivat     Independent Director     Chairperson of the Audit Committee	62	Common - Preferred -	- Doctor of Philosophy (Accounting) New York University, USA Master of Science (Accounting)	Apr2013-Present 2008-Present	TISCO Group Chairperson of the Audit Committee Independent Director	TISCO Financial Group Public Company Limited	Holding Company
The Director's date of first appointment: September 2, 2008			Bachelor of Business Administration (Accounting) Thammasat University - Certificate of Capital Market Academy Leadership Program Capital Market Academy	2011-Apr2013 2008-2011 Apr2013-Present Apr2013-Present	Advisor to the Audit Committee Chairperson of the Audit Committee Chairperson of the Audit Committee Independent Director	TISCO Bank Public Company Limited	Bank
The Director's date of latest appointment: April 21, 2016			- Certificate in International Financial Reporting Standards (IFRS) The Institute of Chartered Accountants in England and Wales (ICAEW) - Directors Certification Program	2007-2011 2005-2011	Chairperson of the Audit Committee Independent Director Other Company with Conflict of Interest Others Listed Company		
			Directors Accreditation Program     Audit Committee Program     Monitoring the System of Internal Control and Risk     Management Program     Monitoring the Internal Audit Function Program	2014-2015 2008-2015	Chairperson of Risk Management Committee Independent Director Chairperson of the Audit Committee Others Non-Listed Company	COL Public Company Limited	Supplier of full line office products
			Monitoring tree Internal Adult tributor Program     Monitoring Fraud Risk Management Program     Role of the Chairman Program     Anti Corruption for Executive Program	2016-present 2011-2012	Others Organization Member of Risk Management Subcommittee Advisor to the Audit Committee	State Railway of Thailand	State Enterprise
			Thai Institute of Directors Association	2014-Present	Director Member of the Audit Committee	The Tourism Authority of Thailand	State Enterprise
				2012-2016 2012-Present 2002-Present	Advisor to the Audit Committee Member of the Audit Committee Government Accounting Standards Committee	Government Pension Fund Thai Public Broadcasting Service (Thai PBS) The Comptroller General's Department,	Asset Management Government Office Government Office
				1997-2016	Associate Professor	Ministry of Finance National Institute of Development Administration (NIDA)	Educational Institute
				1992-Present 2009-2015	Advisor to the Listing and Disclosure Department  Member, Accounting and Corporate Governance Steering Group	The Stock Exchange of Thailand Securities and Exchange Commission	Stock Exchange Independent State Agency
				2006-2015	Chairperson of the Supervisory Committee	The ABF Thailand Bond Index Fund	Fund
				2012-2013 2004-2012 2002-2012	Subcommittee on Finance, Budget, and Investment Independent Director (Accounting Specialist) Advisor to the Audit Committee	Mass Rapid Transit Authority of Thailand Association of Investment Management Companies TOT Corporation Public Company Limited	Transportation & Logistics Association Communication
5. Prof. Dr. Pranee Tinakorn Independent Director Chairperson of the Nomination and	67	Common - Preferred -	- Doctor of Philosophy (Economics) Master of Arts (Economics) University of Pennsylvania, USA	Apr2013-Present 2008-Present	TISCO Group Chairperson of the Nomination and Compensation Committee Independent Director	TISCO Financial Group Public Company Limited	Holding Company
Compensation Committee  The Director's date of first appointment: September 2, 2008			Bachelor of Arts (Economics) Swarthmore College, USA - How to Develop a Risk Management Plan - Directors Certification Program - Directors Accreditation Program	2008-2013 2009-2013	Member of the Audit Committee Independent Director Member of the Audit Committee Other Company with Conflict of Interest	TISCO Bank Public Company Limited	Bank
The Director's date of latest appointment: April 21, 2016			- Financial Institutions Governance Program - Audit Committee Program - Monitoring the System of Internal Control and Risk Management Program		Others Listed Company - Others Non-Listed Company -		
			Monitoring the Internal Audit Function Program     Monitoring Fraud Risk Management Program	2009-Present	Others Organization University Council Director	Krirk University	Academic Institute
			- Anti-Corruption for Executive Program - Role of the Compensation Committee	2008-Present 2005-Present	Executive Director of TDRI Member of TDRI Council of Trustees	Thailand Development Research Institute (TDRI)	Foundation
			Thai Institute of Directors Association	2012-2016 1979-2013 2011-2012	Board of Governors Professor of Economics Subcommitee on Improvement of Financial and Budget System	Thai Public Broadcasting Service (Thai PBS) Thammasat University The Office of the Public Sector Development	Government Office Academic Institute Government Office
				2010-2011	under Public Sector Development Committee Director	Commission National Reform Committee	Independent State Agency

Name of	Age	Total	Family	Education /		Work Expe	rience within 5 years	
Director, Management and Controlling Person	(years)	Shareholding <sup>/1</sup> (shares)	Relationship with other Management	Director's Training Course Program	Period	Position	Company / Organization	Type of Business
6. Ms. Patareeya Benjapolchai	62	Common -	-	Master of Business Administration		TISCO Group		
Independent Director		Preferred -		Thammasat University	Aug2013-Present		TISCO Financial Group Public Company Limited	Holding Company
Chairperson of the Corporate Governance				Bachelor of Accountancy (Accounting)	2011-Present	Member of the Audit Committee		
Committee				Chulalongkorn University	2010-Present	Independent Director		
Member of the Audit Committee				- Certificate of Capital Market Academy Leadership Program	2011-Present	Independent Director	TISCO Bank Public Company Limited	Bank
				Capital Market Academy		Member of the Audit Committee		
The Director's date of first appointment:				- Certificate, The Executive Program		Other Company with Conflict of Interest		
June 11, 2010				University of Michigan, USA				
T 5:				- Certificate, Advanced Accounting and Auditing	2011 5	Others Listed Company	MOOT D. LI'. O	
The Director's date of latest appointment:				Chulalongkorn University - Driving Company Success with IT Governance	2014-Present	Independent Director Chairperson of the Audit Committee	MCOT Public Company Limited	Mass Communication
April 21, 2016				- Driving Company Success with 11 Governance - Directors Certification Program		Member of Remuneration Committee		
April 21, 2016				- Financial Institutions Governance Program		Member of Corporate Governance Committee		
				- Director Certification Program Update	2016-Present	Independent Director	Thaicom Public Company Limited	Telecommunications
				Thai Institute of Directors Association	2010-FleSelit	Member of Audit Committee	Thatcom Fublic Company Limited	releconfindinations
				- The Institute of Directors (UK) Annual Convention 2016		Chairperson of Nomination and Corporate Governance Committee		
				"Thriving in a Changing World"		Others Non-Listed Company		
				Institute of Directors	2013-Present	Independent Director and Chairperson of the Audit Committee	Bangkok Glass Publc Company Limited	Packaging Material and Container
				Andrew of Birectors	2010-Present	Director	Baan Ruam Tang Fhun Company Limited	Property Development
					2002-Present	Director	Krabi Petra Company Limited	Property Development
						Others Organization	, ,	
					2013-Present	Director, Revolving Fund Evaluation Committee	Ministry of Finance	Government Office
					2013-Present	Member of the SET AWARD Committee	The Stock Exchange of Thailand	Stock Exchange
					2013-Present	Corporate Governance Committee	_	
					2006-2010	President and Executive Committee		
					2013-Present	Director	Thai Institute of Directors Association	Association
					2011-2014	Director, Award Committee, Board of the Year Award		
					2009-2010	Member of "Board of the Year" Nomination Committee		
					2011-Present	Ethics Committee	Federation of Accounting Professions Under	Private Sector
					2011-2016	Chairperson of the Audit Committee	The Office of the Agricultural Futures Trading Commission	Ministry of Commerce
					2010-Present	Advisor	Thai Listed Companies Association	Association
					2010-2013	Audit Committee	Office of the Permanent Secretary for Defence,	Government Office
							Ministry of Defence	
					2010-Present	Associate Judge	The Central Intellectual Property and International Trade Court	Court
					2010-Present	Directors' Responsibilities Steering Committee	The Securities and Exchange Commission	Independent State Agency
					2007-Present	Honorary Advisor	The Institute of Internal Auditors of Thailand	Associate
					2008-2012	Directors on Foreign Business Committee	Department of Business Development,	Government Office
							Ministry of Commerce	

Name of	Age	Total	Family Education / Work Experience within 5 years					
Director, Management and Controlling Person	(years)	Shareholding <sup>/1</sup> (shares)	Relationship with other Management	Director's Training Course Program	Period	Position	Company / Organization	Type of Business
7. Ms. Panada Kanokwat Independent Director Member of the Corporate Governance Committee  The Director's date of first appointment: September 2, 2008  The Director's date of latest appointment: April 21, 2016	67	Common - Preferred -	-	Master of Business Administration (Banking & Finance) North Texas State University, USA Bachelor of Business Administration (Accounting) Thammasat University - Certificate of Capital Market Academy Leadership Program Capital Market Academy - Certificate of Executive Program in International Management Stanford-National University of Singapore - Certificate of Building, Leading & Sustaining Innovation	Apr2014-Present 2008-Present 2013-2014 2011-2013 2008-2011 2013-2014 2008-2014 2011-2013 2008-2011	TISCO Group  Member of the Corporate Governance Committee Independent Director Member of the Audit Committee Chairperson of the Audit Committee Member of the Audit Committee Member of the Audit Committee Independent Director Chairperson of the Audit Committee Member of the Audit Committee Member of the Audit Committee	TISCO Financial Group Public Company Limited  TISCO Bank Public Company Limited	Holding Company  Bank
				Organization Sloan School of Management, Massachusetts Institute of Technology, USA Directors Certification Program Directors Accreditation Program Financial Institutions Governance Program Anti-Corruption for Executive Program Risk Management Committee Program Director Certification Program Update Thai Institute of Directors Association	2016-Present 2014-Present Jul2015-Present Dec2014-Present 2014-Present	Other Company with Conflict of Interest  Other Listed Company Independent Director Member of the Audit Committee Independent Director Member of the Audit Committee Others Non-Listed Company Chairperson of Audit Committee Independent Director Others Organization Member of Risk Management Subcommittee	PTT Exploration and Production Public Company Limited Global Power Synergy Public Company Limited Asia Biomass Company Limited	Oil and gas exploration and production Generate and Supply Electricity, Steam, and Processed Water Biomass Fuel Asset Management
					2010-2014	Committee, The Bacelor's Degree in Business Administration (International Program)	Faculty of Commerce and Accountancy, Thammasat University	Academic Institute
8. Prof. Dr. Teerana Bhongmakapat Independent Director Member of the Audit Committee	61	Common - Preferred -	-	Doctor of Philosophy (Economics) University of Wisconsin-Madison, USA Master of Art (Economics) Thammasat University	Apr2014-Present Apr2013-Present 2013-2014	TISCO Group  Member of the Audit Committee Independent Director  Member of the Corporate Governance Committee	TISCO Financial Group Public Company Limited	Holding Company
The Director's date of first appointment: April 22, 2013  The Director's date of latest appointment: April 21, 2016				Bachelor of Economics (Qualitative Analysis) Chulalongkorn University - Certificate of Executive Leadership Program Capital Market Academy - Driving Company Success with IT Governance	Apr2014-Present	Independent Director Member of the Audit Committee Other Company with Conflict of Interest Others Listed Company	TISCO Bank Public Company Limited	Bank
				Director Certification Program     Financial Institutions Governance Program     Director Certification Program Update     Thai Institute of Directors Association	2012-Present	Independent Director and Member of Audit Committee Others Non-Listed Company  Others Organization	Banpu Public Company Limited	Energy & Utilities Asset Management
				Audit Committee Forum 2016 "New Auditor's Report: What's in it for you?"     Federation of Accounting Professions	2016-Present 2016-Present 2016-Present 2014-2016 2012-2016 2009-2016	Member of Academic Nomination Committee Member of Academic Nomination Committee Chairman of the Research Centre Committee Journal editors Subcommittee on Law and Economics Subcommittee on Research Affairs	Ramkhamhaeng University Buriram Rajabhat University Office of National Anti-Corruption Commission	Academic Institute Academic Institute Government Office
					2013-Present 2011-Present 2006-2011 2008-2012	Director, Contemplative Education Center Professor of Economics (C11) Professor of Economics Dean, Faculty of Economics	Mahidol University Chulalongkorn University	

Name of	Age	Total	Family	Education /	Work Experience within 5 years					
Director, Management and Controlling Person	(years)	Shareholding <sup>/1</sup> (shares)	Relationship with other Management	Director's Training Course Program	Period	Position	Company / Organization	Type of Business		
					2012-2015	Subcommittee on Determination of License Fees and	Office of the National Broadcasting	Government Office		
						Price Structure in Broadcasting Services	and Telecommunications Commission (NBTC)			
					2011-2015	Chairman, Financial Institutions and Trader Supervision	Anti-Money Laundering Office (AMLO)	Government Office		
						in accordance with Anti-Money Laundering Act				
					2010-2015	Eminent Member, Anti-Money Laundering Committee (AMLO)				
					2011-2014	Advisor to Subcommittee on Monetary Policy,	The Senate of Thailand	Government Office		
					2009-2013	Finance and Budget Administration Eminent Member, Commission for Teachers	Ministry of Education	Government Office		
					2009-2013	and Education Personnel	Ministry of Education	Government office		
					2010-2012	Risk Management Committee	Government Pharmaceutical Organization	Government Office		
					2008-2012	Eminent Member, Committee on Antidumping Duties	Ministry of Commerce	Government Office		
					2000 2012	and Countervailing Subsidies	i misay or commerce	Covernment office		
					2010-2011	Member, Committee on Examination of the Guidelines for	Office of the Prime Minister	Government Office		
						the Constitutional Amendments as proposed				
						by the National Reconciliation Commission				
					2010-2011	Advisor on Macro-Economic appointed by Deputy Prime Minister				
						(Mr.Trairong Suwankiri)				
					2009-2011	Member, Committee of Projects Evaluations and				
Mr. Sathit Aungmanee	70	Common 100,03	5 -	Master of Business Administration (Finance)		Monitoring System SP2 TISCO Group				
Independent Director	/0	Preferred -	1	Fairleigh Dickinson University, USA	Jun2015-Present	Member of the Nomination and Compensation Committee	TISCO Financial Group Public Company Limited	Holding Company		
Member of the Corporate Governance		riciciica		Bachelor of Business Administration (Accounting)	Apr2014-Present	Director	113co Financial Group Fubile Company Elimited	riolaing company		
Committee				Thammasat University	May2014-Present	Member of the Corporate Governance Committee				
Member of the Nomination and				,	2013-Apr2014	Advisor to the Corporate Governance Committee				
Compensation Committee					Jan-Feb2012	NCC Ambassador				
					2009-2010	Advisor				
The Director's date of first appointment:					Apr2014-Present	Director	TISCO Bank Public Company Limited	Bank		
April 22, 2014					2011-2014	Chairman of the Board	TISCO Securities Company Limited	Securities		
						Director				
The Director's date of latest appointment:						Member of the Audit Committee				
April 21, 2016					2011-2014	Chairman of the Board	TISCO Asset Management Company Limited	Asset Management		
						Director Member of the Audit Committee				
						Other Company with Conflict of Interest				
						-				
						Others Listed Company				
						-				
						Others Non-Listed Company				
						Others Organization				
D. Mr. Takashi Kurome	47	Common -	-	Bachelor of Economics		TISCO Group				
Director		Preferred -		The University of Tokyo, Japan	Jul2016-Present	Director	TISCO Financial Group Public Company Limited	Holding Company		
Member of the Executive Board				- Directors Certification Program		Member of the Executive Board				
(Authorized Signatory)				Thai Institute of Directors Association	Jul2016-Present	Director	TISCO Bank Public Company Limited	Bank		
The Discrete de dete of first association						Member of the Executive Board				
The Director's date of first appointment:						Other Company with Conflict of Interest				
July 5, 2016						Others Listed Company				
The Director's date of latest appointment:										
July 5, 2016						Others Non-Listed Company				
, -,					Jun2016-Present	Managing Director	MHCB Consulting (Thailand) Company Limited	Consultant		
					Janzozo coche	Others Organization	Indicate Company Enriced			
		1	1	II.	1					

Name of	Age	Total	Family	Education /		Work Exp	erience within 5 years	
Director, Management and Controlling Person	(years)	Shareholding <sup>/1</sup> (shares)	Relationship with other Management	Director's Training Course Program	Period	Position	Company / Organization	Type of Business
11. Mr. Chi-Hao Sun Director Member of the Executive Board	39	Common - Preferred -	-	Master of Science (Finance) Bentley University, USA Master of Business Administration	2012-Present 2011-Present	TISCO Group  Member of the Executive Board  Director	TISCO Financial Group Public Company Limited	Holding Company
(Authorized Signatory)  The Director's date of first appointment:				Boston University, USA Bachelor of Arts (Economics)	Apr2014-Present 2012-Present	Director Member of the Executive Board Other Company with Conflict of Interest	TISCO Bank Public Company Limited	Bank
June 28, 2011				Taipei University, Taiwan		- Others Listed Company		
The Director's date of latest appointment: April 21, 2016					2013-Present 2012-Present 2010-2012	Others Non-Listed Company Senior Vice President Assistant Vice President Senior Manager	CDIB & Partners Investment Holding Corporation	Investment
12. Mr. Suthas Ruangmanamongkol	55	Common 3,644,000	_	Master of Science (Finance)		Others - TISCO Group		
Director Member of the Executive Board Group Chief Executive Chief Operating Officer	33	Preferred -		University of Wisconsin-Madison, USA Master of Business Administration (Finance) Western Illinois University, USA Bachelor of Engineering (Computer Engineering)	Jan2017-Present 2015-Present 2009-Present 2008-Present	Group Chief Executive Chief Operating Officer Member of the Executive Board Director	TISCO Financial Group Public Company Limited	Holding Company
(Authorized Signatory)  The Director's date of first appointment:				Chulalongkorn University  - Directors Certification Program Thai Institute of Directors Association	2010-2014 2009-Present	President Director Member of the Executive Board	TISCO Bank Public Company Limited	Bank
September 2, 2008  The Director's date of latest appointment:					2009-2011 2005-2011	Director Director Other Company with Conflict of Interest	TISCO Information Technology Company Limited TISCO Asset Management Company Limited	Information Technology Asset Management
April 21, 2016						Others Listed Company		
					2013-Present 2010-Present	Others Non-Listed Company Director Director	Dole Thailand Company Limited Phelps Dodge International (Thailand) Company Limited	Food & Beverage Manufacture of wire and cable products
					2010-Present	Director Others	PDTL Trading Company Limited	Distributor of electric wires and cable
		_			2010-Present	Director	The Thai Bankers' Association	Association
13. Ms. Krisna Theravuthi Advisor to TISCO's Board of Directors	66	Common - Preferred -	-	Master of Business Administration (Marketing) University of Wisconsin-Madison, USA Bachelor of Accountancy (Accounting) Chulalonqkorn University	Jun2013-Present 2008-Apr2013 2008-Apr2013	TISCO Group Advisor to TISCO's Board of Directors Independent Director Chairperson of the Nomination and Compensation Committee	TISCO Financial Group Public Company Limited	Holding Company
				- Directors Certification Program - Directors Accreditation Program	2012-Present	Others Director	Krua Charoen Company Limited	Food & Beverage
				Effective Audit Committee and Best Practice Program     Audit Committee Program     Monitoring the System of Internal Control and Risk	2010-Present 2004-2010	Vice President Secretary	Business and Professional Women's Association of Thailand - Udonthani	Association
				Management Program  - Role of Compensation Committee Program  - Role of the Chairman Program	2010-Present 2008-2010 2004-Present	Advisor Specialist Vice Chairman	Committee on Labour and Welfare	Government Office
	<u> </u>			Thai Institute of Directors Association	1986-Present	Member of the Executive Board	Northeast Community Center for Mental Retardation Thavorn Udon Company Limited	Charity Organization Hotel

Name of Director, Management and	Age (years)	Total		Family Relationship	Education / ip Director's Training Course Program	Work Experience within 5 years				
Controlling Person	(years)	Shareho (shar		with other	ther	Period	Position	Company / Organization	Type of Business	
. Mr. Sakchai Peechapat	49	Common	66,177	-	Master of Business Administration (International Business)		TISCO Group			
President		Preferred	-		University of Hawaii at Manoa, USA	Jan2017-Present	President	TISCO Financial Group Public Company Limited	Holding Company	
					Bachelor of Engineering (Civil Engineering) (Honour)	2010-2016	Senior Executive Vice President	TT000 B   B   I'   B   I'   I'		
					Kasetsart University	Jan2017-Present	President	TISCO Bank Public Company Limited	Bank	
					Japan-focused Management Program	2010-2016	Senior Executive Vice President - Retail Banking Chairman of the Board	UTC I and a Common I invited	Leasing	
					Japan-America Institute of Management Science, USA	2015-Present		HTC Leasing Company Limited		
					- Directors Certification Program	2010-Present	Chairman of the Board Director	Hi-Way Company Limited	Hire Purchase	
					- Directors Accreditation Program	2009-Present 2009-Present	Chairman of the Board	TICCO Televe I engine Common Limited	I and in a	
					Thai Institute of Directors Association			TISCO Tokyo Leasing Company Limited	Leasing	
					- Thailand Insurance Leadership Program	2009-2011 2009-2011	Director	TISCO Securities Company Limited	Securities	
					OIC Advanced Insurance Institue	2009-2011	Director	TISCO Asset Management Company Limited	Asset Management	
						2006-Present	Others Director	AXA Insurance Public Company Limited	Insurance	
Mr. Pitada Vatcharasiritham	52	Common			Master of Business Administration	2006-Present		AXA Insurance Public Company Limited	Insurance	
	52	Common Preferred	-	-	Indiana University of Pensylvania, USA	Jan2013-Present	TISCO Group Senior Executive Vice President	TISCO Financial Group Public Company Limited	Holding Company	
enior Executive Vice President		Preferreu	-					115CO Financial Group Public Company Limited	noiding Company	
					Bachelor of Economics	2010-2012	First Executive Vice President	TICCO Bardi Bublia Carrana di Institut	PI	
					Thammasat University	2010-Present	Senior Executive Vice President - Corporate Banking	TISCO Bank Public Company Limited	Bank	
					- Certificate of Executive Leadership Program	2012-Jan2013	Acting Head of Investment Banking	TICCO Committee Comment in the	Citi	
					Capital Market Academy	2011-Present	Director	TISCO Securities Company Limited	Securities	
					- Corporate Governance for Capital Market Intermediaries		<u>Others</u>			
M. Challe Cileanilant		C	70		Thai Institute of Directors Association		TICCO Course	<u> </u>	_	
Mr. Chalit Silpsrikul	55	Common	79	_	Master of Business Administration	12017 D	TISCO Group	TICCO Financial Common Public Common 11 11 1	Haldia - Canana	
Senior Executive Vice President		Preferred	-		Bachelor of Accountancy (Accounting)	Jan2017-Present	Senior Executive Vice President	TISCO Financial Group Public Company Limited	Holding Company	
					Thammasat University	2013-2016	First Executive Vice President			
					- Financial Executive Development Program (FINEX 14)	2010-2012	Executive Vice President			
					The Thai Institute of Banking and Finance Association	Jan2017-Present	Senior Executive Vice President - Retail Banking	TISCO Bank Public Company Limited	Bank	
					- Management Skill Development Course	2013-2016	First Executive Vice President - Wealth Management			
					Crestcom Bullet Proof Manager	2013-2013	Executive Vice President - Wealth Management & Banking			
					- Directors Certification Program	2010-2013	Executive Vice President - Retail Banking - Front			
				Thai Institute of Directors Association	2010-2011	Acting Head of Provincial Channel				
				2011-2013	Director	Hi-Way Company Limited	Hire Purchase			
							<u>Others</u>			
. Mr. Metha Pingsuthiwong	49	Common	195,800	-	Master of Business Administration (Finance)		TISCO Group			
Senior Executive Vice President		Preferred	-		University of Wisconsin-Milwaukee, USA	Feb2017-Present	Senior Executive Vice President	TISCO Financial Group Public Company Limited	Holding Company	
					Bachelor of Engineering (Electrical Engineering)	2010-2016	First Executive Vice President			
					Chulalongkorn University	Feb2017-Present	Senior Executive Vice President - Wealth Management & Banking	TISCO Bank Public Company Limited	Bank	
					- Directors Certification Program	2013-2016	First Executive Vice President - Retail Banking			
					Thai Institute of Directors Association	2010-Jan2013	First Executive Vice President - Wealth Management & Banking			
							Services			
						2011-2012	Director	TISCO Investment Advisory Company Limited	Investment Advisory	
						2009-2011	Director	TISCO Securities Company Limited	Securities	
							<u>Others</u>	. ,		
						1999-Present	Director	K-Line (Thailand) Company Limited	Transportation	
. Mr. Paiboon Nalinthrangkurn	50	Common	286,000	-	Master of Business Administration (Finance)		TISCO Group		·	
First Executive Vice President		Preferred	-		Indiana University at Bloomington, USA	2010-Present	First Executive Vice President	TISCO Financial Group Public Company Limited	Holding Company	
					Bachelor of Arts (Computer Science)	2006-Present	Chief Executive Officer	TISCO Securities Company Limited	Securities	
					University of California at Santa Cruz, USA	2005-Present	Director	, , , , , , , , , , , , , , , , , , , ,		
					Chartered Financial Analyst	2011-Present	Chairman of the Board of Directors and Chief Executive Officer	Deutsche TISCO Investment Advisory Company	Investment Advisory	
					CFA Institute, USA			Limited	,	
					- Advanced Certificate of Politics and Governance in Democratic		<u>Others</u>			
		1			Systems for Executives	2016-Present	Chairman	Asian Securities and Investments Federation	Organization	
					King Prajadhipok's Institute	2016-Present	Chairman of Working Group on Financial Technology Reform	National Reform Steering Assembly	Organization	
						2016-Present	Honorary Advisor of Financial National Reform Steering Committee	National Reform Steering Assembly	Organization	
					- Certificate of Advanced Security Management Program	2016-Present	Honorary Advisor of Financial National Reform Steering Committee	= -	Organization	
					- Certificate of Advanced Security Management Program The Association National Defence College of Thailand	2016-Present 2014-2015	Honorary Advisor of Financial National Reform Steering Committee  Member of the National Reform Council	National Reform Steering Assembly The National Reform Council	Organization Organization	
					Certificate of Advanced Security Management Program     The Association National Defence College of Thailand     under the Royal Patronage of His Majesty the King	2014-2015	Member of the National Reform Council	The National Reform Council	Organization	
					Certificate of Advanced Security Management Program The Association National Defence College of Thailand under the Royal Patronage of His Majesty the King     Certificate of Thailand Energy Academy (TEA 3)	2014-2015 2009-Present	Member of the National Reform Council Chairman	The National Reform Council Investment Analysts Association	Organization Association	
					Certificate of Advanced Security Management Program     The Association National Defence College of Thailand     under the Royal Patronage of His Majesty the King     Certificate of Thailand Energy Academy (TEA 3)     Thailand Energy Academy	2014-2015 2009-Present 2010-2014	Member of the National Reform Council Chairman Chairman	The National Reform Council  Investment Analysts Association Federation of Thai Capital Market Organizations	Organization Association Organization	
					Certificate of Advanced Security Management Program The Association National Defence College of Thailand under the Royal Patronage of His Majesty the King     Certificate of Thailand Energy Academy (TEA 3) Thailand Energy Academy     Certificate of Top Executive Program in Commerce and	2014-2015 2009-Present	Member of the National Reform Council Chairman	The National Reform Council Investment Analysts Association Federation of Thai Capital Market Organizations Joint Public and Private Sector Consultative	Organization Association	
					- Certificate of Advanced Security Management Program The Association National Defence College of Thailand under the Royal Patronage of His Majesty the King - Certificate of Thailand Energy Academy (TEA 3) Thailand Energy Academy - Certificate of Top Executive Program in Commerce and Trade (TEPCOTS)	2014-2015 2009-Present 2010-2014 2010-2014	Member of the National Reform Council Chairman Chairman Director	The National Reform Council Investment Analysts Association Federation of Thai Capital Market Organizations Joint Public and Private Sector Consultative Committee (JPPCC)	Organization Association Organization Committee	
					- Certificate of Advanced Security Management Program The Association National Defence College of Thailand under the Royal Patronage of His Majesty the King - Certificate of Thailand Energy Academy (TEA 3) Thailand Energy Academy - Certificate of Top Executive Program in Commerce and Trade (TEPCOTS) Commerce Academy	2014-2015 2009-Present 2010-2014 2010-2014 2008-2014	Member of the National Reform Council Chairman Chairman Director	The National Reform Council Investment Analysts Association Federation of Thai Capital Market Organizations Joint Public and Private Sector Consultative Committee (JPPCC) Capital Market Development Committee	Organization Association Organization Committee Committee	
					- Certificate of Advanced Security Management Program The Association National Defence College of Thailand under the Royal Patronage of His Majesty the King - Certificate of Thailand Energy Academy (TEA 3) Thailand Energy Academy - Certificate of Top Executive Program in Commerce and Trade (TEPCOT5) Commerce Academy - Certificate of Capital Market Academy Leadership Program	2014-2015 2009-Present 2010-2014 2010-2014 2008-2014 2009-Sep2013	Member of the National Reform Council Chairman Chairman Director Director Executive Director	The National Reform Council Investment Analysts Association Federation of Thai Capital Market Organizations Joint Public and Private Sector Consultative Committee (JPPCC) Capital Market Development Committee Association of Thai Securities Companies	Organization Association Organization Committee Committee Association	
					- Certificate of Advanced Security Management Program The Association National Defence College of Thailand under the Royal Patronage of His Majesty the King - Certificate of Thailand Energy Academy (TEA 3) Thailand Energy Academy - Certificate of Top Executive Program in Commerce and Trade (TEPCOTS) Commerce Academy	2014-2015 2009-Present 2010-2014 2010-2014 2008-2014	Member of the National Reform Council Chairman Chairman Director	The National Reform Council Investment Analysts Association Federation of Thai Capital Market Organizations Joint Public and Private Sector Consultative Committee (JPPCC) Capital Market Development Committee	Organization Association Organization Committee Committee	

Name of Director, Management and		Total	amily Education / tionship Director's Training Course Program	Work Experience within 5 years				
Controlling Person	(years)	Shareholding <sup>/1</sup> (shares)	with other Management	Period	Position	Company / Organization	Type of Business	
			Directors Accreditation Program     Audit Committee Program     Thai Institute of Directors Association					
D. Ms. Araya Thirakomen First Executive Vice President	54	Common 212,874 Preferred -	Master of Business Administration (Finance)     University of New Haven, USA     Bachelor of Accountancy (Finance)     Chulalongkorn University	2010-Present 2009-Present 2005-Present	TISCO Group First Executive Vice President President Director	TISCO Financial Group Public Company Limited TISCO Asset Management Company Limited	Holding Company Asset Management	
			- Certificate of Capital Market Academy Leadership Program Capital Market Academy - Directors Certification Program Thai Institute of Directors Association	2014-Present 2006-Present 2002-Present	Others Deputy Chairman Member of National Pension Subcommittee Member of Subcommittee on Pension and Provident Fund	Association of Investment Management Company Fiscal Policy Office, Ministry of Finance	Association Government Agency	
				2002-Present 2014-Present	Member of Subcommittee on Consideration of draft Notifications on Supervision of Security Business Deputy Chairman, Chairperson of Provident Fund Business Group	The Securities and Exchange Commission  D. Association of Investment Management Company	Independent State Agency Association	
. Mr. Chatri Chandrangam First Executive Vice President Risk and Financial Control	46	Common 30,000 Preferred -	Master of Finance (Distinction)     Imperial College, London, UK     Master of Business Administration (International Business)     Schiller International University, UK	Feb2017-Present 2010-2016 2009	TISCO Group First Executive Vice President - Risk and Financial Control Executive Vice President - Risk and Financial Control Financial Controller and Risk Management	TISCO Financial Group Public Company Limited	Holding Company	
			Bachelor of Business Administration (Banking & Finance) Chulalongkorn University Certified Financial Analyst CFA Institute, USA - Corporate Governance for Capital Market Intermediaries - Directors Certification Program Thai Institute of Directors Association	2005-2008 2015-Present 2011-Present 2011-Present 2011-Present 2011-Present 2009-Present 2009-Present 2009-Present 2007-Present	Financial Controller and Risk Management Director Audit Committee Director and Member of Audit Committee	TISCO Bank Public Company Limited HTC Leasing Company Limited TISCO Leasing Company Limited TISCO Leasing Company Limited TISCO Information Technology Company Limited Deutsche TISCO Investment Advisory Company Limitet TISCO Learning Center Company Limited Hi-Way Company Limited TISCO Tokyo Leasing Company Limited TISCO Securities Company Limited TISCO Asset Management Company Limited	Bank Leasing Leasing Information Technology Investment Advisory  Services Hire Purchase Leasing Securities Asset Management	
. <b>Ms. Yutiga Sonthayanavin</b> First Executive Vice President	59	Common - Preferred -	- Master of Business Administration Bachelor of Science (Statistics) Chulalongkorn University - Directors Certification Program Thai Institute of Directors Association	Mar1-Present 2010-Feb2017 2004-2014	TISCO Group First Executive Vice President - Information Technology Executive Vice President Managing Director Others	TISCO Financial Group Public Company Limited TISCO Information Technology Company Limited	Holding Company Information Technology	
. <b>Ms. Nipa Mekara</b> Executive Vice President	56	Common - Preferred -	Master of Accountancy (Business Administration)     Thammasat University     Bachelor of Business Administration (Accounting)     Assumption University	Feb2017-Present Feb2017-Present 2015-2016 2012-2015 2010-2012	TISCO Group Executive Vice President Executive Vice President - Corporate Banking Assisstant Executive Vice President - Corporate Banking Head of Corporate Banking Head of Corporate Lending Others	TISCO Financial Group Public Company Limited TISCO Bank Public Company Limited	Holding Company Bank	
i. Mr. Rungroj Jarasvijitkul Executive Vice President	50	Common - Preferred -	Master of Business Administration (Marketing)     Bachelor of Business Administration (Banking & Finance)     Chulalongkorn University	Feb2017-Present Feb2017-Present 2015-2016 2009-2015	TISCO Group Executive Vice President Executive Vice President - Sales & Marketing 1 Assisstant Executive Vice President - Retail Banking - Product & Marketing Deputy Head of Retail Banking - Bangkok Channel Head of Bangkok Channel Others	TISCO Financial Group Public Company Limited TISCO Bank Public Company Limited	Holding Company Bank	
i. Mr. Yuttpong Sriwongjanya Executive Vice President	50	Common - Preferred -	Master of Business Administration (Finance)     The University of Mississippi, USA     Bachelor of Business Administration (Material Science)     Chulalngkorn University     - Financial Executive Development (FINEX)	Feb2017-Present Feb2017-Present 2013-2016 2009-2013	TISCO Group Executive Vice President Executive Vice President - Sales & Marketing 2 Assisstant Executive Vice President - Retail Banking - Branch Channel Deputy Head of Retail Banking	TISCO Financial Group Public Company Limited TISCO Bank Public Company Limited	Holding Company Bank	
			The Thai Institute of Banking and Finance Association	2016-Present 2016-Present	Director Director Others	All-Ways Company Limited Hi-Way Company Limited	Services Hire Purchase	

Name of	Age	Total	Fam		Work Experience within 5 years				
Director, Management and Controlling Person	(years)	Shareholding (shares)	/1 Relation with o	ther	Period	Position	Company / Organization	Type of Business	
5. Mr. Dejphinun Suthadsanasoung Executive Vice President	48	Common Preferred	-	Master of Business Administration Eastern Michigan University, USA Bachelor of Business Administration (Finance) Assumption University	Feb2017-Present Feb2017-Present 2010-2016 2009 2005-2008 2016-Present 2008-Present	TISCO Group Executive Vice President Executive Vice President - Retail Banking Operations Assisstant Executive Vice President - Retail Banking Operations Deputy Head of Credit Control Deputy Head of Retail Banking Director Director	TISCO Financial Group Public Company Limited TISCO Bank Public Company Limited  All-Ways Company Limited TISCO Tokyo Leasing Company Limited	Holding Company Bank Services Leasing	
					2006-Present	Others	115CO Tokyo Leasing Company Limited	Leasing	
<b>6. Mr. Picha Ratanatam</b> Executive Vice President	45	Common Preferred	-	Master of Business Administration (Finance) San Diego State University Bachelor of Business Administration (Applied Statistics) Chulalngkorn University - Financial Executive Development (FINEX) The Thai Institute of Banking and Finance Association	Feb2017-Present Feb2017-Present 2013-2016 2010-Present	TISCO Group Executive Vice President Executive Vice President - Wealth Management Assisstant Executive Vice President - Wealth Management Head of Wealth Management Others	TISCO Financial Group Public Company Limited TISCO Bank Public Company Limited	Holding Company Bank	
7. Mr. Pairat Srivilairit Corporate Secretary Executive Vice President Head of Governance Office	51	Common Preferred		Master of Business Administration Thammasat University Bachelor of Engineering Chulalongkorn University - Certified Internal Auditor (CIA) - Certificate in Control Self-Assessment (CCSA)	Feb2017-Present 2013-2016 Sep2013-Present 2013-2013 2009-2013		TISCO Financial Group Public Company Limited	Holding Company	
				- Certified Financial Service Auditor (CFSA) The Institute of Internal Auditors (IIA), USA - Certified Fraud Examiner (CFE) Association of Certified Fraud Examiners (ACFE), USA - Advances for Corporate Secretaries - Corporate Governance for Capital Market Intermediaries - Company Secretary Program - Company Reporting Program - Board Reporting Program - Beard Reporting Program - Effective Minutes Taking - Audit Committee Program - Monitoring the Internal Audit Function - Monitoring Fraud Risk Management Thai Institute of Directors Association (IOD) - GRI Certified Training on G4 reporting Guidelines Thaipat Institute - Anti-Corruption Strategic Management for Senior Executives Office of the National Anti-Corruption	Sep2013-Present Sep2013-Present Sep2013-Present 2011-Present 2010-Present 2010-Present	Director Director Director Others Member of Internal Audit Quality Assurance Committee Member of Internal Audit Development Committee Member of Risk Management Committee	TISCO Leasing Company Limited TISCO Information Technology Company Limited Hi-Way Company Limited Comptroller General's Department Comptroller General's Department Bangkok Metropolitan Administration	Leasing Information Technology Hire Purchase Government office Government office Government office	
. Mr. Sathian Leowarin Head of Business Strategy & Development Acting Head of Digital Banking	52	Common 2,2 Preferred		Master of Business Administration Prince of Songkhla University Bachelor of Business Administration (Marketing) Ramkhamhaeng University	Oct2014-Present Jul2016-Present 2015-Jan2017 2011-Sep2014	TISCO Group Head of Business Strategy & Development Acting Head of Digital Banking Acting Head of Product Development & Marketing Head of Bancassurance - Life Others	TISCO Financial Group Public Company Limited  TISCO Bank Public Company Limited	Holding Company	
Mrs. Kusumar Prathomsrimek     Head of Bancassurance	45	Common Preferred	-	Master of Science (Information Technology) Chulalongkorn University Bachelor of Arts (Accounting) Burapha University	Oct2014-Present Oct2012-Sep2014 Nov2009-Sep2012	TISCO Group  Head of Bancassurance Assistant Head of Bancassurance Deputy Head of Bancassurance - Non Life Others	TISCO Financial Group Public Company Limited TISCO Bank Public Company Limited	Holding Company Bank	
D. Mr. Noppawat Tangburanakij Head of Product Development & Management	39	Common Preferred	-	Master of Science in Information Technology Arizona State University, USA Bachelor of Business Administration (Management) Chulalongkorn University	Jul2016-Present Oct2014-Jun2016 Feb2013-Sep2014 2010-Jan2013	TISCO Group Head of Product Development & Management Head of Digital (Channel Head of New Technology & E-Channel Head of Channel Development Others	TISCO Financial Group Public Company Limited	Holding Company	

Name of	Age	Total	Family Education Relationship Director's Training C		Work Experience within 5 years				
Director, Management and Controlling Person	(years)	Shareholding <sup>/1</sup> (shares)	Relationship Director's Training C with other Management	Course Program Period	Position	Company / Organization	Type of Business		
31. Mr. Nipon Wongchotiwat Head of Enterprise Risk Management	39	Common - Preferred -	- Master of Science (Finance) Thammasat University Bachelor of Commerce (Finance & E University of Wollongong, Australi		TISCO Group Head of Enterprise Risk Management Head of Planning & Budgeting Others	TISCO Financial Group Public Company Limited	Holding Company		
i2. Mr. Puvarin Kullaphatkanon Head of Risk & Business Analytics	36	Common - Preferred -	Master of Arts in Economics     New York University, USA     Bachelor of Economics     Chulalongkorn University     Financial Risk Manager (FRM)     Global Association of Risk Professi	May2014-Present 2010-2014	TISCO Group Head of Risk & Business Analytics Head of Risk Research Others	TISCO Financial Group Public Company Limited	Holding Company		
33. Ms. Chutintorn Vigasi Head of Corporate Accounting	53	Common 16,356 Preferred -	Master of Business Administration (f     Thammasat University     Bachelor of Accountancy (Accountin     Chulalongkorn University	Finance) 2009-Present	TISCO Group Head of Corporate Accounting Others  TISCO Financial Group Public Compa		Holding Company		
34. Mr. Kontee Sunthornpradit Head of Planning and Budgeting	40	Common 13,200 Preferred -	- Master of Management (Operation F Case Western Reserve University, Master of Business Administration Bachelor of Economics Chulalongkorn University	*	TISCO Group Head of Planning and Budgeting Head of Enterprise Risk Management Others	TISCO Financial Group Public Company Limited	Holding Company		
35. Ms. Voranuch Supaibulpipat Head of Credit Control	53	Common 132,079 Preferred -			TISCO Group Head of Credit Control Deputy Head of Credit Control Others	TISCO Financial Group Public Company Limited	Holding Company		
<b>36. Ms. Surang Techarungnirun</b> Head of Office of the Credit Committee	41	Common - Preferred -	- Master of Science in Finance Chulalongkorn University Bachelor of Business Administration Thammasat University	Jul2013-Present 2011-2013	TISCO Group Head of Office of the Credit Committee Head of Office of the Credit Committee Others	TISCO Financial Group Public Company Limited TISCO Bank Public Company Limited	Holding Company Bank		
i7. Mr. Pichit Treethephasumphan Head of Appraisal & Valuation	43	Common - Preferred -	- Master of Housing Development Chulalongkorn University Bachelor of General Management Bansomdejchaopraya Rajabhat - Graduate Diploma Program in Pro - Certificate in Real Estate Develope Thammasat University	pperty Valuation	TISCO Group Head of Appraisal & Valuation Head of Appraisal & Valuation Others -	TISCO Financial Group Public Company Limited TISCO Bank Public Company Limited	Holding Company Bank		
18. Ms. Dulyarat Taveebhol Head of Corporate Compliance	59	Common - Preferred -	Bachelor of Accountancy (Accountin Thammasat University     Corporate Governance for Capital Thai Institute of Directors Association	Jul2013-Present Market Intermediaries 2010-Jun2013	TISCO Group Head of Corporate Compliance Assistant Head of Corporate Office Head of Compliance & Internal Control Director Director and Member of the Audit Committee Director and Member of the Audit Committee	TISCO Financial Group Public Company Limited  Deutsche TISCO Investment Advisory Company TISCO Asset Management Company Limited TISCO Securities Company Limited	Holding Company  Investment Advisory Asset Management Securities		
<ul><li>19. Ms. Maneerat Wattanajak</li><li>Head of Compliance</li><li>Banking Business</li></ul>	47	Common - Preferred -	- Master of Financial Accounting Chulalongkorn University Bachelor of Accountancy Thammasat University	Mar2017-Present 2010-Feb2017		TISCO Financial Group Public Company Limited	Holding Company		
<b>0. Ms. Yaninee Papnum</b> Head of Compliance - Asset Management Business	47	Common - Preferred -	- Bachelor of Accountancy University of the Thai Chamber of	Commerce Mar2017-Present 2014-Feb2017 2010-2014		TISCO Financial Group Public Company Limited	Holding Company		
<b>11. Ms. Sakornrat Manuwong</b> Head of Compliance - Securities Business	46	Common - Preferred -	Master Business Administration     Bachelor of Accountancy (Accountin     Thammasat University     - Corporate Governance for Capital     Thai Institute of Directors Associal	2010-Feb2017 Market Intermediaries	TISCO Group Head of Compliance - Securities Business Head of Compliance - Banking Business Others -	TISCO Financial Group Public Company Limited	Holding Company		

Name of	Age	Total	Family Education /		Work E	Experience within 5 years	
Director, Management and Controlling Person	(years)	Shareholding <sup>/1</sup> (shares)	Relationship Director's Training Course Program with other Management	Period	Position	Company / Organization	Type of Business
. <b>Ms. Chuenchit Trakarnratti</b> Head of Operation Risk Management	46	Common - Preferred -	Master of Science (Computer Information System)     Assumption University     Bachelor of Accountancy	Aug2014-Present	TISCO Group Head of Operational Risk Management Others	TISCO Financial Group Public Company Limited	Holding Company
			Chulalongkorn University	2008-2014	First Vice President	Industrial and Commercial Bank of China Limited	
Ms. Nudtinee Suwanpanitch Head of Legal Office	43	Common - Preferred -	- Master of Business Administration Ramkhamhaeng University	2010-Present	TISCO Group Head of Legal Office	TISCO Financial Group Public Company Limited	Holding Company
lead of Legal Office		rielelleu -	Bachelor of Laws Thammasat University	2010-Fresent	Others	113CO Financial Group Public Company Limited	riolaing Company
. <b>Ms. Jiraporn Sawsukpaiboon</b> Head of Internal Audit	47	Common 16,544 Preferred -	- Master of Business Adminitration Thammasat University Bachelor of Science (Accounting) Kasetsart University - Certified Internal Auditor (CIA) The Institute of Internal Auditors (IIA) - Certified Information System Auditor (CISA) ISACA, USA - Company Secretary Program - Board Reporting Program	Feb2013-Present 2006-Jan2013	TISCO Group Head of Internal Audit Deputy Head of Internal Audit Others	TISCO Financial Group Public Company Limited	Holding Company
			Effective Minutes Taking (EMT)     Anti-Corruption: The Practical Guide     Thai Institute of Directors Association (IOD)				
. <b>Ms. Nartrudee Siwabut</b> Head of Corporate Communication	56	Common 126,500 Preferred -	<ul> <li>Master of Business Administration (Finance)         Thammasat University         Bachelor of Arts (English)         Chulalongkorn University     </li> </ul>	2009-Present	TISCO Group Head of Corporate Communication Others	TISCO Financial Group Public Company Limited	Holding Company
. Mr. Somchat Lapapong Head of Corporate Services	54	Common - Preferred -	- Bachelor of Business Administration (Marketing) Ratchamangkala University	2010-Present	TISCO Group Head of Corporate Services Others	TISCO Financial Group Public Company Limited	Holding Company
7. <b>Mr. Watsakorn Thepthim</b> Head of Human Resources	44	Common - Preferred -	- Master of Information System University of Manchester, UK Master of Business Administration (Management) Assumption University Bachelor of Business Administration (Finance) Assumption University	2012-Present 2009-2010 2011-Present 2011-Present 2010-2011	TISCO Group Head of Human Resources Assistant Head of Business Strategy & Development Acting Head of Product Development & Market Research Director of TISCO Learning Center Director Head of TISCO Learning Center	TISCO Financial Group Public Company Limited TISCO Learning Center Company Limited	Holding Company  Learning Center
. <b>Mr. Kittipong Tiyaboonchai</b> Head of Human Resources Management	44	Common 8,823 Preferred -	Master of Information Systems     University of Memphis, USA     Master of Business Administration     Bachelor of Business Administration (Banking & Finance)     Chulalongkorn University	Oct2013-Present 2009-Sep2013	Others - TISCO Group Head of Human Resources Management Head of Regulatory & Management Report Others	TISCO Financial Group Public Company Limited	Holding Company
. Ms.Chutiporn Luangrungsawang Head of Human Resources Services	32	Common - Preferred -	Master of Arts (Industrial and Organizational Psychology)     Bachelor of Arts     Chulalongkorn University	Feb2017-Present 2016-Jan2017 2015-2016 2014-2015	TISCO Group Head of Human Resources Services Head of Human Resources Operations Senior Human Resources Service Officer Human Resources Service Officer Others	TISCO Financial Group Public Company Limited	Holding Company
M. Barrel Character de la	27	C	Markov of Durings Administration	2007 - 2014	HR Supervisor	AJINOMOTO Company (Thailand) Limited	Food Industries
. Mr. Prayuk Charoencharaskul Head of Productivity	37	Common - Preferred -	Master of Business Administration     University of North Carolina at Chapel Hill, USA Bachelor of Business Administration (Management)     Chulalongkorn University	Aug2014-Present 2013-2014 Feb2013-Sep2013 2009-2013	TISCO Group Head of Productivity Head of Operational Risk Management Head of Process Risk Management Head of Operational Risk Management Others	TISCO Financial Group Public Company Limited	Holding Company
. <b>Mrs. Chintana Voramongkol</b> Head of Project Management Office	51	Common - Preferred -	- Bachelor of Science (Statistics) Silpakorn Uinversity	Oct2014-Present 2013-2014 2006-2013	TISCO Group Head of Project Management Office Head of It Software Delivery Deputy Head of IT Application Development Others	TISCO Financial Group Public Company Limited TISCO Information Technology Company Limited	Holding Company Information Technology

Name of	Age	Total	Family	Education /		Work Exp	perience within 5 years	
Director, Management and Controlling Person	(years)	Shareholding <sup>/1</sup> (shares)	Relationship with other Management		Period	Position	Company / Organization	Type of Business
<b>52. Mr. Montri Siripanasan</b> Head of Technology Lab	48	Common - Preferred -	-	Master of Science (Statistics) National inst. of Development Adminstration Bachelor of Science (Mathematics) King Mongkut's Institute of Technology Thonburi	Jan2017-Present 2014-2016 2013-2014 2008-2013	TISCO Group Head of Technology Lab Head of Solution Development Application Development Manager-MIS & Corporate Support Application Development Manager-Asset Management Others	TISCO Financial Group Public Company Limited TISCO Information Technology Company Limited	Holding Company Information Technology
53. Mrs. Arayapha Panichprecha Head of Technology Governance	37	Common - Preferred -	-	Master of Information Technology Queensland University of Technology, Australia Bachelor of Engineering (Computer Engineering)	Jan2017-Present Feb2013-2016	TISCO Group Head of Technology Governance Head of Information Security Management	TISCO Financial Group Public Company Limited	Holding Company
				King Mongkur's Institute of Technology Ladkrabang - Certified Information Systems Security Professional (CISSP) Int'l Information Systems Security Certification Consortium (ISC)2, USA - GIAC System and Network Auditor (GSNA) - GIAC Certified Incident Handler (GGIH) - GIAC Web Application Penetration Tester (GWAPT) - Global Information Assurance Certification (GIAC), USA - New Edition of ISO/IEC 27001:2013 - Information Security Management System (ISMS) Auditor Lead Auditor (ISO/IEC 27001:2005) - Information Security Management System (ISMS) Implementation (ISO/IEC 27001:2005)	2007-2013 2007-2010	IT Security Specialist Senior IT Security Officer  Others .	TISCO Information Technology Company Limited	Information Technology

Remark: /1 Including spouse and minor children

Attachment 1.2: Changes in TISCO Shareholdings by Directors and Management (As of March 1, 2017)

			Common Shares		Pr	eferred Shares		
No.	Name	As of December 31, 2015	As of February 1, 2017	Increase (Decrease) During the Year <sup>/1</sup>	As of December 31, 2015	As of February 1, 2017	Increase (Decrease) During the Year	Total Shareholding (Percentage)
1	Mr. Pliu Mangkornkanok	2,221,010	2,221,010	-	-	-	-	0.28
	Including spouse and minor children	-	-	-	-	-	-	0.00
2	Mr. Hon Kit Shing (Mr. Alexander H. Shing)	-	1	-	-	-	-	0.00
	Including spouse and minor children	-	-	-	-	-	-	0.00
3	Ms. Oranuch Apisaksirikul	-	-	-	-	-	-	0.00
	Including spouse and minor children	-	-	-	-	-	-	0.00
4	Assoc. Prof. Dr. Angkarat Priebjrivat	-	-	-	-	-	-	0.00
	Including spouse and minor children	-	-	-	-	-	-	0.00
5	Prof. Dr. Pranee Tinakorn	-	-	-	-	-	-	0.00
	Including spouse and minor children	-	-	-	-	-	-	0.00
6	Ms. Patareeya Benjapolchai	-	-	-	-	-	-	0.00
	Including spouse and minor children	-	-	-	-	-	-	0.00
7	Ms. Panada Kanokwat	-	-	-	-	-	-	0.00
	Including spouse and minor children	-	-	-	-	-	-	0.00
8	Prof. Dr. Teerana Bhongmakapat	-	1	-	-	-	-	0.00
	Including spouse and minor children	-	-	-	-	-	-	0.00
9	Mr. Sathit Aungmanee	100,035	100,035	-	-	-	-	0.01
	Including spouse and minor children	-	-	-	-	-	-	0.00
10	Mr. Takashi Kurome	-	1	-	-	-	-	0.00
	Including spouse and minor children	-	-	-	-	-	-	0.00
11	Mr. Chi-Hao Sun (Mr. Howard Sun)	-	-	-	-	-	-	0.00
	Including spouse and minor children	-	-	-	-	-	-	0.00
12	Mr. Suthas Ruangmanamongkol	3,333,333	3,644,000	310,667	-	-	-	0.46
	Including spouse and minor children	-	-	-	-	-	-	0.00
13	Ms. Krisna Theravuthi	-	-	-	-	-	-	0.00
	Including spouse and minor children	-	-	-	-	-	-	0.00
					ı	l .		

			Common Shares		Pr			
No.	Name	As of December 31, 2015	As of February 1, 2017	Increase (Decrease) During the Year <sup>/1</sup>	As of December 31, 2015	As of February 1, 2017	Increase (Decrease) During the Year	Total Shareholding (Percentage)
14	Mr. Sakchai Peechapat	66,177	66,177	-	-	-	-	0.01
	Including spouse and minor children	-	-	-	-	-	-	0.00
15	Mr. Pitada Vatcharasiritham	-	-	-	-	-	-	0.00
	Including spouse and minor children	-	-	-	-	-	-	0.00
16	Mr. Chalit Silpsrikul	-	-	-	-	-	-	0.00
	Including spouse and minor children	79	79	-	-	-	-	0.00
17	Mr. Metha Pingsuthiwong	195,800	195,800	-	-	-	-	0.02
	Including spouse and minor children	-	-	-	-	-	-	0.00
18	Mr. Paiboon Nalinthrangkurn	286,000	286,000	-	-	-	-	0.04
	Including spouse and minor children	-	-	-	-	-	-	0.00
19	Ms. Araya Thirakomen	212,874	212,874	-	-	-	-	0.03
	Including spouse and minor children	-	-	-	-	-	-	0.00
20	Mr. Chatri Chandrangam	30,000	30,000	-	-	-	-	0.00
	Including spouse and minor children	-	-	-	-	-	-	0.00
21	Ms. Yutiga Sonthayanavin	576	576	-	-	-	-	0.00
	Including spouse and minor children	-	-	-	-	-	-	0.00
22	Ms. Nipa Mekara	176,000	176,000	-	-	-	-	0.02
	Including spouse and minor children	-	-	-	-	-	-	0.00
23	Mr. Rungroj Jarasvijitkul	-	-	-	-	-	-	0.00
	Including spouse and minor children	-	-	-	-	-	-	0.00
24	Mr. Yuttpong Sriwongjanya	-	-	-	-	-	-	0.00
	Including spouse and minor children	-	-	-	-	-	-	0.00
25	Mr. Dejphinun Suthadsanasoung	-	-	-	-	-	-	0.00
	Including spouse and minor children	-	-	-	-	-	-	0.00
26	Mr. Picha Ratanatam	-	-	-	-	-	-	0.00
	Including spouse and minor children	-	-	-	-	-	-	0.00
27	Mr. Pairat Srivilairit	-	-	-	-	-	-	0.00
	Including spouse and minor children	-	-	-	-	-	-	0.00

			Common Shares		Pr			
No.	Name	As of December 31, 2015	As of February 1, 2017	Increase (Decrease) During the Year <sup>/1</sup>	As of December 31, 2015	As of February 1, 2017	Increase (Decrease) During the Year	Total Shareholding (Percentage)
28	Mr. Sathian Leowarin	2,200	2,200	-	-	-	-	0.00
	Including spouse and minor children	-	-	-	-	-	-	0.00
29	Mr. Kusumar Prathomsrimek	-	-	-	-	-	-	0.00
	Including spouse and minor children	-	-	-	-	-	-	0.00
30	Mr. Noppawat Tangburanakij	-	-	-	-	-	-	0.00
	Including spouse and minor children	-	-	-	-	-	-	0.00
31	Mr. Nipon Wongchotiwat	-	-	-	-	-	-	0.00
	Including spouse and minor children	-	-	-	-	-	-	0.00
32	Mr. Puvarin Kullaphatkanon	-	-	-	-	-	-	0.00
	Including spouse and minor children	-	-	-	-	-	-	0.00
33	Ms. Chutintorn Vigasi	16,356	16,356	-	-	-	-	0.00
	Including spouse and minor children	-	-	-	-	-	-	0.00
34	Mr. Kontee Sunthornpradit	13,200	13,200	-	-	-	-	0.00
	Including spouse and minor children	-	-	-	-	-	-	0.00
35	Ms. Voranuch Supaibulpipat	121,079	132,079	11,000	-	-	-	0.02
	Including spouse and minor children	-	-	-	-	-	-	0.00
36	Ms. Surang Techarungnirun	-	-	-	-	-	-	0.00
	Including spouse and minor children	-	-	-	-	-	-	0.00
37	Mr. Pichit Treethephasumphan	-	-	-	-	-	-	0.00
	Including spouse and minor children	-	-	-	-	-	-	0.00
38	Ms. Dulyarat Taveebhol	-	-	-	-	-	-	0.00
	Including spouse and minor children	-	-	-	-	-	-	0.00
39	Ms. Maneerat Wattanajak	-	-	-	-	-	-	0.00
	Including spouse and minor children	-	-	-	-	-	-	0.00
40	Ms. Yaninee Papnum	-	-	-	-	-	-	0.00
	Including spouse and minor children	-	-	-	-	-	-	0.00
41	Ms. Sakornrat Manuwong	-	-	-	-	-	-	0.00
	Including spouse and minor children	-	-	-	-	-	-	0.00

	Common Shares Preferred Shares							
No.	Name	As of December 31, 2015	As of February 1, 2017	Increase (Decrease) During the Year <sup>/1</sup>	As of December 31, 2015	As of February 1, 2017	Increase (Decrease) During the Year	Total Shareholding (Percentage)
42	Ms. Chuenchit Trakarnratti	-	-	-	-	-	-	0.00
	Including spouse and minor children	-	-	-	-	-	-	0.00
43	Ms. Nudtinee Suwanpanitch	-	-	-	-	-	-	0.00
	Including spouse and minor children	-	-	-	-	-	-	0.00
44	Ms. Jiraporn Sawsukpaiboon	16,544	16,544	-	-	-	-	0.00
	Including spouse and minor children	-	-	-	-	-	-	0.00
45	Ms. Nartrudee Siwabut	126,500	126,500	-	-	-	-	0.02
	Including spouse and minor children	-	-	-	-	-	-	0.00
46	Mr. Somchat Lapapong	-	-	-	-	-	-	0.00
	Including spouse and minor children	-	-	-	-	-	-	0.00
47	Mr. Watsakorn Thepthim	-	-	-	-	-	-	0.00
	Including spouse and minor children	-	-	-	-	-	-	0.00
48	Mr. Kittipong Tiyaboonchai	8,823	8,823	-	-	-	-	0.00
	Including spouse and minor children	-	-	-	-	-	-	0.00
49	Ms. Chutiporn Luangrungsawang	1	-	1	-	-	-	0.00
	Including spouse and minor children	-	-	-	-	-	-	0.00
50	Mr. Prayuk Charoencharaskul	-	-	-	-	-	-	0.00
	Including spouse and minor children	-	-	-	-	-	-	0.00
51	Ms. Chintana Voramongkol	20,000	-	(20,000)	-	-	-	0.00
	Including spouse and minor children	-	-	-	-	-	-	0.00
52	Mr. Montri Siripanasan	-	-	-	-	-	-	0.00
	Including spouse and minor children	-	-	-	-	-	-	0.00
53	Ms. Arayapha Panichprecha	-	=	-	-	-	-	0.00
	Including spouse and minor children	-	-		-	-	-	0.00

## Attachment 2 Details of Directors in Subsidiaries

Attachment 2: Details of Management and Controlling Persons of the Company in Subsidiaries (as of March 1, 2017)

								Subsidiary					
	Name	TISCO Financial Group Plc.	TISCO Bank Plc.	TISCO Securities Co., Ltd.	TISCO Asset Management Co., Ltd.	HIWAY Co., Ltd.	TISCO Information Technology Co., Ltd.	TISCO LEASING Co., Ltd.	TISCO Learning Center Co., Ltd.	All- Ways Co., Ltd.	TISCO Tokyo Leasing Co., Ltd.	Deutsche TISCO Investment Advisory Co., Ltd./1	HTC Leasing Co., Ltd. <sup>/2</sup>
1.	Mr. Pliu Mangkornkanok	С	С	-	-	-	-	-	=	-	=	-	-
2.	Mr. Hon Kit Shing (Mr. Alexander H. Shing)	/, VC,NCC	-	-	-	-	-	-	-	-	-	-	-
3.	Ms. Oranuch Apisaksirikul	//, CE	//, CE	С	С	-	-	-	//	-	-	-	-
4.	Assoc. Prof. Dr. Angkarat Priebjrivat	/, CAC	/, CAC	-	-	-	-	-	-	-	-	-	-
5.	Prof. Dr. Pranee Tinakorn	/, CNCC	-	-	-	-	-	-	-	-	-	-	-
6.	Ms. Patareeya Benjapolchai	/, CCGC, AC	/, AC	-	-	-	-	-	-	-	-	-	-
7.	Ms. Panada Kanokwat	/, CGC	-	-	-	-	-	-	-	-	-	-	-
8.	Prof. Dr. Teerana Bhongmakapat	/, AC	/, AC	-	-	-	-	-	-	-	-	-	-
9.	Mr. Sathit Aungmanee	/, NCC,CGC	/	-	-	-	-	-	-	-	-	-	-
10.	Mr. Takashi Kurome	//	//	-	-	-	-	-	-	-	-	-	-
11.	Mr. Chi-Hao Sun (Mr. Howard Sun)	//	//	-	-	-	-	-	-	-	-	-	-
12.	Mr. Suthas Ruangmanamongkol	//, GCE, COO	//	-	-	-	-	-	-	-	-	-	-
13.	Ms. Krisna Theravuthi	Α	-	-	-	-	-	-	-	-	-	-	-
14.	Mr. Sakchai Peechapat <sup>/3</sup>	Pr	Pr	-	-	С	-	-	-	-	С	-	С
15.	Mr. Pitada Vatcharasiritham <sup>/3</sup>	SEVP	SEVP	//	-	-	-	-	-	-	-	-	-
16.	Mr. Chalit Silpsrikul <sup>/3</sup>	SEVP	SEVP	-	-	-	-	-	-	-	-	-	-
17.	Mr. Metha Pingsuthiwong <sup>/3</sup>	SEVP	SEVP	-	-	-	-	-	-	-	-	-	-
18.	Mr. Paiboon Nalinthrangkurn <sup>/3</sup>	FEVP	-	//, CEO	-	-	-	-	-	-	-	X	-
19.	Ms. Araya Thirakomen <sup>/3</sup>	FEVP/	-	-	//, Pr	-	-	-	-	-	-	-	-
20.	Mr. Chatri Chandrangam	FEVP	-	//	//	//	//	//	//	-	//	//	//
21.	Ms. Yutiga Sonthayanavin	FEVP	-	-	-	-	//	-	-	-	-	-	-

Deutsche TISCO Investment Advisory Co., Ltd is a Joint Venture of TISCO Securities and Deutsche Bank
 HTC Leasing Co., Ltd. is a Joint Venture of TISCO Tokyo Leasing Co., Ltd.
 TISCO Financial Group's management seconded to manage subsidiary companies

							Subsidiary					
Name	TISCO Financial Group Plc.	TISCO Bank Plc.	TISCO Securities Co., Ltd.	TISCO Asset Management Co., Ltd.	HIWAY Co., Ltd.	TISCO Information Technology Co., Ltd.	TISCO LEASING Co., Ltd.	TISCO Learning Center Co., Ltd.	All- Ways Co., Ltd.	TISCO Tokyo Leasing Co., Ltd.	Deutsche TISCO Investment Advisory Co., Ltd./1	HTC Leasing Co., Ltd. <sup>/2</sup>
22. Ms. Nipa Mekara	EVP	EVP	-	-	-	-	-	-	-	-	-	-
23. Mr. Rungroj Jarasvijitkul	EVP	EVP	-	-	1	-	-	1	-	Ī	-	-
24. Mr. Yuttpong Sriwongjanya	EVP	EVP	-	-	//	-	-	1	//	Ī	-	-
25. Mr. Dejphinun Suthadsanasoung	EVP	EVP	-	-	1	-	-	-	//	//	-	-
26. Mr. Picha Ratanatam	EVP	EVP	-	-	-	-	-	-	-	-	-	-
27. Mr. Pairat Srivilairit	CS, EVP, DH	-	-	-	//	//	//	-	-	-	-	-
28. Mr. Sathian Leowarin	DH	-	-	-	-	-	-	-	-	-	-	-
29. Mrs. Kusumar Prathomsrimek	FH	-	-	-	-	-	-	-	-	-	-	-
30. Mr. Noppawat Tangburanakij	FH	-	-	-	=	-	-	=	-	=	-	-
31. Mr. Nipon Wongchotiwat	FH	-	-	-	=	-	-	=	-	=	-	-
32. Mr. Puvarin Kullaphatkanon	FH	-	-	-	=	-	-	=	=	=	-	-
33. Ms. Chutintorn Vigasi	FH	-	-	-	-	-	-	=	-	-	-	-
34. Mr. Kontee Sunthornpradit	FH	-	-	-	ı	-	-	-	-	ı	-	-
35. Ms. Voranuch Supaibulpirat	FH	-	-	-	ı	-	-	ı	-	ı	-	-
36. Ms. Surang Techarungnirun	FH	-	-	-	-	-	-	=	-	-	-	-
37. Mr. Pichit Treethephasumphan	FH	-	-	-	1	-	-	1	-	ı	-	-
38. Ms. Dulyarat Taveebhol	DH	-	//	//	1	-	-	-	-	1	//	-
39. Ms. Maneerat Wattanajak	FH	-	-	-	-	-	-	-	-	-	-	-
40. Ms. Yaninee Papnum	FH	-	-	-	-	-	-	-	-	-	-	-
41. Ms. Sakornrat Manuwong	FH	-	-	-	1	-	-	1	-	ı	-	-
42. Ms. Chuenchit Trakarnratti	FH	-	-	-	-	-	-	-	-	-	-	-
43. Ms. Nudtinee Suwanpanitch	FH	-	-	-	-	-	-	-	-	-	-	-
44. Ms. Jiraporn Sawsukpaiboon	FH	-	-	-	-	-	-	-	-	-	-	-
45. Ms. Nartrudee Siwabut	FH	-	-	-	-	-	-	-	-	-	-	-
46. Mr. Somchat Lapapong	FH	-	-	-	-	-	-	-	-	-	-	-
47. Mr. Watsakorn Thepthim	DH	-	-	-	-	-	-	//, D	//	-	-	-

				Subsidiary										
	Name	TISCO Financial Group Plc.	TISCO Bank Plc.	TISCO Securities Co., Ltd.	TISCO Asset Management Co., Ltd.	HIWAY Co., Ltd.	TISCO Information Technology Co., Ltd.	TISCO LEASING Co., Ltd.	TISCO Learning Center Co., Ltd.	All- Ways Co., Ltd.	TISCO Tokyo Leasing Co., Ltd.	Deutsche TISCO Investment Advisory Co., Ltd./1	HTC Leasing Co., Ltd. <sup>/2</sup>	
48.	Mr. Kittipong Tiyaboonchai	FH	-	-	-	-	-	-	-	-	-	-	-	
49.	Ms.Chutiporn Luangrungsawang	FH	-	-	-	-	-	-	-	-	-	-	-	
50.	Mr. Prayuk Charoencharaskul	FH	-	-	-	-	-	-	-	-	-	-	-	
51.	Mrs. Chintana Voramongkol	FH	-	-	-	-	-	-	-	-	-	-	-	
52.	Mr. Montri Siripanasan	FH	-	-	-	ı	-	-	ı	-	ı	-	-	
53.	Ms. Arayapha Panichprecha	FH	-	-	-	ı	-	-	ı	-	ı	-	-	

Remark : X = Chairperson / = Director // = Executive Director

VC = Vice Chairman GCE = Group Chief Executive

A = Advisor to the Board SEVP = Senior Executive Vice President AD = Advisor FEVP = First Executive Vice President

AEVP = Assistance Executive Vice President EVP = Executive Vice President

CE = Chairperson of The Executive Board CEO = Chief Executive Officer

 $\mathsf{CNCC} = \mathsf{Chairperson}$  of The Nomination and Compensation  $\mathsf{COO} = \mathsf{Chief}$  Operating Officer Committee  $\mathsf{Pr} = \mathsf{President}$ 

NCC = Nomination and Compensation Committee D = Director CAC = Chairperson of The Audit Committee

AC = Audit Committee

CCGC = Chairperson of the Corporate Governance Committee

CGC = Corporate Governance Committee

FH = Function Head DH = Division Head

- = None

## **Attachment 3**

## Details of Head of Internal Audit and Head of Compliance

#### Attachment 3 Details of Head of Internal Audit and Head of Compliance as of March 1, 2017

Name of	Age	Total	Family	Education /		Work I	xperience within 5 years	
Director, Management and Controlling Person	(years)	Shareholding <sup>/1</sup> (shares)	Relationship with other Managemen	3	Period	Position	Company / Organization	Type of Business
Mr. Pairat Srivilairit     Corporate Secretary     Executive Vice President     Head of Governance Office	51	Common - Preferred -	-	Master of Business Administration Thammasat University Bachelor of Engineering Chulalongkorn University - Certified Internal Auditor (CIA) - Certifiet in Control Self-Assessment (CCSA)	Feb2017-Present 2013-2016 Sep2013-Present 2013-2013 2009-2013	TISCO Group Executive Vice President - Governance Office Head of Governance Office Corporate Secretary Head of Operational Risk Management Head of Internal Audit	TISCO Financial Group Public Company Limited	Holding Company
				- Certified Financial Service Auditor (CFSA)     The Institute of Internal Auditors (IIA), USA     - Certified Fraud Examiner (CFE)     Association of Certified Fraud Examiners (ACFE), USA	Sep2013-Present Sep2013-Present Sep2013-Present	Director Director Director Others	TISCO Leasing Company Limited TISCO Information Technology Company Limited Hi-Way Company Limited	Leasing Information Technology Hire Purchase
				- Advances for Corporate Secretaries - Corporate Governance for Capital Market Intermediaries - Company Secretary Program - Company Reporting Program - Board Reporting Program - Board Reporting Program - Effective Minutes Taking - Audit Committee Program - Monitoring the Internal Audit Function - Monitoring Fraud Risk Management Thai Institute of Directors Association (IOD) - GRI Certified Training on G4 reporting Guidelines Thaipat Institute - Anti-Corruption Strategic Management for Senior Executives Office of the National Anti-Corruption	2011-Present 2010-Present 2010-Present	Member of Internal Audit Quality Assurance Committee Member of Internal Audit Development Committee Member of Risk Management Committee	Comptroller General's Department Comptroller General's Department Bangkok Metropolitan Administration	Government office Government office Government office
2. Ms. Dulyarat Taveebhol Head of Corporate Compliance	59	Common - Preferred -	-	Bachelor of Accountancy (Accounting) Thammasat University - Corporate Governance for Capital Market Intermediaries Thai Institute of Directors Association	Jul2013-Present 2010-Jun2013 2009-2010	TISCO Group Head of Corporate Compliance Assistant Head of Corporate Office Head of Compliance & Internal Control	TISCO Financial Group Public Company Limited	Holding Company
					Sep2013-Present 2009-Present 2009-Present	Director Director and Member of the Audit Committee Director and Member of the Audit Committee Others	Deutsche TISCO Investment Advisory Company TISCO Asset Management Company Limited TISCO Securities Company Limited	Investment Advisory Asset Management Securities
3. Ms. Jiraporn Sawsukpaiboon Head of Internal Audit	47	Common 16,544 Preferred -	-	Master of Business Adminitration Thammasat University Bachelor of Science (Accounting) Kasetsart University - Certified Internal Auditor (CIA) The Institute of Internal Auditors (IIA) - Certified Information System Auditor (CISA) ISACA, USA - Company Secretary Program - Board Reporting Program - Effective Minutes Taking (EMT) - Anti-Corruption: The Practical Guide Thai Institute of Directors Association (IOD)	Feb2013-Present 2006-Jan2013	TISCO Group Head of Internal Audit Deputy Head of Internal Audit Others -	TISCO Financial Group Public Company Limited	Holding Company

Remark: /1 Including spouse and minor children

## Attachment 4 Details on Asset Valuation

## **Details on Asset Valuation**

-None-

# Attachment 5 Report of Executive Board

#### Report of the Executive Board

The Executive Board of TISCO Financial Group Public Company Limited comprises four directors: Ms. Oranuch Apisaksirikul as Chairman, Mr. Chi-Hao Sun (Mr. Howard Sun), Mr. Takashi Kurome and Mr. Suthas Ruangmanamongkol as members.

In 2016, the Executive Board convened twelve meetings on various matters in accordance with the duties and responsibilities mandated by the Charter of the Executive Board. All meeting results were reported to the Board of Directors for acknowledgement, which in summary include:

- 1. Determined and proposed TISCO Group business strategy to the Board of Directors for approval,
- 2. Reviewed TISCO Group business plan and budget for proposal for Board of Directors' approval,
- 3. Monitored business performance of the group including all key performance indicators and financial budgets,
- 4. Instituted, reviewed and approved TISCO Group's policies on important operational and control areas, and proposed for the Board of Directors' ratification where applicable,
- 5. Reviewed group's risk profiles and the activities of the Risk Management Committee, Credit Committee, and Problem Loan Committee,
- 6. Approved major credit decisions and revision of credit policies and guidelines,
- 7. Conducted the assessment of the adequacy of the Company's internal control system and propose for the Audit Committee's review and to the Board of Directors for approval,
- 8. Reviewed and approved major business decisions involving high risk,
- Acted on behalf of TISCO as the major shareholder in appointment of the Board of Directors of all subsidiary companies, except TISCO Bank, TISCO Securities and TISCO Asset Management,
- 10. Appointed and supervise Risk Management Committee, Credit Committee and Problem Loan Committee,
- 11. Approved new line of business,
- 12. Acknowledged the significant internal and external fraud cases,
- 13. Endorsed the Anti-Corruption Policy and Self-Evaluation Tool,
- 14. Reported activities of the Executive Board for to the Board of Directors' ratification,
- 15. Reviewed the TISCO Executive Board Charter and proposed for the Board of Directors' approval.

The Executive Board performed self-assessment by comparing the Executive Board's activities to the Charter of the Executive Board and leading practices, and opined that the Executive Board has carried out duties and responsibilities adequately and effectively according to the Charter and as delegated by the Board of Directors.

Oranuch Apisaksirikul (Ms. Oranuch Apisaksirikul) Chairperson of the Executive Board January 26, 2017

# Attachment 6 Report of the Audit Committee

#### **Report of the Audit Committee**

Appointed by the Board of Directors on April 22, 2016, the Audit Committee of TISCO Financial Group Public Company Limited (TISCO) comprises the following three independent directors:

Assoc. Prof. Dr. Angkarat Priebjrivat Chairperson
 Ms. Patareeya Benjapholchai Member
 Prof Dr.Teerana Bhongmakapat Member

The Audit Committee has performed duties and responsibilities according to the Charter of Audit Committee and as delegated by the Board of Directors. The Audit Committee has carried out duties independently and without restrictions as to access to information. The Audit Committee supports the Company's good corporate governance in accountability, transparency, fairness, integrity, and check & balance, which will serve the best interests of not only shareholders but also employees and other stakeholders.

The Audit Committee convened 12 meetings in Year 2016 (11 meetings with full attendance and 1 meeting with two-thirds attendance). Major activities performed during the year were as follows:

- **Financial Statements:** Reviewed quarterly and annual financial statements on the appropriateness of the Company's accounting policies used in the preparation of the financial statements and the completeness of information disclosure before the dissemination. The Committee agreed with the external auditor that the Company's financial statements and the disclosure of relevant information were adequate and fairly presented in accordance with generally accepted accounting principles.
- **Internal Control and Audit:** Reviewed and assessed internal control system and internal audit works and considered all issues raised by the external auditor and internal audit department. Assessed the independence of internal audit department and approved annual audit plan, strategy, key performance indicators and the Charter of Internal Audit. The Committee opined that the Company's internal control system and internal audit function were adequate and effective.
- Regulatory Compliance: Reviewed and assessed annual compliance plan and reports, compliance activities and status of legal cases and litigations. Acknowledged the results of external examinations by the Bank of Thailand and those of other regulators governing TISCO group. and assessed the Company's corrective actions. The Committee opined that the Company properly followed all necessary rules and regulations as imposed by regulatory authorities.
- **External Auditor:** Reviewed and assessed the independence of the external auditor as well as the overall scope and the focus of the annual and interim audit. Selected and nominated the external auditor to the Board of Directors for further recommendation to the shareholders for approval. Considering the independence, professional proficiency, performance, and appropriateness of the audit fee, the Committee proposed the appointment of Ms. Somjai Khunapasut of EY Office Limited as the Auditor of the Company and its subsidiaries for the Year 2016.
- Transactions with Related Parties and Conflicts of Interests: Reviewed and assessed related party transactions or transactions that may lead to conflicts of interests and the pricing policy for the transactions to ensure conformity with laws and regulations. The Committee agreed with the external auditor that the transactions were either conducted in a normal course of business operation or justified for the best interests of the Company. In addition, related disclosures were in compliance with the corporate governance and related party transaction policy.
- **Risk Management:** Reviewed and assessed the management's presentation on the effectiveness of risk management system, capital adequacy, and operational risk management. Acknowledged reports on material operational loss events and assessed the causes of such events and the appropriateness of pre-emptive measures to prevent future recurrences. The Committee was satisfied with the Company's risk management system.
- Anti-Corruption Program: Acknowledged the results of Self-Evaluation Tool for Countering Bribery of the Company, which
  were reviewed by EY Office Limited. After the reviewed result of assessment was proposed to the Thailand's Private Sector
  Collective Action Coalition against Corruption (CAC), the Company has received the re-certification as a member of CAC since
  August 2016.
- Audit Committee Self-Assessment: Performed self-assessment by comparing the Committee's activities to the Charter of Audit Committee, relevant laws and regulations, and leading practices. The results revealed that the Committee have carried out duties and responsibilities adequately and effectively according to the Charter of Audit Committee, relevant laws and regulations, and as delegated by the Board of Directors.

(Assoc. Prof. Dr. Angkarat Priebjrivat) Chairperson of the Audit Committee February 9, 2017

## **Attachment 7**

## Report of the Nomination and Compensation Committee

#### **Report of the Nomination and Compensation Committee**

Appointed by the Board of Directors on April 22, 2016, the Nomination and Compensation Committee of TISCO Financial Group Public Company Limited comprises three non-management directors and is chaired by an independent director as follows.

1. Prof. Dr. Pranee Tinakorn Chairperson (Independent Director)

2. Mr. Hon Kit Shing Member

3. Mr. Sathit Aungmanee Member (Independent Director)

4. Mr. Yasuro Yoshikoshi Member

On July 4, 2016, Mr. Yasuro Yoshikoshi resigned from positions including director in the Board of Directors and member of the Nomination and Compensation Committee of TISCO. Thus, the current Committee members are as follows.

1. Prof. Dr. Pranee Tinakorn Chairperson (Independent Director)

2. Mr. Hon Kit Shing Member

3. Mr. Sathit Aungmanee Member (Independent Director)

The Nomination and Compensation Committee is charged with the responsibility of formulating the compensation policy, selecting and nominating names of qualified candidates for the positions of directors, members of committees with functions, responsibilities and authorities directly given by the Board of Directors, Advisor(s) and Top Management in TISCO and its subsidiary companies and proposing them to the Board of Directors or the Shareholders Meeting in order to preserve an effective and efficient board and management structure and to enhance the good corporate governance of TISCO Group.

In 2016, the Committee convened eight meetings with full attendances at five meetings and two-third attendances at three meetings. Major activities performed during the year in accordance with the responsibilities in the Charter, all of which were reported and ratified by the Board of Directors, were as follows:

- 1. Acknowledging and proposing the results of the Board Performance Self-assessment for the year 2015 to the Board of Directors for ratification and recommending improvements to be implemented to enhance board performance,
- 2. Adopting the Board Performance Self-Assessment Guidelines and Questionnaires for the year 2016 which provided the board an opportunity to reflect on how well the board fulfilled its responsibilities and to identify opportunities for continuous improvement that will increase the board's overall performance and enhance the board's relationship with management,
- 3. Evaluating and proposing the results of the Group Chief Executive Performance for the year 2015 to the Board of Directors for approval and adopting the Group Chief Executive Performance Assessment Questionnaires for the year 2016,
- 4. Reviewing and recommending the Guidelines for Board Composition and Selection Criteria for TISCO Group to the Board of Directors for approval,
- 5. Reviewing the Board Skill Matrix and the profiles of the candidates for director position,
- 6. Recommending number of directors and nominating qualified candidates for director position of TISCO and TISCO Bank for the Board of Directors to recommend to the Annual General Meeting of Shareholders for approval,
- 7. Reviewing the directors' remuneration and ensuring the directors' remuneration to be commensurate with their responsibilities and performance and benchmarking with the industry, and recommending to the Board of Directors to further recommend to the Annual General Meeting of Shareholders for approval,
- 8. Recommending the appointment of Chairman and Vice Chairman of the Board of Directors and other committees namely Executive Board, Audit Committee, Nomination and Compensation Committee including Advisor to the Board of Directors,
- 9. Recommending the appointment of new directors for replacement of TISCO and/or TISCO Bank and the amendment to the authorized signatories of TISCO and TISCO Bank to the Board of Directors for approval,
- 10. Reviewing the Charter and the Annual Plan of the Nomination and Compensation Committee,
- 11. Approving the promotion and appointment of senior officers and management level as well as the directors of subsidiary companies namely, TISCO Bank Plc, TISCO Securities Co Ltd and TISCO Asset Management Co Ltd,
- 12. Considering the Management Succession Plan as presented by the Group CEO and recommending the restructuring of top management to support TISCO's long term strategic directions to the Board of Directors for approval,
- 13. Considering the employment term, compensation and the contract of the new Group Chief Executive, and the Business KPI of TISCO Group to be applied for the Group CEO's performance assessment for 2017.
- 14. Considering the guidelines of the appointment and compensation of Management Committee,
- 15. Reviewing and approving the Remuneration Policy for Directors and Management,
- 16. Considering the principle of compensation and bonus payment for employees in TISCO Group of companies and approving the incentive pay, bonus appropriation for management and staff for the year 2016.

The Nomination and Compensation Committee performed self-assessment by comparing the Committee's activities to the Charter of the Nomination and Compensation Committee, relevant laws and leading practices, and opined that the Committee has carried out duties and responsibilities adequately and effectively according to the Charter and as delegated by the Board of Directors.

Pranee Tinakorn
(Prof. Dr. Pranee Tinakorn)
Chairperson
The Nomination and Compensation Committee
February 17, 2017

# Attachment 8 Report of the Corporate Governance Committee

#### **Report of the Corporate Governance Committee**

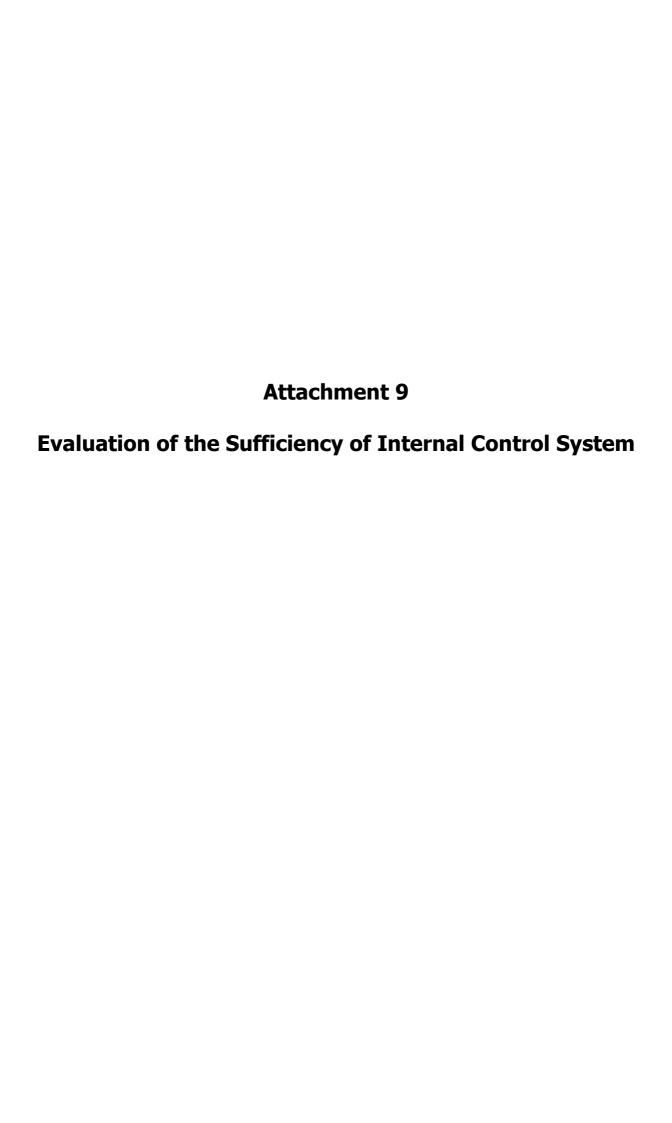
The Corporate Governance Committee of TISCO Financial Group Public Company Limited comprises three non-executive directors: Ms. Patareeya Benjapolchai as Chairperson, Ms. Panada Kanokwat and Mr. Sathit Aungmanee as members.

In 2016, the Corporate Governance Committee convened two meetings with full attendances of all members on various matters in accordance with the duties and responsibilities mandated by the Charter of the Corporate Governance Committee. All meeting results were reported to the Board of Directors for acknowledgement, which in summary include:

- Acknowledging the implementation progress of TISCO Corporate Governance Policy,
- 2. Reviewing TISCO Corporate Governance Policy and Approval Authority Guideline and proposing for Board approval,
- 3. Reviewing the result of sustainable development and corporate governance assessments and keeping them up-to-date in accordance with ongoing business operations of the Company and in compliance with the laws, international practices and best practices as prescribed by the Bank of Thailand, the Stock Exchange of Thailand, the Securities and Exchange Commission, Thailand, the Capital Market Supervisory Board, the Thai Institute of Directors Association, the Thai Investors Association, and the Thai Listed Companies Association, and providing recommendations of applicable practices to the Board of Directors, other Board committees and related business units,
- 4. Reviewing the Committee's Charter and the Annual Plan, to be used as tools for monitoring the Committee's activities,
- 5. Acknowledging the Corporate Governance Practices of the Board of Directors, Board Committees and the Management in compliance with Corporate Governance Policy, Code of Conduct and related laws and regulations,
- 6. Reviewing and recommending selective choice of audit firms as verifier for recertification process of companies in TISCO Group regarding the membership status with the Collective Action Coalition Council (CAC),
- 7. Reviewing the Group CEO's self-authorized expenses.

The Corporate Governance Committee also performed self-assessment by comparing the Committee's activities to the Charter of the Corporate Governance Committee, and leading practices, and opined that the Committee has carried out duties and responsibilities adequately and effectively according to the Charter and as delegated by the Board of Directors.

Patareeya Benjapolchai
(Ms. Patareeya Benjapolchai)
Chairperson of the Corporate Governance Committee
February 3, 2016



Attachment 9	9
--------------	---

	Internal Control Sy	ystem Assessment Qu	estionnaire	
	TISCO Financial	Group Public Compan	y Limited	
	Fe	ebruary 19, 2016		
This questionnaire was com	pleted by the TISCO Final adequacy of the TISCO F			cts the Board's opinion on
uie	adoquacy of the 11500 F	manda Group Fic. 3 I	iice nui cond oi system.	

#### **Internal Control Assessment Questionnaire**

#### **Background and Objectives**

Proper Internal Control system is vital to listed companies as it shall prevent, manage and mitigate risk and loss that could impact the companies and their stakeholders. Therefore, Board of Directors is accountable to oversee that the company have implemented proper internal control system that is sufficient to govern and direct the company to achieve its missions and goals while complying with laws and regulations. Besides, the internal control system should also prevent the company from fraud and physical damage and ensure correct accounting and financial reporting.

The Securities Exchange Commission (SEC), coordinated with the Price Waterhouse Cooper (Thailand), had developed this Internal Control Assessment Questionnaire as a tool for listed companies for their self-assessment.

The questionnaire adopted the internal control concept of the Committee of Sponsoring Organizations of the Treadway Commission (COSO) which was revised on May 2013 and was adjusted to be applicable to Thai listed company. The questionnaire is constructed in 5 key areas including Control Environment, Risk Assessment, Control Activities, Information & Communication, and Monitoring Activities.

#### **Use of Questionnaire**

The companies should apply this questionnaire as guidance for internal control assessment at least annually and may reassess in case of unexpected event which may impact its operations significantly. The assessment should be reviewed by the Audit Committee and the Board in order to lead to discussion about proper improvement of internal control system.

The assessment should be based on execution of the control. If the assessment reflects insufficient control in some areas, the company should provide with rationale and improvement method.

### **Control Environment**

### 1. The organization demonstrates a commitment to integrity and ethical value.

Question	Yes	No
1.1 Board of Directors and senior management articulate and demonstrate the importance of integrity and ethical values across the organization. The various forms and mechanisms may include:		
1.1.1 Day-to-day actions and decision making at all levels of the organization that are consistent with the expected standards of conduct.  1.1.2 Interactions with suppliers, customers, and other external parties.	1	
<ul> <li>1.2 Practice of integrity and ethics is in place which may include:</li> <li>1.2.1 Appropriate code of conduct for all employees</li> <li>1.2.2 Prohibition of conflict of interest and corruption</li> <li>1.2.3 Penalty when employee action deviates from the standard code of conduct</li> <li>1.2.4 Communicate the standard code of conducts and penalty when its violated to all level of employees and external parties for adherence.</li> </ul>	/ / /	
<ul> <li>1.3 A process of ongoing and separate evaluation of Code of Conduct is in place including;</li> <li>1.3.1 Ongoing and separated evaluation by Internal Audit Unit or Compliance Unit</li> <li>1.3.2 Employees self-evaluation</li> <li>1.3.3 Separate evaluation by independent and external experts</li> </ul>	/ / /	
<ul> <li>1.4 Deviations of the expected standard code of conduct are identified and remedied in a timely and consistent manner.</li> <li>1.4.1 Having a process to investigate deviations of the expected standard code of conduct.</li> <li>1.4.2 Having a process to penalize and conduct an appropriate action taken in timely</li> </ul>	1	
basis.  1.4.3 The corrective action should be taken in consistent and timely basis.	/	
	/	

## 2. The Board of Directors is independent from the management and is accountable for an oversight of the development and performance of internal control.

Question	Yes	No
2.1 The board of directors demonstrate independence from management by their roles and responsibilities. The board must therefore retain objectivity in relation to management.	/	
2.2 The board of directors oversee the business objectives to ensure that they are clearly defined and measurable to be a guidance for management and other employees.	/	
2.3 The board of directors oversee the clear line of roles and responsibilities of the board committees and senior management and compliance with law and regulations. This includes the roles and responsibilities of audit committee, external auditors, internal auditors and the person with responsibility for financial reporting.	/	
2.4 The director is competent and has expertise in business or ability to request for the experts when needed.	/	
2.5 The board of directors consists of sufficient number of independent directors who are knowledgeable and independent.	1	
2.6 The board of directors oversee the development and execution of internal control system including control environment, risk assessment, control activities, information and communication, and monitoring activities.	/	

## 3. With the board oversight, Management establishes structures, reporting lines, and appropriate authorities and responsibilities in the pursuit of objectives.

Question	Yes	No
3.1 Management establish organization structure which support the organization's goal, which taking into account business, regulation, and effective internal control system e.g.	1	
Segregation of duties, the direct reporting line of internal audit to the Audit Committee,		
clear reporting line etc.		
3.2 Senior management define reporting line which considered appropriate accountabilities, responsibilities and communication channel.	/	
3.3 Clear and appropriate authority delegation of authority among the board of directors,	/	
senior management, management and staff is in place.		

#### 4. The organization demonstrates a commitment to attract, develop, and retain competent individuals.

Question	Yes	No
4.1 Policies and practice to attract, develop, and retain competent individuals is in place and is reviewed regularly.	/	
4.2 The organization has processes of performance evaluation, incentive, reward and penalty. The processes are communicated to all level of management and employees.	/	
4.3 The organization has a procedure to handle insufficiency of competent staff properly.	/	
4.4 The organization has a human resource management process of recruiting, development, mentoring, coaching, retaining for all level of management and employees.	/	
4.5 The organization has the appropriate succession plan.	/	

### 5. The organization assigns roles and responsibility of internal control in the pursuit of objectives.

Question	Yes	No
5.1 The board of directors and management establish the mechanisms to communicate and enforce accountability for performance of internal control responsibilities across organization and implement corrective action as necessary.	/	
5.2 The board of directors and management establish proper performance evaluation, incentives, and rewarding system taking into account code of conduct, short-term and long-term business objectives.	/	
5.3 The board of directors and management align incentives and rewards with the fulfillment of internal control responsibilities in the achievement of objectives.	/	
5.4 The board of directors and management evaluate and adjust pressures associated with the achievement of objectives as they assign responsibilities.	/	

### **Risk Assessment**

6. Organization specifies objectives with sufficient clarify to enable the identification and assessment of risks relating to objectives.

Question	Yes	No
6.1 The organization complies with the Generally Accepted Accounting Principles (GAAP)	/	
that are appropriate for its business and ensures the existence, completeness, rights and		
obligation, and valuation.		
6.2 The organization defines financial materiality by assessing factors such as stakeholders,	/	
transaction size, and business trends.		
6.3 The organization's financial statements reflect actual operational activities.	/	
6.4 The board of directors or the Risk Management Committee approves and communicates	/	
risk management policies to management and employees as part of the organization		
culture.		

## 7. The organization identifies risks to the achievement of its objectives across the entity and analyzes risks as basis for determining how the risks should be managed.

Question	Yes	No
7.1 The organization identifies comprehensive risk that may affect the operational activities at corporate level, entity level, unit level, and functional level.	/	
7.2 The organization assess comprehensive risk that may result from internal and external factors, including strategic risk, operational risk, reporting risk, compliance risk, and IT risk.	/	
7.3 Management of all level participates in risk management.	/	
7.4 The organization prioritize risk through frequency and impact assessment.	/	
7.5 The organization has measures and plans to manage risk through risk acceptance, risk reduction, risk avoidance, or risk sharing.	/	

### 8. The organization considers the potential for fraud in assessment risks to the achievement of objectives.

Question	Yes	No
8.1 The organization assess fraud risk resulting from falsify reporting, financial loss, corruption, management override of internal controls, misrepresentation of material reports, or embezzlement.	/	
8.2 The organization reviews its performance measurements through achievement likelihood assessment and reviews incentive program to ensures that it does not encourage misconduct such as unrealistic target to encourage misrepresentation.	/	
8.3 Audit Committee reviews and inquires management regarding fraud likelihood and fraud preventive and corrective measures.	/	
8.4 The organization communicates to its employees to ensure that they understand and comply with policies and guidelines.	/	

### 9. The organization identifies and assesses changes that could significantly impact the system of internal control.

Question	Yes	No
9.1 The organization assess external changes that may affect its operation, internal control,	/	
and financial reporting; and defines sufficient measures to respond to those changes.		
9.2 The organization assess changes in business operation that may affect its operation,	/	
internal control, and financial reporting; and defines sufficient measures to respond to those		
changes.		
9.3 The organization assess changes in organization leaders that may affect its operation,	/	
internal control, and financial reporting; and defines sufficient measures to respond to those		
changes.		

#### **Control Activities**

## 10. The organization selects and develops control activities that contribute to the mitigation of risks to the achievement of objectives to acceptable levels.

Question	Yes	No
10.1 The organization's control measures are appropriate with its organization specific risks such as environmental, operational complexity, functional, operational boundary, and other specifics.	/	
10.2 The organization has written internal control measures that appropriately covers its activities such as policies and procedures relating to the financial transactions, procurement process and other administrations which includes roles and responsibilities, and clearly indicate level of authority to prevent fraud such as the determination of authority level of the management in each level, capital expenditures approval process, procurement and	/	
vendor selection process, transactional recording, approval process, requisition and disbursement process etc. by arranging the processes for the following cases  10.2.1 Collect and regularly update information on major shareholders, Directors, Management, and their related parties to assist in monitoring and reviewing related party transactions or conflict of interest transactions.  10.2.2 In case the organization approves or enters into long-term contract with related party, the organization monitors to ensure compliance throughout the contract duration.	/	
10.3 Control activities include a range and variety of controls and may include a balance of approaches to mitigate risk, considering both manual and automated controls, and preventive and detective controls.	1	
10.4 Management considers control activities at various levels in the entity.	/	
10.5 The organization segregates the following duties: (1) approval (2) data entry (3) custodial	/	

## 11. The organization selects and develops general control activities over technology to support the achievement of objectives.

Question	Yes	No
11.1 The organization should determines the dependency and linkage between business processes and technology general controls.	/	
11.2 The organization should have a proper control on IT infrastructure.	1	
11.3 The organization should have a proper IT security system.	1	
11.4 The organization should have a proper control on acquisition, development and maintenance of IT system.	/	

## 12. The organization deploys control activities through policies that establish what is expected and in procedure that put policies into action.

Question	Yes	No
12.1 The organization has a policy that prevents major shareholders, directors, management from trading based on inside information by using approval process guided by regulators.	/	
12.2 The organization has a policy indicated that transaction approval process has to be executed by an independent without conflict of interest.	/	
12.3 The organization has a policy indicated that transaction approval processes are based on arm's length principle.	/	
12.4 The organization has a process to monitor performance and provide directions to its subsidiaries.	/	
12.5 The organization defines roles and responsibilities for its management and employees to carryout policies and processes.	/	
12.6 The policies and processes are implemented within the proper time frame by the competent personnel including the comprehensiveness of the incident management process	/	
12.7 The organization reviews the appropriateness of its policies and processes regularly.	/	

### **Information & Communication**

13. The organization obtains or generates and users relevant, quality information to support the functioning of other components of internal control.

Question	Yes	No
13.1 A process is in place to identify quality and relevance internal and external information required to achieve the objectives.	1	
13.2 Information usage costs and benefits are considered. The consideration should include quantity and correctness of information.	/	
13.3 The board of directors has material information sufficiently to make decision. The information may include detail of the agenda, reason, impact to the organization and	/	
optional solution.		

Question	Yes	No
13.4 The organization has processes to schedule the board meeting and provide necessary and sufficient supporting information before a specific time as the requirement by laws or regulation.	/	
13.5 The organization should document sufficient information in the board of directors' minute of meeting to ensure appropriateness of directors duties, for examples, memo probing the question to management, comments and reason of disagreement	/	
13.6 The organization has proper 13.6.1 Document retention process to ensure completeness and filing of all important document.	1	
13.6.2 Control decencies and corrective action report from both external and internal auditors.	/	

## 14. The organization internally communicates information, including objectives and responsibilities for internal control, necessary to support the functioning of other components internal control.

Question	Yes	No
14.1 The organization effectively communicates relevant and timely information regarding internal control and provides appropriate communications channels.	/	
14.2 The organization reports material information to the board of directors consistently. Otherwise, the board of directors is enabled to access necessary information regards of their duties or reviews transaction i.e. the directors allows to request information from assigned a contact person, external auditors, internal auditors and they can request for the board meeting and other meeting between directors and senior managements.	/	
14.3 The organization provides separate communication channels, such as whistle-blower hotlines, are in place and serve as fail-safe mechanisms to enable anonymous or confidential communication from internal parties.	/	

## 15. The organization communicates with external parties regarding matters affecting the functioning of other components of internal control.

Question	Yes	No
15.1 The organization effectively communicates relevant and timely information regarding internal control to external parties and provides appropriate communications channels i.e.	/	
investor relation and customer complain hotline.		
15.2 The organization provides separate communication channels, such as whistle-blower	/	
hotlines, are in place and serve as fail-safe mechanisms to enable anonymous or		
confidential communication from external parties.		

### **Monitoring Activities**

## 16. The organization selects, develops, and performs ongoing and/ or separate evaluations to ascertain whether the components of internal control are present and functioning.

Question	Yes	No
16.1 The organization develop the code of ethics and establish conflict of interests ongoing evaluation process i.e. employees perform self-evaluation and report to their supervisor and	/	
the internal auditors performs auditing and report to audit committee.		
16.2 Has internal evaluation this may perform by employees' self-evaluation or using internal audit to conduct separate evaluation.	/	
16.3 Management varies frequency of evaluation depending on changing condition.	/	
16.4 Evaluators who perform ongoing and separate evaluations have sufficient knowledge to understand what is being evaluated.	/	
16.5 Internal audit department has direct reported line to audit committee.	/	
16.6 The organization supports the internal audit activities to comply with International Standards for the Professional Practice of Internal Auditing, IIA.	/	

## 17. The organization evaluates and communicates internal control deficiencies in a timely manner to those parties responsible for taking corrective action, including senior management and the board of directors, as appropriate.

Question	Yes	No
17.1 The organization evaluates and communicates material internal control deficiencies in a timely manner to those parties responsible for taking corrective action	/	
17.2 The organization develop policies for reporting the control deficiency including:  17.2.1 Management report the facts and circumstances of significant fraudulent act,	/	
illegal acts and the other circumstance that impact over reputation and financial reporting to Board of Directors in a timely basis.	,	
17.2.2 Report significant control deficiency and propose its corrective action to the board of directors/ audit committee.	/	
17.2.3 Report status of remediation plan or corrective action to board of directors/ audit committee.	1	

## **Attachment 10**

Statement of the Board of Directors' Responsibility for Financial Statements and Auditor's Report and Financial Statements

Attachment 10

Statement of the Board of Directors' Responsibility for Financial Statements

The Board of Directors of TISCO Financial Group Public Company Limited is responsible for the Company's financial

statements, the consolidated financial statements of the Company and its subsidiaries, and all financial information presented in the

annual report. The financial statements have been prepared in accordance with generally accepted accounting standards applicable in Thailand, which are based on appropriate accounting policies, consistently applied and practiced, prudent judgment and best

accounting estimates. All material information has been sufficiently disclosed in the notes to financial statements. These financial

statements also have been made in compliance with the stipulations of the Notification of the Bank of Thailand, the Office of the

Securities and Exchange Commission and the Stock Exchange of Thailand. The financial statements have been audited and

expressed with unqualified audit opinion by an independent auditor, which reflected fair and transparent financial position and

operating performance that is useful information for shareholders and general investors.

The Board of Directors has established effective risk management and internal control systems to ensure that the

reliability and completeness of financial information are in place, with the ability to protect the Company's assets, as well as

identifying the weaknesses of operation in order to adequately prevent operational risk.

In this regard, the Board of Directors has appointed the Audit Committee, comprising independent directors, to oversee

qualitative aspects of financial reporting and internal control systems. The opinion of the Audit Committee with regard to these

matters appears in the Report of the Audit Committee in this annual report.

The Board of Directors views that the Company's internal control systems are satisfactory and provide reasonable

assurance as to the reliability of both the Company's financial statements and the consolidated financial statements of the Company

and its subsidiaries as of December 31, 2016.

Pliu Mangkornkanok

(Mr. Pliu Mangkornkanok)

Chairman of the Board

Suthas Ruangmanamongkol

(Mr. Suthas Ruangmanamongkol)

Group Chief Executive

A 10-1

TISCO Financial Group Public Company Limited and its subsidiary companies Report and consolidated financial statements 31 December 2016

# **Independent Auditor's Report**

To the Shareholders of TISCO Financial Group Public Company Limited

#### **Opinion**

I have audited the accompanying consolidated financial statements of TISCO Financial Group Public Company Limited and its subsidiaries (the Group), which comprise the consolidated statement of financial position as at 31 December 2016, and the related consolidated statements of comprehensive income, changes in equity and cash flows for the year then ended, and notes to the consolidated financial statements, including a summary of significant accounting policies, and have also audited the separate financial statements of TISCO Financial Group Public Company Limited for the same period.

In my opinion, the financial statements referred to above present fairly, in all material respects, the financial position of TISCO Financial Group Public Company Limited and its subsidiaries and of TISCO Financial Group Public Company Limited as at 31 December 2016, their financial performance and cash flows for the year then ended in accordance with Thai Financial Reporting Standards.

#### **Basis for Opinion**

I conducted my audit in accordance with Thai Standards on Auditing. My responsibilities under those standards are further described in the *Auditor's Responsibilities for the Audit of the Financial Statements* section of my report. I am independent of the Group in accordance with the Code of Ethics for Professional Accountants as issued by the Federation of Accounting Professions under the Royal Patronage of His Majesty the King as relevant to my audit of the financial statements, and I have fulfilled my other ethical responsibilities in accordance with the Code. I believe that the audit evidence I have obtained is sufficient and appropriate to provide a basis for my opinion.

#### **Key Audit Matters**

Key audit matters are those matters that, in my professional judgement, were of most significance in my audit of the financial statements of the current period. These matters were addressed in the context of my audit of the financial statements as a whole, and in forming my opinion thereon, and I do not provide a separate opinion on these matters.

I have fulfilled the responsibilities described in the *Auditor's Responsibilities for the Audit of the Financial Statements* section of my report, including in relation to these matters. Accordingly, my audit included the performance of procedures designed to respond to my assessment of the risks of material misstatement of the financial statements. The results of my audit procedures, including the procedures performed to address the matters below, provide the basis for my audit opinion on the accompanying financial statements as a whole.

Key audit matters and how audit procedures respond for each matter are described below.

#### Allowance for doubtful accounts for loans to customers

As discussed in Note 1.6.9 and 3.6 to the financial statements, as at 31 December 2016, the Group had loans to customers of Baht 224,934 million (accounting for 83% of total assets) and allowance for doubtful accounts of Baht 7,984 million, which is a material amount. The estimation of allowance for doubtful accounts was made based on the criteria established by the Bank of Thailand and adjusted to incorporate the additional amounts that are is expected not to be collectible and a reserve to account for cyclical business factors, which relies on various assumptions. Management is required to exercise considerable judgement in determining the assumptions to be used in estimating the losses expected to be incurred as a result of debtors being unable to repay principal and interest, and in determining the timing of such recognition. Therefore, I have focused on examining the adequacy of the allowance for doubtful accounts for the loans to customers.

I have performed audit procedures on the allowance for doubtful accounts as follows:

- 1. I gained an understanding of the estimation process and the Group's recording of allowance for doubtful accounts.
- 2. I assessed and tested the internal controls relevant to the recording of allowance for doubtful accounts, collection of debt and the calculation of allowance for doubtful accounts for loans to customers, including the loan classification process and collateral valuation, by making enquiry of responsible executives, gaining an understanding of the controls and selecting representative samples to test the operation of the designed controls.
- 3. I checked the accuracy of the data used in the calculation of allowance for doubtful accounts to its source.

- 4. I performed analytical procedures to compare the assumptions that the Group used to calculate allowance for doubtful accounts with historical data, and evaluated the methods that the Group elected to use in estimating allowance for doubtful accounts for each type of product.
- 5. I reviewed the accuracy of loan's information and tested the accuracy of loan classification as the end of reporting period.
- 6. I assessed the allowance calculated by the management as follows:
  - 6.1 In cases where the Group set loan loss provisions on a specific basis, I selected a random sample of customers to test the correctness of status of the loan, the loan classification and the existence of collateral, tested the calculation of the valuation of collateral and also tested whether the calculation of the allowance was in accordance with the Group's guidelines.
  - 6.2 In cases where the Group applied a collective approach to loan loss provisioning, I tested the calculation of the probability of default and loss given default and I also tested the allowance calculation.

#### Interest income recognition

The Group's interest income recognition policy is as discussed in note 1.6.1 to the financial statements. The Group's major source of revenue is interest income from loans, which amounted to Baht 16,012 million in the year 2016, accounting for 72% of total revenues. I focused my audit on recognition of interest income because there are a large number of customers such as retail loans, corporate loans and commercial lending loans. There are various types of credit, and there are a variety of conditions in the agreements, with the conditions for interest income recognition differing for each type of agreement. In addition the Group's recognition of interest income is primarily dependent on information technology. I therefore focused my audit on whether interest income was recognised in the correct amounts.

Most of the Group's revenues are recognised on the basis of data processed by information technology because of the large number of customers and the variety of conditions regarding income recognition in the relevant loan agreements. I assessed and tested the design and the operation of both the IT system controls and internal controls related to loan origination, collection, recognition of interest income and the cessation of the accrual of interest income. I also selected samples of loan agreements to evaluate whether lending, cash receipt and income transactions were recorded in accordance with the conditions in the loan agreement and in compliance with the Group's interest income recognition policy. In addition, I performed analytical procedures on interest income data and, on a sampling basis, examined significant adjustments made through journal vouchers.

#### Other Information

Management is responsible for the other information. The other information comprise the information included in annual report of the Group, but does not include the financial statements and my auditor's report thereon. The annual report of the Group is expected to be made available to me after the date of this auditor's report.

My opinion on the financial statements does not cover the other information and I do not express any form of assurance conclusion thereon.

In connection with my audit of the financial statements, my responsibility is to read the other information and, in doing so, consider whether the other information is materially inconsistent with the financial statements or my knowledge obtained in the audit or otherwise appears to be materially misstated.

When I read the annual report of the Group, if I conclude that there is a material misstatement therein, I am required to communicate the matter to those charged with governance for correction of the misstatement.

# Responsibilities of Management and Those Charged with Governance for the Financial Statements

Management is responsible for the preparation and fair presentation of the financial statements in accordance with Thai Financial Reporting Standards, and for such internal control as management determines is necessary to enable the preparation of financial statements that are free from material misstatement, whether due to fraud or error.

In preparing the financial statements, management is responsible for assessing the Group's ability to continue as a going concern, disclosing, as applicable, matters related to going concern and using the going concern basis of accounting unless management either intends to liquidate the Group or to cease operations, or has no realistic alternative but to do so.

Those charged with governance are responsible for overseeing the Group's financial reporting process.

#### **Auditor's Responsibilities for the Audit of the Financial Statements**

My objectives are to obtain reasonable assurance about whether the financial statements as a whole are free from material misstatement, whether due to fraud or error, and to issue an auditor's report that includes my opinion. Reasonable assurance is a high level of assurance, but is not a guarantee that an audit conducted in accordance with Thai Standards on Auditing will always detect a material misstatement when it exists. Misstatements can arise from fraud or error and are considered material if, individually or in the aggregate, they could reasonably be expected to influence the economic decisions of users taken on the basis of these financial statements.

As part of an audit in accordance with Thai Standards on Auditing, I exercise professional judgement and maintain professional skepticism throughout the audit. I also:

- Identify and assess the risks of material misstatement of the financial statements, whether
  due to fraud or error, design and perform audit procedures responsive to those risks, and
  obtain audit evidence that is sufficient and appropriate to provide a basis for my opinion.
  The risk of not detecting a material misstatement resulting from fraud is higher than for one
  resulting from error, as fraud may involve collusion, forgery, intentional omissions,
  misrepresentations, or the override of internal control.
- Obtain an understanding of internal control relevant to the audit in order to design audit
  procedures that are appropriate in the circumstances, but not for the purpose of expressing
  an opinion on the effectiveness of the Group's internal control.
- Evaluate the appropriateness of accounting policies used and the reasonableness of accounting estimates and related disclosures made by management.
- Conclude on the appropriateness of management's use of the going concern basis of accounting and, based on the audit evidence obtained, whether a material uncertainty exists related to events or conditions that may cast significant doubt on the Group's ability to continue as a going concern. If I conclude that a material uncertainty exists, I am required to draw attention in my auditor's report to the related disclosures in the financial statements or, if such disclosures are inadequate, to modify my opinion. My conclusions are based on the audit evidence obtained up to the date of my auditor's report. However, future events or conditions may cause the Group to cease to continue as a going concern.
- Evaluate the overall presentation, structure and content of the financial statements, including the disclosures, and whether the financial statements represent the underlying transactions and events in a manner that achieves fair presentation.



Obtain sufficient appropriate audit evidence regarding the financial information of the entities
or business activities within the Group to express an opinion on the consolidated financial
statements. I am responsible for the direction, supervision and performance of the Group
audit. I remain solely responsible for my audit opinion.

I communicate with those charged with governance regarding, among other matters, the planned scope and timing of the audit and significant audit findings, including any significant deficiencies in internal control that I identify during my audit.

I also provide those charged with governance with a statement that I have complied with relevant ethical requirements regarding independence, and to communicate with them all relationships and other matters that may reasonably be thought to bear on my independence, and where applicable, related safeguards.

From the matters communicated with those charged with governance, I determine those matters that were of most significance in the audit of the financial statements of the current period and are therefore the key audit matters. I describe these matters in my auditor's report unless law or regulation precludes public disclosure about the matter or when, in extremely rare circumstances, I determine that a matter should not be communicated in my report because the adverse consequences of doing so would reasonably be expected to outweigh the public interest benefits of such communication.

The engagement partner on the audit resulting in this independent auditor's report is Miss Somjai Khunapasut.

Somjai Khunapasut

Jongan Upt.

Certified Public Accountant (Thailand) No. 4499

EY Office Limited

Bangkok: 9 February 2017

#### Statement of financial position

As at 31 December 2016

(Unit: Thousand Baht)

		Consolidated fina	incial statements	Separate financial statements			
	Note	2016	2015	2016	2015		
Assets							
Cash		1,149,005	1,101,291	70	70		
Interbank and money market items - net	3.2	38,067,417	31,162,645	533,562	416,723		
Investments - net	3.4, 3.8	7,188,845	8,332,419	781,885	773,250		
Investments in subsidiaries and joint venture - net	3.5	442,750	284,107	19,469,082	19,370,077		
Loans to customers and accrued interest receivables	3.6, 3.8						
Loans to customers		245,114,243	259,724,989	1,803,100	2,699,200		
Accrued interest receivables		520,704	542,488	-	-		
Total loans to customers and accrued interest receivables		245,634,947	260,267,477	1,803,100	2,699,200		
Less: Deferred revenue		(20,180,240)	(21,465,152)	-	-		
Less: Allowance for doubtful accounts	3.7	(7,973,890)	(6,168,270)	-	-		
Less: Allowance for loss on debt restructuring	3.7	(9,748)	-	-	-		
Loans to customers and accrued interest receivables - net		217,471,069	232,634,055	1,803,100	2,699,200		
Properties foreclosed - net	3.8, 3.9	7,366	47,390	-	-		
Investment properties - net	3.10	32,157	32,157	778,245	778,245		
Premises and equipment - net	3.11	2,652,515	2,633,339	922,233	877,253		
Intangible assets - net	3.12	567,053	379,659	196,303	90,562		
Deferred tax assets	3.30	513,602	317,686	147,654	130,154		
Securities and derivatives business receivables - net		1,373,757	1,130,190	-	-		
Dividend receivable from subsidiaries		-	-	2,762,188	1,842,237		
Other assets	3.13	1,806,862	2,238,741	141,969	152,048		
Total assets		271,272,398	280,293,679	27,536,291	27,129,819		

#### Statement of financial position (continued)

As at 31 December 2016

(Unit: Thousand Baht)

		Consolidated fina	incial statements	Separate financ	ial statements
	Note	2016	2015	2016	2015
Liabilities and equity					
Liabilities					
Deposits	3.14	155,067,524	158,344,190	-	-
Interbank and money market items - net	3.15	5,196,603	10,030,060	-	-
Liabilities payable on demand		180,242	356,335	-	-
Derivatives liabilities	3.3	34,118	41,898	-	-
Debts issued and borrowings	3.16	70,328,919	74,518,919	5,930,000	6,900,000
Provision for long-term employee benefits	3.17	576,114	466,933	124,230	106,791
Deferred tax liabilities	3.30	2,581	1,748	-	-
Securities and derivatives business payables - net		1,510,870	1,275,029	-	-
Accrued interest payable		753,021	896,969	18,574	30,285
Income tax payable		565,781	312,895	37,001	28,176
Other liabilities	3.18	5,731,082	5,854,374	1,190,304	1,033,793
Total liabilities		239,946,855	252,099,350	7,300,109	8,099,045

# TISCO Financial Group Public Company Limited and its subsidiaries Statement of financial position (continued)

As at 31 December 2016

(Unit: Thousand Baht)

		Consolidated finan	cial statements	Separate financia	al statements	
	Note	2016	2015	2016	2015	
Equity				_		
Share capital	5					
Registered						
33,858 preference shares of Baht 10 each		339	339	339	339	
800,669,437 ordinary shares of Baht 10 each		8,006,694	8,006,694	8,006,694	8,006,694	
		8,007,033	8,007,033	8,007,033	8,007,033	
Issued and paid-up						
10,759 preference shares of Baht 10 each		<u>-</u>				
(31 December 2015: 18,558 shares of Baht 10 each)		108	186	108	186	
800,644,724 ordinary shares of Baht 10 each						
(31 December 2015: 800,636,925 shares of Baht 10 each	)	8,006,447	8,006,369	8,006,447	8,006,369	
		8,006,555	8,006,555	8,006,555	8,006,555	
Share premium						
Share premium on preference shares		-	-	95	163	
Share premium on ordinary shares		1,018,408	1,018,408	7,031,428	7,031,360	
		1,018,408	1,018,408	7,031,523	7,031,523	
Other components of equity		1,447,136	1,381,775	104,978	94,016	
Retained earnings						
Appropriated-statutory reserve		801,000	709,500	801,000	709,500	
Unappropriated		19,951,807	16,979,196	4,292,126	3,189,180	
Equity attributable to equity holders of the Company		31,224,906	28,095,434	20,236,182	19,030,774	
Non-controlling interest of the subsidiaries		100,637	98,895			
Total equity		31,325,543	28,194,329	20,236,182	19,030,774	
Total liabilities and equity		271,272,398	280,293,679	27,536,291	27,129,819	

The accompanying notes are an integral part of the financial statements.

Mrs. Oranuch Apisaksirikul

(Chairperson of the Executive Board)

บริษัท ทีลโก้ไฟแนนเรียลกลุ๊ป จำกัด (บหาเรม) TISCU Financial Group Public Company Limited

#### Statement of comprehensive income

For the year ended 31 December 2016

(Unit: Thousand Baht, except earnings per share expressed in Baht)

		Consolidated finan	cial statements	Separate financial statements		
	Note	2016	2015	2016	2015	
Interest income	3.22	16,011,544	16,887,553	49,741	79,673	
Interest expenses	3.23	(5,091,110)	(6,757,696)	(101,506)	(150,688)	
Net interest income		10,920,434	10,129,857	(51,765)	(71,015)	
Fee and service income		5,396,850	5,255,965	-	-	
Fee and service expenses		(230,082)	(198,932)	(13,477)	(11,821)	
Net fee and service income	3.24	5,166,768	5,057,033	(13,477)	(11,821)	
Net gains (losses) on trading and						
foreign exchange transactions	3.25	(9,468)	96,189	(6,945)	81,694	
Net gains (losses) on investments	3.26	12,594	128,907	-	47	
Share of profit from investments accounted						
for under equity method	3.5.2	131,212	97,655	-	-	
Dividend income		78,973	92,332	2,762,188	1,842,237	
Penalty fee income from loans		364,260	452,694	-	-	
Income from business promotion relating to						
the hire purchase business		273,903	348,001	-	-	
Intercompany supporting fee income	3.34	-	-	1,781,876	1,560,722	
Other operating income	3.28	121,637	86,258	75,138	65,902	
Total operating income		17,060,313	16,488,926	4,547,015	3,467,766	
Expense from business promotion relating to						
the hire purchase business		302,924	396,303	<u> </u>	-	
Total net operating income		16,757,389	16,092,623	4,547,015	3,467,766	
Operating expenses						
Employee's expenses		4,298,798	3,379,795	888,837	643,656	
Directors' remuneration		12,745	12,680	12,745	12,680	
Premises and equipment expenses		970,203	928,890	366,543	352,397	
Taxes and duties		208,869	212,862	1,762	1,647	
Other operating exenses	3.29	1,050,415	992,794	81,128	87,904	
Total operating expenses		6,541,030	5,527,021	1,351,015	1,098,284	
Bad debt, doubtful accounts and impairment losses	3.27	3,972,366	5,277,415	<u> </u>	-	
Profit before income tax expenses		6,243,993	5,288,187	3,196,000	2,369,482	
Income tax expenses	3.30	1,220,410	1,032,464	77,070	105,888	
Profit for the year		5,023,583	4,255,723	3,118,930	2,263,594	

Statement of comprehensive income (continued)

For the year ended 31 December 2016

(Unit: Thousand Baht, except earnings per share expressed in Baht)

		Consolidated finan	cial statements	Separate financia	al statements	
	Note	2016	2015	2016	2015	
Other comprehensive income	3.31					
Other comprehensive income to be reclassified						
to profit or loss in subsequent period						
Gains (losses) on change in value of						
available-for-sale investments	3.20	59,888	(334,715)	15,580	(152,219)	
Share of other comprehensive income of joint venture:						
Cash flow hedges of joint venture		27,431	(20,802)	-	-	
Income tax effects	3.30, 3.32	(11,978)	66,943	(3,116)	30,444	
Other comprehensive income to be reclassified						
to profit or loss in subsequent period - net of income tax		75,341	(288,574)	12,464	(121,775)	
Other comprehensive income not to be reclassified						
to profit or loss in subsequent period						
Actuarial gains (losses)		(40,122)	6,091	(6,745)	(10,328)	
Share of other comprehensive income of joint venture:						
Actuarial gains of joint venture		-	26	-	-	
Income tax effects	3.30, 3.32	7,995	(1,188)	1,349	2,066	
Other comprehensive income not to be reclassified						
to profit or loss in subsequent period - net of income tax		(32,127)	4,929	(5,396)	(8,262)	
Other comprehensive income for the year		43,214	(283,645)	7,068	(130,037)	
Total comprehensive income for the year		5,066,797	3,972,078	3,125,998	2,133,557	
Profit attributable to						
Equity holders of the Company	3.33	5,005,894	4,250,119	3,118,930	2,263,594	
Non-controlling interests of the subsidiaries		17,689	5,604			
		5,023,583	4,255,723			
Total comprehensive income attributable to						
Equity holders of the Company		5,050,062	3,966,053	3,125,998	2,133,557	
Non-controlling interests of the subsidiaries		16,735	6,025			
		5,066,797	3,972,078			
Earnings per share of equity holders of the Company						
Basic earnings per share	3.33	6.25	5.31	3.90	2.83	

#### Cash flow statement

For the year ended 31 December 2016

(Unit: Thousand Baht)

	Consolidated finar	ncial statements	Separate financia	al statements	
	2016	2015	2016	2015	
Cash flows from operating activities					
Profit before income tax expenses	6,243,993	5,288,187	3,196,000	2,369,482	
Adjustments to reconcile profit before income tax expenses					
to net cash provided by (paid from) operating activities					
Depreciation and amortisation	252,316	214,709	93,702	80,805	
Bad debts and doubtful accounts	6,094,764	7,070,231	-	-	
Share of profit from investments accounted for under equity method	(131,212)	(97,655)	-	-	
Allowance for impairment of investments (reversal)	4,420	(822)	-	(47)	
Allowance for impairment of property foreclosed	11,128	1	-	-	
Gains on disposal of investments in securities	(17,682)	(131,268)	(9,142)	-	
Unrealised (gains) losses on foreign exchange					
transactions and trading derivatives	(851)	(80,656)	6,945	(81,694)	
Gains on disposal of equipment	(14,127)	(1,619)	-	-	
Losses on written-off of equipment	941	2,909	45	17	
Losses on written-off intangible assets	6,218	78	-	-	
Losses on changes in value of investment properties	-	406	-	-	
Gains on disposal of properties foreclosed	(73,175)	(49,810)	-	-	
Employee benefit expenses	89,986	95,269	16,643	14,910	
(Increase) decrease in accrued income	(19,887)	(14,654)	5,455	(14,215)	
Increase (decrease) in accrued expenses	413,512	(279,820)	147,420	(61,956)	
Net interest income	(10,920,434)	(10,129,857)	51,765	71,015	
Dividend income	(78,973)	(92,332)	(2,762,188)	(1,842,237)	
Cash received on interest income	16,335,057	17,201,200	49,707	79,747	
Cash paid on interest expenses	(4,234,443)	(5,822,706)	(113,216)	(161,115)	
Cash received on dividend income	78,973	92,332	1,842,237	1,693,238	
Cash paid on income tax expenses	(1,173,584)	(1,275,371)	(87,512)	(95,573)	
Profit from operating activities before changes					
in operating assets and liabilities	12,866,940	11,988,752	2,437,861	2,052,377	
Operating assets (increase) decrease					
Interbank and money market items	(6,904,757)	6,895,479	(116,840)	112,458	
Loans to customers	6,771,626	13,993,726	896,100	455,100	
Securities and derivatives business receivables	(243,566)	689,068	-	-	
Receivables from clearing house	103,127	43,907	-	-	
Properties foreclosed	2,376,862	2,801,136	-	-	
Other assets	-188,541	-847,155	4,659	27,592	

#### **Cash flow statement (continued)**

# For the year ended 31 December 2016

(Unit: Thousand Baht)

	Consolidated final	ncial statements	Separate financial statements		
	2016	2015	2016	2015	
Operating liabilities increase (decrease)					
Deposits	(3,276,666)	(47,244,657)	-	-	
Interbank and money market items	(4,833,456)	(662,375)	-	-	
Liabilities payable on demand	(176,093)	(43,582)	-	-	
Securities and derivative business payables	235,841	24,962	-	-	
Short-term debts issued and borrowings	(20,370,000)	(6,567,300)	(970,000)	(769,400)	
Payable to clearing house	(96,576)	(756,680)	-	-	
Provision for long-term employee benefits	(20,927)	(25,959)	(5,948)	(4,271)	
Other liabilities	(1,213,333)	(378,844)	9,090	(2,940)	
Net cash flows from (used in) operating activities	(14,969,519)	(20,089,522)	2,254,922	1,870,916	
Cash flows from investing activities					
Cash paid for purchase of investment in securities held for investment	(7,759,049)	(17,004,795)	-	-	
Cash received from disposal of investment in securities					
held for investment	8,968,790	23,346,837	-	-	
Cash paid for purchase of equipment	(223,346)	(309,088)	(105,866)	(237,922)	
Cash paid for purchase of intangible assets	(242,740)	(102,938)	(138,602)	(31,690)	
Cash received from disposal of equipment	14,168	1,619	9,142	-	
Cash paid for share capital increase of subsidiary	-	-	(99,006)	-	
Net cash flows from (used in) investing activities	757,823	5,931,635	(334,332)	(269,612)	
Cash flows from financing activities					
Cash received from issuance of long-term debentures	16,180,000	17,680,000	-	-	
Cash paid for the redemption of long-term debentures	-	(2,000,000)	-	-	
Dividend paid	(1,920,590)	(1,601,304)	(1,920,590)	(1,601,304)	
Net cash flows from (used in) financing activities	14,259,410	14,078,696	(1,920,590)	(1,601,304)	
Net increase (decrease) in cash	47,714	(79,191)	-	-	
Cash at beginning of the year	1,101,291	1,180,482	70	70	
Cash at end of the year	1,149,005	1,101,291	70	70	
	<del></del> :			<del></del>	

#### TISCO Financial Group Public Company Limited and its subsidiaries Statement of changes in equity

For the year ended 31 December 2016

(Unit: Thousand Baht)

		Consolidated financial statements												
					Equ	uity attributable	to equity holders	of the Company						
						Oth	er components of	equity						
								Adjustment from						
								business						
								combination					Equity	
					Surplus (deficit) on		Share of other	of entities under				Total equity	attributable	
					changes in value of	Surplus on	comprehensive	common control	Total other			attributable to	to non-controlling	
		Issued and	paid-up	Share premium on	available-for-sale	revaluation	income of	under holding	components	Retained	d earnings	equity holders of	interests of	
	Note	Preference shares	Ordinary shares	ordinary shares	investments	of assets	joint venture	restructuring plan	of equity	Appropriated	Unappropriated	the Company	the subsidiaries	Total
Balance as at 1 January 2015		336	8,006,219	1,018,408	101,480	909,249	(9,641)	679,266	1,680,354	596,300	14,429,068	25,730,685	93,008	25,823,693
Dividend paid	4	-	-	-	-	-	-	-	-	-	(1,601,304)	(1,601,304)	-	(1,601,304)
Transfer inappropriated retained earnings														
to statutory reserve		-	-	-	-	-	-	-	-	113,200	(113,200)	-	-	-
Profit for the year		-	-	-	-	-	-	-	-	-	4,250,119	4,250,119	5,604	4,255,723
Other comprehensive income for the year		-	-	-	(267,772)	-	(20,802)	-	(288,574)	-	4,508	(284,066)	421	(283,645)
Total comprehensive income for the year		-	-	-	(267,772)	-	(20,802)	-	(288,574)	-	4,254,627	3,966,053	6,025	3,972,078
Transfer surplus on revaluation of assets														
to retained earnings		-	-	-	-	(10,005)	-	-	(10,005)	-	10,005	-	-	-
Preference shares converted to ordinary shares		(150)	150	-	-	-	-	-	-	-	-	-	-	-
Decrease in non-controlling interests of the subsidai	iries			<u> </u>									(138)	(138)
Balance as at 31 December 2015		186	8,006,369	1,018,408	(166,292)	899,244	(30,443)	679,266	1,381,775	709,500	16,979,196	28,095,434	98,895	28,194,329
Balance as at 1 January 2016		186	8,006,369	1,018,408	(166,292)	899,244	(30,443)	679,266	1,381,775	709,500	16,979,196	28,095,434	98,895	28,194,329
Dividend paid	4	-	-	-	-	-	-	-	-	-	(1,920,590)	(1,920,590)	-	(1,920,590)
Transfer unappropriated retained earnings														
to statutory reserve			-			-		-		91,500	(91,500)	-		-
Profit for the year		-	-	-	-	-	-	-	-	-	5,005,894	5,005,894	17,689	5,023,583
Other comprehensive income for the year		-	-	-	47,910	-	27,431	-	75,341	-	(31,173)	44,168	(954)	43,214
Total comprehensive income for the year		-	-	-	47,910	-	27,431	-	75,341	-	4,974,721	5,050,062	16,735	5,066,797
Transfer surplus on revaluation of assets														
to retained earnings		-	-	-	-	(9,980)	-	-	(9,980)	-	9,980	-	-	-
Preference shares converted to ordinary shares		(78)	78	-	-	-	-	-	-	-	-	-	-	-
Decrease in non-controlling interests of the subsidai	iries			<del></del>									(14,993)	(14,993)
Balance as at 31 December 2016		108	8,006,447	1,018,408	(118,382)	889,264	(3,012)	679,266	1,447,136	801,000	19,951,807	31,224,906	100,637	31,325,543

Statement of changes in equity (continued)

For the year ended 31 December 2016

(Unit: Thousand Baht)

Separate final	ncial statemei	U,
----------------	----------------	----

Paris			Other components of equity						<u>'</u>			
Peter							Deficit on					
Marcian   Marc			Issued and	Issued and paid-up		d-up Share premium c			Total other			
Balance as at January 2015   336   8,006.219   295   7,031,228   (12,198   229,490   217,292   596,300   2,646,851   18,496,252   1,601,304   1,601,			Preference	Ordinary	Preference	Ordinary	available-for-sale	revaluation of	components	Retained	earnings	
Profit for the year   1   1   1   1   1   1   1   1   1		Note	shares	shares	shares	shares	investmens	assets	of equity	Appropriated	Unappropriated	Total
Profit for the year	Balance as at 1 January 2015		336	8,006,219	295	7,031,228	(12,198)	229,490	217,292	596,300	2,646,851	18,498,521
Profit for the year   Cheer comprehensive income for the year   Cheer	Dividend paid	4	-	-	-	-	-	-	-	-	(1,601,304)	(1,601,304)
Other comprehensive income for the year         J	Transfer unappropriated retained earnings to statutory reserve		-	-	-	-	-	-	-	113,200	(113,200)	-
Total comprehensive income for the year	Profit for the year		-	-	-	-	-	-	-	-	2,263,594	2,263,594
Transfer surplus on revaluation of assets to retained earnings         C <td>Other comprehensive income for the year</td> <td></td> <td>-</td> <td>-</td> <td>-</td> <td>-</td> <td>(121,775)</td> <td>-</td> <td>(121,775)</td> <td>-</td> <td>(8,262)</td> <td>(130,037)</td>	Other comprehensive income for the year		-	-	-	-	(121,775)	-	(121,775)	-	(8,262)	(130,037)
Preference shares converted to ordinary shares   150   150   150   132   132	Total comprehensive income for the year	·	-	-	-	-	(121,775)	-	(121,775)	-	2,255,332	2,133,557
Balance as at 31 December 2015         186         8,006,369         163         7,031,360         (133,973)         227,989         94,016         709,500         3,189,180         19,030,774           Balance as at 1 January 2016         186         8,006,369         163         7,031,360         (133,973)         227,989         94,016         709,500         3,189,180         19,030,774           Dividend paid         4         2         2         2         2         2         2         2         2         91,500         (1,920,590)           Transfer unappropriated retained earnings to statutory reserve         2         2         2         2         2         2         2         91,500         (91,500)         2           Profit for the year         3         3         2         3         4         2         3         4         3         4         3         4         3         4         3         4         4         4         2         4         2         4         2         4         91,500         (91,500)         4         91,500         (91,500)         7         6         1         2         4         2         4         7         91,500         (91,500) <t< td=""><td>Transfer surplus on revaluation of assets to retained earnings</td><td></td><td>-</td><td>-</td><td>-</td><td>-</td><td>-</td><td>(1,501)</td><td>(1,501)</td><td>-</td><td>1,501</td><td>-</td></t<>	Transfer surplus on revaluation of assets to retained earnings		-	-	-	-	-	(1,501)	(1,501)	-	1,501	-
Balance as at 1 January 2016  186 8,006,369 163 7,031,360 (133,973) 227,989 94,016 709,500 3,189,180 19,030,774  19,020,590) 1,920,5	Preference shares converted to ordinary shares		(150)	150	(132)	132	-	-	-	-	-	-
Dividend paid         4         -         -         -         -         -         -         -         (1,920,590)         (1,920,590)         (1,920,590)         (1,920,590)         (1,920,590)         (1,920,590)         (1,920,590)         (1,920,590)         -         -         -         -         -         91,500         (91,500)         -         -         -         -         -         -         -         91,500         (91,500)         -         -         -         -         -         -         -         -         -         -         -         91,500         (91,500)         -	Balance as at 31 December 2015		186	8,006,369	163	7,031,360	(133,973)	227,989	94,016	709,500	3,189,180	19,030,774
Dividend paid         4         -         -         -         -         -         -         -         (1,920,590)         (1,920,590)         (1,920,590)         (1,920,590)         (1,920,590)         (1,920,590)         (1,920,590)         (1,920,590)         -         -         -         -         -         91,500         (91,500)         -         -         -         -         -         -         -         91,500         (91,500)         -         -         -         -         -         -         -         -         -         -         -         91,500         (91,500)         -												
Transfer unappropriated retained earnings to statutory reserve         -         -         -         -         -         -         -         -         91,500         (91,500)         -           Profit for the year         -	Balance as at 1 January 2016		186	8,006,369	163	7,031,360	(133,973)	227,989	94,016	709,500	3,189,180	19,030,774
Profit for the year	Dividend paid	4	-	-	-	-	-	-	-	-	(1,920,590)	(1,920,590)
Other comprehensive income for the year         -         -         -         -         12,464         -         12,464         -         12,464         -         15,396         7,068           Total comprehensive income for the year         -         -         -         -         12,464         -         12,464         -         3,113,534         3,125,998           Transfer surplus on revaluation of assets to retained earning         -         -         -         -         (1,502)         (1,502)         -         1,502         -           Preference shares converted to ordinary shares         (78)         78         (68)         68         -	Transfer unappropriated retained earnings to statutory reserve		-	-	-	-	-	-	-	91,500	(91,500)	-
Total comprehensive income for the year         -         -         -         -         -         12,464         -         12,464         -         3,113,534         3,125,998           Transfer surplus on revaluation of assets to retained earning         -         -         -         -         -         -         (1,502)         (1,502)         -         1,502         -           Preference shares converted to ordinary shares         (78)         78         (68)         68         -	Profit for the year		-	-	-	-	-	-	-	-	3,118,930	3,118,930
Transfer surplus on revaluation of assets to retained earning       -       -       -       -       -       (1,502)       (1,502)       -       1,502       -         Preference shares converted to ordinary shares       (78)       78       (68)       68       -       <	Other comprehensive income for the year		-	-	-	-	12,464	-	12,464	-	(5,396)	7,068
Preference shares converted to ordinary shares         (78)         78         (68)         68         -	Total comprehensive income for the year	·	-	-	-	-	12,464	-	12,464	-	3,113,534	3,125,998
	Transfer surplus on revaluation of assets to retained earning		-	-	-	-	-	(1,502)	(1,502)	-	1,502	-
Balance as at 31 December 2016 108 8,006,447 95 7,031,428 (121,509) 226,487 104,978 801,000 4,292,126 20,236,182	Preference shares converted to ordinary shares		(78)	78	(68)	68	-	-	-	-	-	-
	Balance as at 31 December 2016		108	8,006,447	95	7,031,428	(121,509)	226,487	104,978	801,000	4,292,126	20,236,182

# TISCO Financial Group Public Company Limited and its subsidiaries Notes to consolidated financial statements For the year ended 31 December 2016

# 1. Basis of preparation and presentation of financial statements and significant accounting policies

#### 1.1 Basis of preparation of financial statements

The financial statements have been prepared in accordance with Thai Financial Reporting Standards enunciated under the Accounting Profession Act B.E. 2547 and the regulation of the Bank of Thailand ("BOT"), and their presentation has been made in compliance with the Bank of Thailand's Notification No. Sor Nor Sor. 21/2558 regarding "Preparation and Announcement of Financial Statements of Commercial Banks and Parent Companies of Financial Holding Groups", dated 4 December 2015.

The financial statements in Thai language are the official statutory financial statements of the Company. The financial statements in English language have been translated from the Thai language financial statements.

The financial statements have been prepared on a historical cost basis except where otherwise disclosed in the accounting policies.

#### 1.2 Basis of consolidation financial statements

- a) The consolidated financial statements of TISCO Group include the financial statements of TISCO Financial Group Public Company Limited ("the Company") and its subsidiary companies ("the subsidiaries") as mentioned in Note 3.1 to the financial statements.
- b) The Company is deemed to have control over an investee or subsidiaries if it has rights, or is exposed, to variable returns from its involvement with the investee, and it has the ability to direct the activities that affect the amount of its returns.
- c) Subsidiaries are fully consolidated, from the date on which the Company obtains control, and continue to be consolidated until the date when such control ceases.
- d) The financial statements of the subsidiaries are prepared for the same reporting period and using the same significant accounting policies as the Company.
- e) Material balances and transactions between the Company and its subsidiaries have been eliminated from the consolidated financial statements.

f) Non-controlling interests represent the portion of profit or loss and net assets of the subsidiaries that are not held by the Company and are presented separately in the consolidated profit or loss and within equity in the consolidated statement of financial position.

# 1.3 Separate financial statements

The separate financial statements present investments in subsidiaries and joint ventures under the cost method.

#### 1.4 New financial reporting standards

#### a) Financial reporting standards that became effective in the current year

During the year, the Company and its subsidiaries have adopted the revised (revised 2015) and new financial reporting standards issued by the Federation of Accounting Professions which become effective for fiscal years beginning on or after 1 January 2016. These financial reporting standards were aimed at alignment with the corresponding International Financial Reporting Standards, with most of the changes directed towards revision of wording and terminology, and provision of interpretations and accounting guidance to users of standards. The adoption of these financial reporting standards does not have any significant impact on the Company's and its subsidiaries' financial statements.

#### b) Financial reporting standard that will become effective in the future

During the current year, the Federation of Accounting Professions issued a number of the revised financial reporting standards and interpretations (revised 2016) and new accounting treatment guidance which is effective for fiscal years beginning on or after 1 January 2017. These financial reporting standards were aimed at alignment with the corresponding International Financial Reporting Standards with most of the change directed towards revision of wording and terminology, and provision of interpretations and accounting guidance to users of standards.

The management of the Company and its subsidiaries believes that the revised financial reporting standards and interpretations and new accounting treatment guidance will not have any significant impact on the financial statements when they are initially applied. However, one standard involves change to key principles, which are summarised below.

#### TAS 27 (revised 2016) Separate Financial Statements

This revised standard stipulates an additional option to account for investments in subsidiaries, joint ventures and associates in separate financial statements under the equity method, as described in TAS 28 (revised 2016) Investments in Associates and Joint Ventures. However, the entity is to apply the same accounting treatment for each category of investment. If an entity elects to account for such investments using the equity method in the separate financial statements, it has to adjust the transaction retrospectively.

This standard will not have any significant impact on the Company's and its subsidiaries' financial statements because the management has decided to continue accounting for such investments under the cost method in the separate financial statements.

## 1.5 Change in accounting estimate used in recording allowance for doubtful accounts

During the first quarter of the year 2016, TISCO Bank changed an accounting estimate used in recording allowance for doubtful accounts for loan against auto license receivables, as follows:

TISCO Bank changed to setting aside allowance for doubtful accounts for loan against auto license receivables using a collective approach, based on historical loss and behavioral grading of the loan against auto license receivables, rather than rates of not less than 1% and not less than 2% of the debt balance net of collateral value excluding accrued interest receivables for loans classified as pass and special mention, respectively, and at 100% of the debt balance remaining after deducting the present value of expected future cash inflows from debt collection or from collateral disposal, with the discount interest rate and the year of collateral disposal being set with reference to BOT's Notifications, for non-performing loans that are classified as sub-standard, doubtful and doubtful of loss.

Such allowances are set aside in accordance with the BOT's Notifications issued on 10 June 2016.

The effect of this change in accounting estimate used in recording allowance for doubtful accounts was to decrease the outstanding balance of allowance for doubtful accounts for loans against auto license receivables as at 31 December 2016 by Baht 202 million. However, TISCO Bank did not reverse the decrease in allowance for doubtful accounts to revenue and instead retained the allowance as excess reserves.

#### 1.6 Significant accounting policies

#### 1.6.1 Income recognition

### a) Interest and discounts on loans

Interest on loans is recognised as income on an accrual basis and is based on principal outstanding. Hire purchase, finance lease and loan against auto license income are recognised over the installment period, using the effective interest rate.

The subsidiaries have policies for corporate loans on which interest payments have been defaulted for more than one month, it is the policy of its subsidiaries to cease accruing income. For other loan accounts which are overdue for more than three months, the recognition of interest income is ceased, already recorded accrued interest is reversed from accounts and after that interest will be recognised as income on a cash basis.

Accrual of interest is ceased for margin loans on which interest is overdue for more than two months and interest is then recognised on a cash basis.

The accounts will be reinstated to an accrual basis when the overdue amounts are received.

Interest or discounts already included in the face value of notes receivable or loans are recorded as deferred income and taken up as income evenly throughout the term of the notes or loans.

#### b) Interest and dividends on investment in securities

Interest on investment in securities is recognised as income on an accrual basis. Dividends on investment in securities are recognised as income when the right to receive the dividends is established.

#### c) Brokerage fees

Brokerage fees on securities and derivatives trading are recognised as income on the transaction dates.

#### d) Gains (losses) on trading in securities and derivatives

Gains (losses) on trading in securities and derivatives are recognised as income/expenses on the transaction dates.

#### e) Fee and service income

Fee and service income are recognised as income on an accrual basis.

#### 1.6.2 Expense recognition

a) Interest expenses

Interest expenses are charged to expenses on an accrual basis. Interest included in the face value of the notes payable is recorded as deferred interest and amortised to expenses evenly throughout the term of the notes.

b) Commissions and direct expenses of the hire purchase business

The subsidiaries record the initial commissions and direct expenses arising in respect of hire purchase contracts using the effective interest rate method, and deduct them from deferred revenue over the installment period.

Deferred revenue is stated net of commissions and direct expenses incurred at the initiation of the hire purchase contract.

1.6.3 Securities purchased under resale agreements according to private repurchase transactions

The subsidiary company operating banking business has purchased securities under resale agreements according to private repurchase transactions, which stipulate definite dates, terms and prices. Amounts paid for the securities purchased under resale agreements are presented under the caption of "Interbank and money market items" in the statements of financial position and the securities purchased are used as collateral.

Under securities purchased under resale agreements according to private repurchase transactions, the subsidiary obtains securities under resale agreements as collateral securities on terms which permit it to repledge or resell the securities to others.

Differences between the acquisition price and the selling price are recognised on an accrual basis over the term of the transaction by the effective interest rate method, and are presented as interest income.

#### 1.6.4 Investments

- a) Investments in trading securities are stated at fair value. Changes in the fair value of these securities are recorded in profit or loss.
- b) Investments in available-for-sale securities are stated at fair value. Changes in the fair value of these securities are recorded in comprehensive income, and will be recognised as part of profit or loss when the securities are sold.
- c) Investments in held-to-maturity debt securities are recorded at amortised cost less allowance for impairment loss (if any). The premium/discount on debt securities is amortised/accreted by the effective rate method with the amortised/accreted amount presented as an adjustment to the interest income.
- d) Investments in non-marketable equity securities, which are classified as other investments, are stated at cost net of allowance for impairment loss (if any).
- e) Investments in subsidiaries and joint venture are accounted for in the separate financial statements using the cost method net of allowance for impairment loss (if any). Investment in joint venture is accounted for in the consolidated financial statements using the equity method.
- f) The subsidiary company does not record investments which the subsidiary company holds not less than 20% of the equity in associated companies under the equity method in the consolidated financial statements, if the investment was transferred as a result of debt restructuring. The subsidiary company is obliged to dispose of these investments within the period stipulated in the Bank of Thailand's regulations.
- g) The fair value of marketable securities is based on the latest bid price of the last working day of the year as quoted on the Stock Exchange of Thailand. The fair value of government bonds, state enterprise securities and private debt securities is determined by using the formula quoted by the Bank of Thailand, which is based on the yield rates quoted by the Thai Bond Market Association or other financial institutions. The fair value of unit trusts is determined based on their net asset value.
- h) Losses on impairment (if any) of the investments in available-for-sale securities, held-to-maturity debt securities and other investments are recognised in profit or loss.
- i) The weighted average method is used for computation of the cost of investments.

- j) In the event the Company and its subsidiaries reclassify investments from one type to another, such investments will be readjusted to their fair value as at the reclassification date. The differences between the carrying amount of the investments and the fair value on the date of reclassification are recorded in profit or loss or recorded as other components of equity, depending on the type of investment that is reclassified.
- k) Purchases and sales of investments are recorded on settlement date.

#### 1.6.5 Investments in receivable purchased or transferred in

Investments in receivable purchased or transferred in, which are classified as held-to-maturity securities, are valued at acquisition cost net of allowance for impairment (if any). Losses on impairment of investments are included in profit or loss.

If the receivable enters into a troubled debt restructuring process, the investment will be transferred to loans to customers and presented at fair value, net of allowance for doubtful debt. The fair value is based on the outstanding balance of the receivable as at the transfer date or the date of restructuring. Allowance for doubtful debt is based on the same Bank of Thailand's guideline as allowance for loans to customers.

Since 1 January 2013, investments in receivable purchased or transferred in are recorded as loans to customers in statement of financial position at the fair value of consideration given in exchange, plus direct costs. Subsequent to initial recognition, these investments in receivable are valued at balances on the same basis as loans to customers

#### 1.6.6 Receivable from Clearing House/Payable to Clearing House

Receivable from Clearing House comprises the net balance receivable from Thailand Securities Depository (TSD) in respect of securities trades settled through the Clearing House of TSD, and the net balance receivable from Thailand Clearing House (TCH), including amounts pledged with TCH as security for derivatives trading.

Payable to Clearing House comprises the net balance payable to Thailand Securities Depository in relation to securities trading settlements made through the Clearing House of TSD, and the net derivatives balance payable to Thailand Clearing House.

#### 1.6.7 Loans to customers

Loans to customers are stated at the principal balances, excluding accrued interest receivables. Unrecognised deferred revenue/discounts on loans to customers are deducted from loans to customers.

Hire purchase and finance lease receivables are stated at outstanding balance, net of deferred revenue. Deferred revenue is stated net of commissions and direct expenses incurred at the initiation of hire purchase contracts and advances received from finance lease receivables.

#### 1.6.8 Securities and derivatives business receivables

Securities and derivatives business receivables comprise the net balance of securities business receivables and derivative business receivables, after deducting allowance for doubtful accounts. Securities business receivables comprise the net receivable balances of cash accounts, securities borrowing and lending receivables, and other receivables such as securities receivables that are subject to legal proceeding, undergoing restructuring or setting in installments.

#### 1.6.9 Allowance for doubtful accounts and loss on debt restructuring

a) The subsidiary company operating banking business provides allowance for doubtful accounts and loss on debt restructuring in accordance with the Notifications of the Bank of Thailand ("BOT") and adjusts these by the additional amount which is expected not to be collectible based on an evaluation of the current status of the debtors, taking into consideration the recovery risk and the value of collateral.

For all loans to customers classified as pass and special mention, except for hire purchase receivables and auto cash receivables that are classified as pass and special mention, the subsidiary company records provision at a rate of not less than 1% and not less than 2% of the debt balance net of collateral value excluding accrued interest receivables, respectively.

For non-performing loans to customers which are classified as sub-standard, doubtful and doubtful of loss, except for non-performing hire purchase receivables, the subsidiary company records allowance for doubtful accounts at a rate 100% of the debt balance remaining after deducting the present value of expected future cash inflows from debt collection or from collateral disposal, with the discount interest rate and the year of collateral disposal being set with reference to BOT's Notifications.

For hire purchase receivables and loan against auto license receivables that are classified as pass, special mention and non-performing loans, the subsidiary company uses a collective approach, based on historical loss and behavioral grading of the hire purchase receivables and loan against auto license receivables.

The subsidiary company has already set provision for all loans to customers in accordance with the BOT's Notifications issued on 10 June 2016.

- b) For the securities business of a subsidiary, an allowance for doubtful accounts is based on a review of debtors' ability to make repayment, taking into consideration of recovery risk and the value of the collateral. An allowance is set aside for doubtful debts that their collaterals are not fully covered and/or those which may not be fully recovered. Such debt classifications and provisions are made in accordance with the Notification of the Office of the Securities and Exchange Commission and consideration of other relevant factors.
- c) For the subsidiary companies operating hire purchase business, allowance for doubtful accounts is made using a collective approach, based on historical loss and behavioral grading of the hire purchase receivables.
- d) Subsidiary companies operating other lending business set aside allowance for doubtful accounts for loans to customers classified as pass and special mention at a rate of not less than 1% and not less than 2% of the debt balance net of collateral value excluding accrued interest receivables, respectively. For non-performing loans to customers which are classified as sub-standard, doubtful and doubtful of loss, the subsidiary companies record allowance for doubtful accounts at a rate 100% of the debt balance net of collateral value.
- e) Allowance for doubtful accounts for other receivables is provided for the estimated losses that may be incurred in the collection of receivables and based on the review of current status of receivables outstanding at the end of reporting period.
- f) Increase (decrease) in allowance for doubtful accounts is recorded as expense during the year. Amounts written off as bad debts are deducted from the allowance for doubtful accounts. Bad debt recovery amounts are credited to the allowance for doubtful accounts in the period of recovery.

#### 1.6.10 Troubled debt restructuring

The subsidiary company operating banking business records troubled debt restructuring transactions in accordance with the Bank of Thailand's regulations and Thai Accounting Standard regarding "Accounting for Troubled Debts Restructuring". The subsidiary records the assets or equities transferred to the subsidiary for debt settlement at the fair values of the assets less estimated selling expenses (if any), providing that this does not exceed the legally claimable amount of outstanding debt.

In case where the debt restructuring involves modifications of terms of receivables, the fair value of receivables after restructuring represents the net present value of the expected future cash inflows, discounted using the cost of fund rates prevailing at the restructuring date. In case where the cost of fund rates are lower than the interest rates specified in the term of modifications, the subsidiary will use the interest rates specified in the term of modifications as the discount rates. The subsidiary records differences between the fair value of receivables, and the balance of net book value of receivables as of restructuring date as expenses in profit or loss. Losses arising from restructuring by waiver of part of principal or recorded accrued interest receivable, less recorded allowance, are recognised in profit or loss when incurred.

#### 1.6.11 Recognition and derecognition of customer deposits

Cash which customers have placed with a subsidiary company operating securities business in cash accounts for securities trading and derivative trading is recorded as an asset of the subsidiary company for the customers' position for internal control purposes. At the financial statement date, the subsidiary company writes the amounts which are unsecured off from both assets and liabilities and presents only those assets which belong to the subsidiary company.

#### 1.6.12 Borrowing and lending of securities

A subsidiary company operating securities business is engaged in securities borrowing and lending transactions through agreements made with borrowers and lenders of securities, which are the subsidiary company's customers.

A subsidiary company records its obligations to return borrowed securities which it has lent as "Securities borrowing payables" and securities lent to customers are recorded as "Securities borrowing receivables" in the statement of financial position. At the end of the year, the balances of securities borrowing payables and securities borrowing receivables are adjusted based on the latest offer price quoted on the Stock Exchange of Thailand on the last working day of the year. Gains or losses arising from such adjustments are included in part of profit or loss in the statement of comprehensive income. The subsidiary company records cash paid or received as collateral for securities borrowing and lending as "Guarantee deposit receivables" or "Guarantee deposit payables". Fees from borrowing and lending are recognised on an accrual basis over the term of the lending.

#### 1.6.13 Properties foreclosed

Properties foreclosed represents assets transferred in respect of receivables on which the debtors have defaulted or restructured receivables. The values of the repossessed assets are stated at the lower of cost (fair value of assets at the transfer date, not exceeding the legally claimable amount of outstanding debt) or net realisable value. Net realisable value is determined at the market value or the appraisal value of repossessed assets less estimated selling expenses. The subsidiary company operating banking business is required to record the additional general reserve for declining in value of properties foreclosed in accordance with the notifications of the Bank of Thailand and the management's estimates.

The subsidiary companies will recognise loss on impairment in profit or loss. Gains or losses from disposal of properties foreclosed are recognised upon disposal.

#### 1.6.14 Investment properties

Investment properties are measured initially at cost, including transaction costs. Subsequent to initial recognition, investment properties are stated at fair value. Any gains or losses arising from changes in the value of investment properties are recognised in profit or loss when incurred.

On disposal of investment properties, the difference between the net disposal proceed and the carrying amount of the asset is recognised in profit or loss in the year when the asset is derecognised (if any).

#### 1.6.15 Premises and equipment/Depreciation

Land is stated at cost. Office condominiums and equipment are stated at cost or revalued amount less accumulated depreciation and allowance for loss on impairment of assets (if any).

Office condominiums are initially recorded at cost on the acquisition date, and subsequently revalued by an independent professional appraiser to their fair values. Revaluations are made with sufficient regularity to ensure that the carrying amount does not differ materially from fair value at the end of reporting period.

Differences arising from the revaluation are dealt with in the financial statements as follows:

- When an asset's carrying amount is increased as a result of the revaluation of the Company's and its subsidiaries' assets, the increase is credited directly to other comprehensive income and the cumulative increase is recognised in equity under the heading of "Surplus on revaluation of assets". However, the revaluation increase is recognised as income to the extent that it reverses the revaluation decrease in respect of the same asset previously recognised as an expenses.
- When an asset's carrying amount is decreased as a result of the revaluation of the Company's and its subsidiaries' assets, the decrease is recognised in profit or loss. However, the revaluation decrease is charged to other comprehensive income to the extent that it does not exceed the amount already held in "Surplus on revaluation of assets" in respect of the same asset.

The surplus on revaluation of assets is amortised to retained earnings on a straight-line basis over the remaining life of the related assets. The revaluation surplus which is transferred to retained earnings is the difference between the depreciation calculated on book value of the revalued assets and the depreciation calculated on original cost of the assets. The revaluation surplus can neither be offset against deficit nor used for dividend payment.

Depreciation of office condominiums and equipment is calculated by reference to their costs or fair values on the straight-line basis (except for the depreciation of computer and communications equipment, which is calculated using the sum-of-the-year-digits method over estimated useful lives of 3 years) over the following estimated useful lives:

Buildings and office condominiums - 20 years

Office improvements - 5, 20 years

Furniture, fixtures and equipment - 3, 5 years

Motor vehicles - 5, 6 years

The depreciation is dealt with in the financial statements as follows:

- Depreciation attributed to the original cost portion is included in determining income.
- Depreciation attributed to the surplus portion is included in determining income.

No depreciation is provided on land and assets under installation.

An item of premises and equipment is derecognised upon disposal or when no future economic benefits are expected from its use or disposal. Any gain or loss arising on disposal of an asset is included in profit or loss when the asset is derecognised.

## 1.6.16 Intangible assets

The Company and its subsidiaries initially recognise intangible assets at cost. Following the initial recognition, the intangible assets are carried at cost less any accumulated amortisation and any accumulated impairment losses (if any).

The Company and its subsidiaries amortise intangible assets with finite lives on a systematic basis over the economic useful life and tested for impairment whenever there is an indication that the intangible assets may be impaired. The Company and its subsidiaries reviewe the amortisation year and the amortisation method of such intangible assets at least at each financial year end. The amortisation expenses is charged to profit or loss.

Intangible assets with finite lives are software license fees that the Company and its subsidiaries amortised over the following estimated useful lives:

The license agreements with specified number of years of usage

The license agreements with no specified number of years of usage

No license agreements

 according to the year of license agreement by the straight-line basis

5 years by the straight-line basis

3 years by the sum-of-the-year-digits method

#### 1.6.17 Income tax

Income tax expense represents the sum of corporate income tax currently payable and deferred tax.

#### Current tax

Current income tax is provided in the accounts at the amount expected to be paid to the taxation authorities, based on taxable profits determined in accordance with tax legislation.

#### Deferred tax

Deferred tax assets/liabilities are recognised for temporary differences between the tax bases of assets and liabilities and their carrying amounts as at the end of reporting period. These will be realised in future years when the income is realised, or the expenses provided for are actually incurred and considered deductible for income tax purposes.

The Company and its subsidiaries recognise deferred tax assets for all deductible temporary differences to the extent that it is probable that the Company and its subsidiaries will generate future taxable profits that will be available against which such deductible deferred tax assets can be utilised. The Company and its subsidiaries recognise deferred tax liabilities for all taxable temporary differences.

The Company and its subsidiaries record deferred tax directly to equity if the tax relates to items that are recorded directly to equity.

At the end of each reporting period, the Company and its subsidiaries review and reduce the carrying amount of deferred tax assets to the extent that it is no longer probable that sufficient taxable profits will be available to allow all or part of the deferred tax assets to be utilised.

#### 1.6.18 Impairment of assets

The Company and its subsidiaries assess at the end of each reporting period whether there is an indication that an asset may be impaired. If any indication exists, or when annual impairment testing for an asset is required, the Company and its subsidiaries estimate the asset's recoverable amount. An asset's recoverable amount is the higher of an asset's fair value less costs to sell and its value in use. Where the carrying amount of an asset exceeds its recoverable amount, the asset is considered impaired and is written down to its recoverable amount.

An impairment loss is recognised in profit or loss. However in cases where assets was previously revalued and the revaluation was taken to equity, a part of such impairment is recognised in equity up to the amount of the previous revaluation.

## 1.6.19 Derecognition of financial assets and financial liabilities

Financial assets are derecognised when the rights to receive cash flows from the financial assets have expired or when the Company and its subsidiaries have transferred substantially all risks and rewards of ownership. If the Company and its subsidiaries neither transfer nor retain substantially all risks and rewards of ownership of such financial assets, and retain control of such financial assets, the Company and its subsidiaries continue to recognise the financial assets to the extent of its continuing involvement. Financial liabilities are derecognised when they are extinguished i.e. when the obligation specified in the contract is discharged or cancelled or expired.

#### 1.6.20 Foreign currencies

The consolidated and separate financial statements are presented in Baht, which is also the Company's functional currency. Items included in the consolidated financial statements of each entity are measured using that functional currency.

Transactions in foreign currencies are translated into Baht at the exchange rate ruling on the transaction date. Monetary assets and liabilities denominated in foreign currencies are translated into Baht at the reference rates announced by the Bank of Thailand at the end of each reporting period.

Gains and losses on exchange are included in determining income.

#### 1.6.21 Employee benefits

#### Short-term employee benefits

The Company and its subsidiaries record salaries, wages, bonuses and contributions to the social security fund as expenses when incurred.

Part of bonus expenses of the Company and its subsidiaries are annual bonus, which is remuneration for employees' annual performance that is paid in cash, and determined with reference to the Company's share price. The Company and its subsidiaries record this expenses and accrued bonus when employees receive the right as service is deemed to have already been rendered by the employees. It is recorded based on the average daily share price from the grant date to the end of each reporting period and any increase or decrease in the expenses according to changes in the share price is recognised in order to reflect the fair value of accrued bonus liability at the end of each reporting period, until the bonuses are settled.

#### Post-employment benefits and other long-term employee benefits

#### Defined contribution plans

The Company and its subsidiaries and its employees have jointly established a provident fund. The fund is monthly contributed by employees and by the Company and its subsidiaries. The fund's assets are held in a separate trust fund and the Company's and its subsidiaries' contributions are recognised as expenses when incurred.

#### Defined benefit plans and other long-term employee benefits

The Company and its subsidiaries have obligations in respect of the severance payments it must make to employees upon retirement under labor law and other employee benefit plan. The Company and its subsidiaries treat these severance payment obligations as a defined benefit plan. In addition, the Company and its subsidiaries provide other long-term employee benefit plan, namely long service awards.

The obligation under the defined benefit plan is determined by the Company and its subsidiaries based on actuarial techniques.

Actuarial gains or losses arising from post-employment benefits are recognised immediately in other comprehensive income.

Actuarial gains or losses arising from other long-term benefits are recognised immediately in profit or loss.

#### 1.6.22 Provisions

Provisions are recognised when the Company and its subsidiaries have a present obligation as a result of a past event, it is probable that an outflow of resource embodying economic benefits will be required to settle the obligation, and a reliable estimate can be made of the amount of the obligation.

#### 1.6.23 Derivatives and hedge accounting

The recording of derivatives and hedge accounting is based on the principles for recording derivatives and hedge accounting under IAS 39 "Financial Instruments: Recognition and Measurement".

a) A subsidiary operating banking business records derivatives held for trading under fair value method. The subsidiary records gains (losses) from changes in fair value of derivatives in profit or loss. The fair value of derivatives is based on the market price, or a formula which is generally accepted in cases where there is no market price. b) A subsidiary operating securities business recognises gains (losses) from changes in the fair value of the future contracts held for trading in profit or loss, with fair value determined based on the daily settlement prices quoted by Thailand Futures Exchange Public Company Limited.

#### 1.6.24 Fair value measurement

Fair value is the price that would be received to sell an asset or paid to transfer a liability in an orderly transaction between buyer and seller (market participants) at the measurement date. The Company and its subsidiaries apply a quoted market price in an active market to measure its assets and liabilities that are required to be measured at fair value by relevant financial reporting standards. Except in case of no active market of an identical asset or liability or when a quoted market price is not available, the Company and its subsidiaries measure fair value using valuation techniques that are appropriate in the circumstances and maximises the use of relevant observable inputs related to assets and liabilities that are required to be measured at fair value.

All assets and liabilities for which fair value is measured or disclosed in the financial statements are categorised within the fair value hierarchy into three levels based on categorise of input to be used in fair value measurement as follows:

- Level 1 Use of quoted market prices in an observable active market for such assets or liabilities.
- Level 2 Use of other observable inputs for such assets or liabilities, whether directly or indirectly.
- Level 3 Use of unobservable inputs such as estimates of future cash flows.

At the end of each reporting period, the Company and its subsidiaries determine whether transfers have occurred between levels within the fair value hierarchy for assets and liabilities held at the end of the reporting period that are measured at fair value on a recurring basis.

#### 1.6.25 Financial instruments

#### a) Financial risk management

The Company's and its subsidiaries' financial instruments, as defined under Thai Accounting Standard No.107 "Financial Instruments: Disclosure and Presentations", principally comprise cash, interbank and money market items (assets), derivatives assets, investments, securities and derivatives business receivable, receivable from clearing house, loans to customers and accrued interest receivable, deposits, interbank and money market items (liabilities), liability payable on demand, derivatives liabilities, debts issued and borrowings, securities and derivative business payables and payable to clearing house. The financial risks associated with these financial instruments and how they are managed is described in Note 3.38 to the financial statements.

#### b) Fair value of financial instruments

In determining the fair value of financial instruments, the estimate fair value will be adjusted by reserve with respective risk. For financial instruments with duration of one year or less, the book value represents a reasonable estimate of fair value. For financial instruments with duration greater than one year, fair value was determined based on the quoted market prices, where available, or otherwise based on present values of contractual cash flows, discounted using the rate used for financial instruments with similar features.

The methods and assumptions used by the Company and its subsidiaries in estimating the fair value of financial instruments are as follows:

- For financial assets and liabilities which have short-term maturities or carry interest at rates approximating the market rate, including cash, interbank and money market items (assets), securities and derivatives business receivables, receivable from clearing house, deposits, interbank and money market items (liabilities), liabilities payable on demand, securities and derivative business payables and payable to clearing house, the carrying amounts in the statement of financial position approximate their fair value.
- For debts securities, their fair value is generally derived from quoted market prices or determined by using the yield curve as announced by the Thai Bond Market Association.

- For equity securities, their fair value is generally derived from quoted market prices, or based on discounted future cash flows and/or comparing with similar companies when no market price is available.
- Loans to customers and accrued interest receivables, except for hire purchase receivables and other retail loans, are presented at fair value which is the book value less allowance for doubtful accounts, since most loans to customers carry interest at floating rates. Hire purchase receivables and other retail loans are presented at fair value, which is the present value of future cash inflows, discounted by the current interest rate for new loans.
- The fair value of debts issued and borrowings is estimated by discounting expected future cash flow by the current market interest rates of the borrowings with similar terms and conditions.
- For derivatives, their fair value has been determined by using a discounted future cash flow model and a valuation model technique. Most of the inputs used for the valuation are observable in the relevant market, such as spot rates of foreign currencies, yield curves of the respective currencies and interest rate yield curves. The subsidiary had considered to counterparty credit risk when determining the fair value of derivatives.

#### 1.6.26 Offsetting financial assets and financial liabilities

Financial assets and financial liabilities are offset and the net amount is reported in the statement of financial position when there is a legally enforceable right to offset the recognised amounts and there is an intention to settle on a net basis, or to realise the asset and settle the liability simultaneously.

#### 1.6.27 Significant accounting judgements and estimates

The preparation of financial statements in conformity with financial reporting standards requires management to make subjective judgements and estimates regarding matters that are inherently uncertain. These judgements and estimates affect reported amounts and disclosures; and actual results could differ from these estimates. Significant judgements and estimates are as follows:

#### Recognition and derecognition of assets and liabilities

In considering whether to recognise or to derecognise assets or liabilities, the management is required to make judgement on whether significant risk and rewards of those assets or liabilities have been transferred, based on their best knowledge of the current events and arrangements.

#### Allowance for doubtful accounts for loans to customers

Allowances for loan losses are intended to adjust the value of loans to customers for probable credit losses. The management uses judgement to establish reserves for estimated losses on outstanding loans when there is any doubt about the borrower's capacity to repay the principal and/or the interest. The allowances for loan losses are determined through a combination of specific reviews, consideration of the probability of defaults, statistical modeling and estimates, taking into account change in the value of collateral and current economic conditions, in compliance with the principles stipulated by the Bank of Thailand. However, the use of different estimates and assumptions could affect the amounts of allowances for loan losses and adjustments to the allowances may therefore be required in the future.

#### Fair value of financial instruments

In determining the fair value of financial instruments recognised in the statement of financial position that are not actively traded and for which quoted market prices are not readily available, the management exercises judgement, using a variety of valuation techniques and models. The input to these models is taken from observable markets, and includes consideration of credit risk, liquidity, correlation and longer-term volatility of financial instruments. Change in assumptions about these factors could affect the fair value recognised in the statement of financial position and disclosers of fair value hierarchy.

#### Impairment of investments

The Company and its subsidiaries treat available-for-sale securities and general investments as impaired when the management judges that there has been a significant or prolonged decline in the fair value below their cost or where other objective evidence of impairment exists. The determination of what is "significant" or "prolonged" requires judgement of the management.

# Investment properties

The Company and its subsidiaries present investment properties at the fair value estimated by an independent appraiser, and recognise changes in the fair value in profit or loss. The independent appraiser valued the investment properties using the income approach because there is no market price that could be used to apply a comparative approach. The key assumptions used in estimating the fair value are described in Note 3.10.

## Premises and equipment/Depreciation

In determining depreciation of premises and equipment, the management is required to make estimates of the useful lives and residual values of premises and equipment and to review estimated useful lives and residual values when there are any changes.

The Company and its subsidiaries measure office condominiums at revalued amounts. Such amounts are determined by the independent appraiser using the income approach. The valuation involves certain assumptions and estimates as described in Note 3.11.

In addition, the management is required to review premises and equipment for impairment on a periodical basis and record impairment losses when it is determined that their recoverable amount is lower than the carrying amount. This requires judgements regarding forecast of future revenues and expenses relating to the assets subject to the review.

#### Deferred tax assets

Deferred tax assets are recognised for deductible temporary differences and unused tax losses to the extent that it is probable that taxable profit will be available against which the temporary differences and losses can be utilised. Significant management judgement is required to determine the amount of deferred tax assets that can be recognised, based upon the likely timing and level of estimate future taxable profits.

# Post-employment benefits under defined benefit plans and other long-term employee benefits

The obligation under the defined benefit plan and other long-term employee benefits plan is determined based on actuarial techniques. Such determination is made based on various assumptions, including discount rate, future salary increase rate, mortality rate, staff turnover rate.

### Leases

In determining whether a lease is to be classified as an operating lease or finance lease, the management is required to use judgement regarding whether significant risk and rewards of ownership of the leased asset has been transferred, taking into consideration terms and conditions of the arrangement.

### Litigation

The Company and its subsidiaries have contingent liabilities as a result of litigation. The Company's management has used judgement to assess of the results of the litigation and believes that no loss will result. Therefore, no contingent liabilities are recorded as at the end of each reporting period.

### Consolidation and deconsolidation of subsidiaries

In preparation of the consolidated financial statements, the management is required to make judgement whether the Company has control over the subsidiaries that are included in the consolidated financial statements or not.

#### 2. General information

### 2.1 The Company's information

TISCO Financial Group Public Company Limited ("the Company") is a holding company and is the parent company of TISCO Group. Its registered address is 48/49 TISCO Tower, 21st Floor, North Sathorn Road, Silom, Bangrak, Bangkok.

## 2.2 Share capital

The preference shares have the same rights and benefits as ordinary shares, with added rights and benefits that entitle the holders of preference shares to receive preferential dividend of 1 Baht per share every year that the Company pays dividend to the holders of the ordinary shares. Additionally, the preference shares are entitled to share any leftover dividend with the holders of the ordinary shares. In years that the Company does not declare dividend payment to the ordinary shareholders, the Company may still choose to declare dividend payment at the above-mentioned rate to the preference shareholders. However, the preference shareholders are entitled to receive dividend only in those years in which the Company has declared dividend payment, and the shares are non-cumulative. From 30 June 2009 onwards, the rights and benefits of the preference shareholders have been equal to those of the ordinary shareholders.

## 2.3 Statutory reserve

Pursuant to Section 116 of the Public Limited Companies Act B.E. 2535, the Company is required to set aside to a statutory reserve at least 5 percent of its net profit after deducting accumulated deficit brought forward (if any), until such reserve reaches 10 percent of its registered share capital. The statutory reserve is not available for dividend distribution. At present, the statutory reserve has fully been set aside.

#### 2.4 Directors' remuneration

Directors' remuneration represents the benefits paid to the Company's and its subsidiaries' directors in accordance with Section 90 of the Public Limited Companies Act, exclusive of salaries, and related benefits payable to directors who hold executive positions.

## 2.5 Related party transactions

Related parties comprise individuals or enterprises that control, or are controlled by, the Company, whether directly or indirectly, or which are under common control with the Company. They also include associated companies and individuals or enterprises which directly or indirectly own a voting interest in the Company that gives them significant influence over the Company, key management personnel, directors and officers with authority in the planning and direction of the Company's operations.

The Company has significant business transactions with related parties. These transactions have been concluded on commercial terms and bases agreed upon in the ordinary course of business between the Company and those related parties, which are reference to the terms and price as charged to other customers.

## 3. Supplemental information

#### 3.1 Consolidated financial statements

A list of subsidiaries included in the consolidated financial statements as at 31 December 2016 and 2015 is provided below.

				(Onit. 1 Ciccit)
			Percentage	of shares
		Country of	held by the 0	Company
Company's name	Nature of Business	incorporation	as at 31 De	ecember
			2016	2015
Subsidiaries directly held by the Company				
TISCO Bank Public Company Limited	Banking	Thailand	99.99	99.99
TISCO Securities Co., Ltd.	Securities business	Thailand	99.99	99.99
TISCO Asset Management Co., Ltd.	Asset management	Thailand	99.99	99.99
Hi-Way Co., Ltd.	Hire purchase and	Thailand	99.99	99.99
	retail Ioan			
TISCO Information Technology Co., Ltd.	Services	Thailand	99.99	99.99
TISCO Leasing Co., Ltd.	Hire purchase and	Thailand	99.99	99.99
	retail loan			
Primus Leasing Co., Ltd.	Hire purchase	Thailand	99.99	99.99
(in the process of liquidation)				
TISCO Learning Center Co., Ltd.	Services	Thailand	99.99	99.99
All-Ways Co., Ltd.	Services	Thailand	99.99	99.97
Subsidiaries indirectly held by the Company				
Deutsche TISCO Investment Advisory Co., Ltd.	Securities business	Thailand	51.00	51.00

(Unit: Percent)

# 3.2 Interbank and money market items - net (assets)

(Unit: Thousand Baht)

	Consolidated financial statements as at 31 December							
		2016		2015				
	At call	Term	Total	At call	Term	Total		
<u>Domestic</u>								
Bank of Thailand and								
Financial Institutions								
Development Fund	1,442,149	440,000	1,882,149	1,588,605	=	1,588,605		
Commercial banks	165,083	16,112,929	16,278,012	311,976	19,005,148	19,317,124		
Specialised Financial								
Institutions	518	19,899,213	19,899,731	112	10,245,723	10,245,835		
Total	1,607,750	36,452,142	38,059,892	1,900,693	29,250,871	31,151,564		
Add: Accrued interest	97	7,348	7,445	1,317	9,672	10,989		
Less: Allowance for								
doubtful accounts	-							
Total domestic	1,607,847	36,459,490	38,067,337	1,902,010	29,260,543	31,162,553		
<u>Foreign</u>								
Hong Kong dollar	80	-	80	92		92		
Total foreign	80		80	92		92		
Total domestic and foreign	1,607,927	36,459,490	38,067,417	1,902,102	29,260,543	31,162,645		

(Unit: Thousand Baht)

	Separate infancial statements as at 31 December							
	2016			2015				
	At call	Term	Total	At call	Term	Total		
<u>Domestic</u>								
Commercial banks	533,487	<u> </u>	533,487	416,681	-	416,681		
Total	533,487	-	533,487	416,681	-	416,681		
Add: Accrued interest	75	<u>-</u>	75	42	<u>-</u>	42		
Total domestic	533 562	_	533 562	416 723	-	416 723		

Interbank and money market items	Consolidated fina	ncial statements	
(assets) which are pledged	as at 31 December		Type of pledge
	2016	2015	
Cash at banks of local subsidiary	10	10	To secure facilities provided for bank overdraft

The subsidiary company operating banking business entered into securities purchased under resale agreements according to private repurchase transactions. Securities received under resale agreements are used as collateral. Details of transactions are as follows:

(Unit: Million Baht)

Securities purchased under resale agreements according to private repurchase transactions

as at 31 December

	2016	2015	
Commercial banks	15,000	17,500	
Specialised Financial Institutions	19,750	10,000	

Fair value of securities received as collateral is as follows:

(Unit: Million Baht)

Fair value of securities received as collateral

as at 31 December

	2016	2015
Commercial banks	15,157	17,690
Specialised Financial Institutions	19,958	10,106

### 3.3 Derivatives

The subsidiary company operating banking business entered into interest rate swap agreements to manage the risk associated with its loans to customers, as follows:

(Unit: Thousand Baht)

Consolidated financial statements as at 31 December

	2016			2015			
	Fair value		Notional	Fair value		Notional	
Type of risk	Assets	Liabilities	amount	Assets	Liabilities	amount	
Interest rate		34,118	1,200,000		41,898	1,200,000	
Total		34,118	1,200,000		41,898	1,200,000	

All counter parties of these derivative transactions are financial institutions.

## 3.4 Investments

# 3.4.1 Classified by type of investment

(Unit: Thousand Baht)

#### Consolidated financial statements

	as at 31 December		
	2016	2015	
Available-for-sale investments - fair value			
Government and state enterprise securities	4,253,685	5,352,523	
Private sector debt securities	870,470	769,376	
Foreign sector debt securities	414,163	628,816	
Domestic marketable equity securities	405,147	335,047	
Other securities - domestic unit trusts	28,870	28,519	
Other securities - foreign unit trusts	781,885	773,250	
Less: Allowance for impairment	(1,460)	(1,460)	
Total available-for-sale investments	6,752,760	7,886,071	
Held-to-maturity debt securities - cost/amortised cost		_	
Investment in receivables	13,559	14,402	
Less: Allowance for impairment	(13,543)	(14,211)	
Total held-to-maturity debt securities	16	191	
General investments - cost			
Domestic non-marketable equity securities	488,479	493,479	
Less: Allowance for impairment	(52,410)	(47,322)	
Total general investments	436,069	446,157	
Investments - net	7,188,845	8,332,419	
	(	Unit: Thousand Baht)	
	Separate financia	al statements	
	as at 31 December		
	2016	2015	
Available-for-sale investments - fair value			
Other securities - foreign unit trusts	781,885	773,250	

# 3.4.2 Classified by remaining year to maturity of the debt securities

(Unit: Million Baht)

		Co	onsolidated fi	nancial stat	tements as at 31 December				
		20	16			2015			
		Due	within			Due v	within		
	Less than	1 - 5	Over 5		Less than	1 - 5	Over 5		
	1 year	years	years	Total	1 year	years	years	Total	
Available-for-sale investments	<b>s</b>								
Government and state									
enterprise securities	4,252	-	2	4,254	4,605	747	-	5,352	
Private sector debt securities	182	1,102		1,284	107	1,291		1,398	
Total	4,434	1,102	2	5,538	4,712	2,038	-	6,750	
Less: Allowance for impairment	(1)			(1)	(1)			(1)	
Total	4,433	1,102	2	5,537	4,711	2,038		6,749	
Held-to-maturity debt securities	es								
Investment in receivables	14	-	-	14	14	-	-	14	
Less: Allowance for impairment	(14)			(14)	(14)	-		(14)	
Total	<del>-</del>	-	<u>-</u>	-		-		-	
Total debt securities	4,433	1,102	2	5,537	4,711	2,038		6,749	

# 3.4.3 Investments subject to restriction

	Consolidated financial sta		
Type of investment	2016	2015	Type of restrictions
Government debt securities	2	2	Pledged for electricity usage

3.4.4 Investments in companies with weak financial positions and poor operating results of a subsidiary company operating banking business

(Unit: Thousand Baht)

Consolidated financial statements

	Consc	niuateu iiriariciai sta	terrierits
	a	s at 31 December 20	016
			Allowance for
			changes in
	Cost	Fair value	value
Companies having problems with			
debt repayment or in default	7,060	-	7,060
		(U	Jnit: Thousand Baht)
	Consc	olidated financial sta	tements
	a	s at 31 December 20	)15
			Allowance for
			changes in
	Cost	Fair value	value
Companies having problems with			

7,060

3.4.5 Investments in which a subsidiary company operating banking business holds not less than 10 percent of the equity of the investees

debt repayment or in default

(Unit: Thousand Baht)

7,060

	Consolidated financial statements as at 31 December							
		2016			2015			
		Unpaid	Percentage		Unpaid	Percentage		
Securities' name	Book value	amounts	of holding	Book value	amounts	of holding		
			(%)			(%)		
Services:								
Jiji Press (Thailand) Co., Ltd.	814	300	10	814	300	10		
K Line (Thailand) Co., Ltd.	37,335	-	10	37,335	-	10		
Trading import and export:								
Juki (Thailand) Co., Ltd.								
(Formerly known as "Shin								
Thai Enterprises Co., Ltd.")	331	-	10	5,707	-	10		
PDTL Trading Co., Ltd.	4,265	-	10	4,372	-	10		
Wattana Inter-Trade Co., Ltd.	5,382	-	10	5,382	-	10		
Real estate:								
UMI Property Co., Ltd.	3,233	-	10	3,468	-	10		
Industrial:								
Siam Art Ceramic Co., Ltd.	17,622	-	10	17,127	-	10		

# 3.5 Investment in subsidiaries and joint venture

(Unit: Thousand Baht)

	Consolidated finance	cial statements	Separate financial statements			
	as at 31 De	cember	as at 31 December			
	2016	2015	2016	2015		
Investments in subsidiaries	-	-	19,395,837	19,296,832		
Investment in joint venture	442,750	284,107	73,245	73,245		
	442,750	284,107	19,469,082	19,370,077		

## 3.5.1 Investments in subsidiaries

		Separate financial statements							
	Nature of Type of investments		vestments	Percentage of holding		Investment	value - cost	Dividend rece	eived for the
Company's name	Business	as at 31 I	December	as at 31 D	ecember	method as at	31 December	years ended 31 December	
		2016	2015	2016	2015	2016	2015	2016	2015
Subsidiaries directly held by the Comp	pany			(%)	(%)				
TISCO Bank Public Company Limited	Banking	Ordinary	Ordinary	99.99	99.99	17,641	17,641	2,027	1,106
		shares	shares						
TISCO Securities Co., Ltd.	Securities	Ordinary	Ordinary	99.99	99.99	1,075	1,075	110	175
	business	shares	shares						
TISCO Asset Management Co., Ltd.	Asset	Ordinary	Ordinary	99.99	99.99	110	110	460	505
	management	shares	shares						
Hi-Way Co., Ltd.	Hire purchase	Preference	Preference	99.99	99.99	3	3	1	-
	and retail loan	shares	shares						
		Ordinary	Ordinary	99.99	99.99	270	270	99	-
		shares	shares						
TISCO Information Technology Co., Ltd.	Services	Ordinary	Ordinary	99.99	99.99	22	22	25	48
		shares	shares						
TISCO Leasing Co., Ltd.	Hire purchase	Ordinary	Ordinary	99.99	99.99	137	137	20	-
	and retail loan	shares	shares						
Primus Leasing Co., Ltd.	Hire purchase	Ordinary	Ordinary	99.99	99.99	142	142	-	-
(in the process of liquidation)		shares	shares						
TISCO Learning Center Co., Ltd.	Services	Ordinary	Ordinary	99.99	99.99	5	5	20	8
		shares	shares						
All-Ways Co., Ltd.	Services	Ordinary	Ordinary	99.99	99.97	100	1	-	-
		shares	shares						
						19,505	19,406	2,762	1,842
Less: Allowance for impairment						(109)	(109)		
Investment in subsidiaries - net						19,396	19,297		

## 3.5.2 Investment in joint venture

## a) Details of investment in joint venture

Investment in joint venture represents investment in entity which is jointly controlled by the Company and other company. Details of this investment is as follows:

(Unit: Thousand Baht)

		Consolidated financial statements							
		Share	Shareholding				Carryin	g amounts l	pased on
	Nature of	percent	age as at		Cost as a	at	equ	ity method	as at
Jointly controlled entity	business	31 De	cember		31 Decem	ber	;	31 December	er
		2016	2015	2016	6	2015	2016	6	2015
		(%)	(%)						_
TISCO Tokyo Leasing Co., Ltd.	Leasing	49.00	49.00	73,24	15	73,245	442,75	50 2	284,107
								(Unit: Thous	sand Baht)
				Se	parate fina	ncial statem	ents		
						Allowa	ance for	Carrying	amounts
		Sharel	holding			impair	ment of	based	on cost
	Nature of	percenta	age as at	Cost	as at	investm	ent as at	metho	d as at
Jointly controlled entity	business	31 December		31 De	cember	31 De	cember	31 De	cember
		2016	2015	2016	2015	2016	2015	2016	2015
		(%)	(%)						
TISCO Tokyo Leasing Co., Ltd.	Leasing	49.00	49.00	73,245	73,245	-	-	73,245	73,245

### b) Share of other comprehensive income and dividend received

During the year, the Company recognised its share of other comprehensive income from investment in joint venture in the consolidated financial statements and dividend income in the separate financial statements as follows:

					(Unit: 7	Thousand Baht)
	Cons	solidated fina	Separate finan	cial statements		
	Share of other					
	Share of p	hare of profit/loss comprehensive income				
	from inves	tment in	ment in from investments in			
	joint venture		joint venture		Dividend	received
	for the years ended		for the years ended		during the years	
Jointly controlled entity	31 December		31 December		31 Dec	cember
	2016	2015	2016	2015	2016	2015
TISCO Tokyo Leasing Co., Ltd.	131,212	97,655	27,431	(20,776)	-	-

## c) Summarised information about financial position about material joint venture

The Company holds a 49% interest in TISCO Tokyo Leasing Co., Ltd, which is a joint venture operating a leasing business, and accounts for this investment in the consolidated financial statements using the equity method. Summary of financial information of the jointly controlled entity is presented as follows:

Summary information about financial position

(Unit: Million Baht)

	As at 31 December		
	2016	2015	
Total assets	10,386	9,713	
Total liabilities	(9,124)	(8,828)	
Non-controlling interests of the subsidiaries	(358)	306	
Net assets	904	579	
The Company's proportionate of shareholding	49%	49%	
Carrying amounts of joint venture based on equity method	443	284	

### Summarised information about comprehensive income

(Unit: Million Baht)

	For the years ended 31 December		
	2016	2015	
Total revenues	802	720	
Total expenses	(483)	453	
Profit before income tax expenses	319	267	
Tax Income (Income tax expenses)	11	(52)	
Non-controlling interest	(62)	(16)	
Profit for the year	268	199	
Other comprehensive income	56	(42)	
Total comprehensive income	324	157	

## d) Commitments and contingent liabilities of joint venture

Avals, guarantees and commitments

	As at 31 D	As at 31 December		
	2016	2015		
Cross currency interest rate swap agreements	841	962		

### 3.6 Loans to customers and accrued interest receivables

## 3.6.1 Classified by loans to customers type

(Unit: Thousand Baht)
Consolidated financial statements

	as at 31 December		
	2016	2015	
Loans to customers			
Loans	72,305,583	67,597,088	
Hire purchase receivables	172,549,566	191,591,969	
Finance lease receivables	472,172	794,467	
Less: Deferred revenue	(20,180,240)	(21,465,152)	
Advances received from finance lease receivables	(213,078)	(258,535)	
Total loans to customers	224,934,003	238,259,837	
Add: Accrued interest receivables	520,704	542,488	
Less: Allowance for doubtful accounts	(7,973,890)	(6,168,270)	
Less: Allowance for loss on debt restructuring	(9,748)	-	
Loans to customers and accrued interest receivables - net	217,471,069	232,634,055	

(Unit: Thousand Baht)

Separate financial statements

	as at 31 December		
	2016	2015	
Loans to customers			
Loans	1,803,100	2,699,200	
Add: Accrued interest receivables		-	
Loans to customers and accrued interest receivables - net	1,803,100	2,699,200	

## 3.6.2 Classified by currency and residency of debtors

(Unit: Thousand Baht)

	Consolidated financial statements as at 31 December							
		2016		2015				
	Domestic	Foreign	Total	Domestic	Foreign	Total		
Baht	218,744,111	6,189,892	224,934,003	232,604,136	5,655,701	238,259,837		
Total loans to customers								
net of deferred revenue	218,744,111	6,189,892	224,934,003	232,604,136	5,655,701	238,259,837		

(Unit: Thousand Baht)

## Separate financial statements as at 31 December

	2016			2015			
	Domestic	Foreign	Total	Domestic	Foreign	Total	
Baht	1,803,100		1,803,100	2,699,200		2,699,200	
Total loans to customers							
net of deferred revenue	1,803,100		1,803,100	2,699,200		2,699,200	

# 3.6.3 Classified by type of business and loan classification

(Unit: Thousand Baht)

Canaal	idated final	oial atatar	monto oo	at 21 I	December 2016
Lonsoi	idated tinai	iciai stater	nents as	at 31 I	December 2016

							Other	
		Subsi	diary company oper	ating banking busi	ness		subsidiaries	Total
		Special			Doubtful			
	Pass	mention	Sub-standard	Doubtful	of loss	Total		
Agricultural and mining	426,150	30,352	11,918	7,155	759	476,334	-	476,334
Manufacturing and commerce	18,399,474	1,122,935	154,503	65,785	117,472	19,860,169	-	19,860,169
Real estate and construction	13,414,247	121,882	37,978	23,427	22,444	13,619,978	-	13,619,978
Public utilities and services	27,872,035	348,251	320,057	85,993	145,705	28,772,041	-	28,772,041
Personal consumption								
Hire purchase	118,084,143	12,741,097	1,671,048	1,030,141	792,296	134,318,725	3,122,108	137,440,833
Loan against auto license	15,787,723	1,452,248	253,085	114,016	8,615	17,615,687	317,698	17,933,385
Housing loans	837,582	49,987	26,118	15,851	49,270	978,808	-	978,808
Others	5,275,181	409,920	94,495	54,600	18,259	5,852,455		5,852,455
Total loans to customers	200,096,535	16,276,672	2,569,202	1,396,968	1,154,820	221,494,197	3,439,806	224,934,003
Add: Accrued interest receivables	302,295	181,729				484,024	36,680	520,704
Total loans to customers and								
accrued interest receivables	200,398,830	16,458,401	2,569,202	1,396,968	1,154,820	221,978,221	3,476,486	225,454,707

(Unit: Thousand Baht)

Consolidated financial statements as at 31 December 2015

		•		•	•		Other	
		Subs	idiary company oper	rating banking busi	ness		subsidiaries	Total
		Special			Doubtful			
	Pass	mention	Sub-standard	Doubtful	of loss	Total		
Agricultural and mining	544,563	10,828	6,785	609	913	563,698	-	563,698
Manufacturing and commerce	21,029,756	303,367	136,641	66,178	898,003	22,433,945	-	22,433,945
Real estate and construction	13,399,556	104,495	32,558	28,912	41,779	13,607,300	-	13,607,300
Public utilities and services	25,477,605	323,628	190,640	85,785	80,828	26,158,486	-	26,158,486
Personal consumption								
Hire purchase	131,084,288	13,795,644	1,967,760	1,575,046	1,122,520	149,545,258	3,730,552	153,275,810
Loan against auto license	14,045,726	1,269,289	278,552	111,200	18,746	15,723,513	263,003	15,986,516
Housing loans	1,088,462	54,465	17,015	8,227	56,379	1,224,548	-	1,224,548
Others	4,435,633	393,145	83,375	62,019	35,362	5,009,534		5,009,534
Total loans to customers	211,105,589	16,254,861	2,713,326	1,937,976	2,254,530	234,266,282	3,993,555	238,259,837
Add: Accrued interest receivables	308,968	193,311				502,279	40,209	542,488
Total loans to customers and								
accrued interest receivables	211,414,557	16,448,172	2,713,326	1,937,976	2,254,530	234,768,561	4,033,764	238,802,325

## 3.6.4 Classified by loan classification of a subsidiary company operating banking business

	As at 31 December							
		2016			2015			
	Loans to	Net amount		Loans to	Net amount			
	customers and	used for setting		customers and	used for setting			
	accrued	the allowance	Allowance	accrued	the allowance	Allowance		
	interest	for doubtful	for doubtful	interest	for doubtful	for doubtful		
	receivables	accounts	accounts (1) (2)	receivables	accounts	accounts (1) (2)		
Provision under BOT's guideline								
- Pass	200,399	177,089	2,658	211,415	189,112	1,871		
- Special mention	16,458	15,567	2,041	16,448	16,195	1,163		
- Sub-standard	2,569	2,534	827	2,713	2,690	931		
- Doubtful	1,397	1,384	416	1,938	1,931	599		
- Doubtful of loss	1,155	1,062	273	2,255	1,695	694		
Allowance established in excess			1,276			312		
Total	221,978	197,636	7,491	234,769	211,623	5,570		

<sup>(1)</sup> Allowance for doubtful accounts for loans to customers is determined based on debt balance less collateral value in accordance with the BOT's guidelines (except for hire purchase and finance lease receivables, for which TISCO Bank does not deduct the collateral value from the outstanding loan balance).

Percentage of allowance for doubtful accounts set up (%)

		<u> </u>				1 \ /		
	Hiro purchasa	rocoivables <sup>(1)</sup>	Loan aga		Othor lo	nanc <sup>(2)</sup>		
		Hire purchase receivables (1)  As at 31 December			Other loans (2)			
	As at 31 D			As at 31 December		As at 31 December		
	2016	2015	2016	2015 (3)	2016	2015		
Pass	0.80	0.68	1.57	1.12	1	1		
Special mention	5.92	5.34	16.80	16.80	2	2		
Sub-standard	28.21	23.38	34.57	100	100	100		
Doubtful	24.19	22.91	34.57	100	100	100		
Doubtful of loss	22.75	22.57	34.57	100	100	100		

<sup>(1)</sup> These percentages of allowance for doubtful accounts are average percentages used in setting up allowance for doubtful accounts, after inclusion of the allowance for doubtful accounts from assigning provision in excess of BOT's minimum requirement to specific provision for an individual debtor.

<sup>(2)</sup> As at 31 December 2016, the provisions set aside by TISCO Bank exceeded the BOT's notification No. Sor Nor Sor 5/2559 minimum requirement by a total of Baht 3,074 million (As at 31 December 2015: total of Baht 1,131 million). TISCO Bank allocated Baht 1,798 million of the excess provision to a specific provision for an individual debtors (As at 31 December 2015: total of Baht 819 million) and so combined with the minimum provision requirement of Baht 4,417 million (As at 31 December 2015: total of Baht 4,439 million), the total provision set aside in accordance with BOT requirements is Baht 6,215 million (As at 31 December 2015: total of Baht 5,258 million).

These percentages are the rates used to set aside allowance for doubtful accounts in accordance with the BOT's minimum requirement.

<sup>&</sup>lt;sup>(3)</sup> As at 31 December 2015, TISCO Bank did not use collective approach for loan against auto license receivables.

## 3.6.5 Hire purchase and finance lease receivables

As at 31 December 2016, net receivables of the subsidiaries under hire purchase and finance lease agreements amount to Baht 152,906 million (31 December 2015: 170,900 million) and mostly comprise hire purchase agreements for cars, and finance lease agreements for machines and equipment for business operation. The terms of the agreements are generally between 1 to 7 years and under most agreements interest is charged at a fixed rate as specified in agreements.

(Unit: Million Baht)

_	Consolidated financial statements as at 31 December 2016					
_	Amounts of installments due under the long-term lease agreements					
		Over 1 year				
	Not over	but not over		Non-performing		
_	1 year	5 years	Over 5 years	loans	Total	
Gross investment in the agreements	58,191	101,931	4,783	8,117	173,022	
Less: Deferred revenue (1)	(7,534)	(8,981)	(163)	(3,225)	(19,903)	
Advances received from						
finance lease receivables	(89)	(121)		(3)	(213)	
Present value of minimum lease						
pay from agreements	50,568	92,829	4,620	4,889	152,906	
Allowance for doubtful accounts (2)					(3,427)	
Net hire purchase and finance lease receivables						

<sup>(1)</sup> Net of deferred commissions and deferred direct expenses incurred at the initiation of hire purchase.

_	Consolidated financial statements as at 31 December 2015					
_	Amounts of installments due under the long-term lease agreements					
		Over 1 year				
	Not over	but not over		Non-performing		
<u>-</u>	1 year	5 years	Over 5 years	loans	Total	
Gross investment in the agreements	63,210	115,256	5,267	8,653	192,386	
Less: Deferred revenue (1)	(8,390)	(10,115)	(163)	(2,559)	(21,227)	
Advances received from						
finance lease receivables	(37)	(222)	-		(259)	
Present value of minimum lease						
pay from agreements	54,783	104,919	5,104	6,094	170,900	
Allowance for doubtful accounts (2)					(3,571)	
Net hire purchase and finance lease receivables						

<sup>(1)</sup> Net of deferred commissions and deferred direct expenses incurred at the initiation of hire purchase.

<sup>(2)</sup> These allowance for doubtful accounts of the subsidiary company operating banking business included the allowance for doubtful accounts from assigning provisions in excess of BOT's minimum requirement to specific provisions for an individual debtor.

<sup>(2)</sup> These allowance for doubtful accounts of the subsidiary company operating banking business included the allowance for doubtful accounts from assigning provisions in excess of BOT's minimum requirement to specific provisions for an individual debtor.

# 3.6.6 Loans to customers of subsidiary companies for which the recognition of interest income has ceased

			(Uni	t: Million Baht)	
	Amounts calculated		Amounts calculated		
	under BOT's guidelines (2)		under TISCO B	ank's policy	
TISCO Bank	as at 31 December		as at 31 December		
_	2016	2015	2016	2015	
Loans to customers for which the					
recognition of interest income has been	0.570	7.045	7.005	0.404	
ceased <sup>(1)</sup>	6,573	7,315	7,395	8,184	

<sup>&</sup>lt;sup>(1)</sup> These amounts are calculated on an account by account basis.

(Unit: Million Baht)

Other subsidiaries	As at 31 December		
_	2016	2015	
Hire purchase receivables, financial lease receivables and other loans			
receivables for which the recognition of interest income has been			
ceased	650	878	

# 3.6.7 Deferred revenue which is presented as a deduction against loans to customers of subsidiary companies

(Unit: Million Baht)

Consolidated financial statements

as at 31 December

as at 31 Dec	as at 31 December		
2016	2015		
20,180	21,465		

<sup>(1)</sup> These amounts included deferred revenue of hire purchase and finance lease contracts which are stated net of commissions and direct expenses incurred at the initiation of hire purchase.

<sup>(2)</sup> Accrual of interest ceases when interest payments have been defaulted on for more than three months, counting from the due date.

## 3.6.8 Troubled debt restructuring of a subsidiary company operating banking business

	For the years ended 31 December		
	2016	2015	
Debtors restructured during the year			
Number of debtors restructured by modification of terms			
(number)	6,421	9,589	
Loan balances before restructuring (Million Baht)	2,805	3,252	
Loan balances after restructuring (Million Baht)	2,820	3,273	
Loss on debt restructuring (Million Baht)	9	-	
Average contract year of debt restructuring (years)			
Hire purchase receivables	5	5	
Mortgage loan receivables	2	3	
Loan against auto license receivables	4	4	
Commercial lending receivables	1	2	

Supplemental information for the years ended 31 December 2016 and 2015 relating to the restructured debts is as follows:

(Unit: Million Baht)

	For the years end	For the years ended 31 December		
	2016	2015		
Interest income on restructured receivables	343	185		
Receipt of principal and interest	1,155	463		

As at 31 December 2016 and 2015, a subsidiary company operating banking business has the outstanding balance with troubled debt restructuring debtors as follows:

				(Unit: Million Bant)		
	As at 31 December					
	20	)16	2015			
	Number of	Outstanding	Number of	Outstanding		
	debtors	balance	debtors	balance		
The balance of the restructured debts	16,638	5,286	11,757	3,754		

## 3.7 Allowance for doubtful accounts and loss on debt restructuring

## 3.7.1 Allowance for doubtful accounts – classified by the receivables classification

(Unit: Thousand Baht)

		Consolidated financial statements as at 31 December 2016									
						Allowance					
		Special	Sub-		Doubtful of	established					
	Pass	mention	Standard	Doubtful	loss	in excess	Total				
Balance - beginning of year	1,986,095	1,269,078	1,073,807	712,133	815,222	311,935	6,168,270				
Increase in allowance for											
doubtful accounts during											
the year	790,553	871,395	18,330	1,830,336	1,616,790	963,591	6,090,995				
Bad debt written-off	(987)	(17,290)	(157,026)	(2,047,767)	(2,062,305)		(4,285,375)				
Balance - end of year	2,775,661	2,123,183	935,111	494,702	369,707	1,275,526	7,973,890				

(Unit: Thousand Baht)

		Special	Sub-		Doubtful of	Allowance established	
	Pass	mention	Standard	Doubtful	loss	in excess	Total
Balance - beginning of year	1,953,919	2,599,444	1,208,484	734,070	263,755	190,751	6,950,423
Increase in allowance for							
doubtful accounts during							
the year	34,373	2,327,517	543,692	2,743,797	1,317,153	121,184	7,087,716
Transfer in (Transfer out)	-	(3,636,960)	-	-	3,636,960	-	-
Bad debt written-off	(2,197)	(20,923)	(678,369)	(2,765,734)	(4,402,646)		(7,869,869)
Balance - end of year	1,986,095	1,269,078	1,073,807	712,133	815,222	311,935	6,168,270

## 3.7.2 Allowance for doubtful accounts - classified by loan loss provisioning method

(Unit: Thousand Baht)

### Consolidated financial statements as at 31 December 2016

			Allowance							
	Individual	Collective	established							
	impairment	impairment	in excess	Total						
Balance - beginning of year	2,300,466	3,555,869	311,935	6,168,270						
Increase in allowance for doubtful accounts										
during the year	601,511	4,525,893	963,591	6,090,995						
Bad debt written-off	(271,300)	(4,014,075)	<u>-</u>	(4,285,375)						
Balance - end of year	2,630,677	4,067,687	1,275,526	7,973,890						

(Unit: Thousand Baht)

## Consolidated financial statements as at 31 December 2015

			Allowance	
	Individual	Collective	established	
_	impairment	impairment	in excess	Total
Balance - beginning of year	3,492,971	3,266,701	190,751	6,950,423
Increase in allowance for doubtful accounts				
during the year	3,060,470	3,906,062	121,184	7,087,716
Bad debt written-off	(4,252,975)	(3,616,894)	<u>-</u>	(7,869,869)
Balance - end of year	2,300,466	3,555,869	311,935	6,168,270

3.7.3 Allowance for loss on debt restructuring of a subsidiary company operating banking business

(Unit: Thousand Baht)

	As at 31 D	ecember
	2016	
Balance - beginning of year	-	-
Increase during the year	9,748	-
Bad debt written-off		-
Balance - end of year	9,748	

3.7.4 Non-performing loans to customers of a subsidiary company operating banking business

(Unit: Million Baht)

	As at 31 De	cember
	2016	2015
Non-performing loans to customers	5,121	6,906
Allowance for doubtful accounts (1)	1,516	2,224

These allowance for doubtful accounts of the subsidiary company operating banking business included the allowance for doubtful accounts from assigning provision in excess of BOT's minimum requirement to specific provision for an individual debtor.

## 3.8 Classification of assets

3.8.1 Investments in companies with weak financial position and poor operating results of a subsidiary company operating banking business

					Allowance for	possible loss
	Cos	st	Fair v	alue	provided in the	ne accounts
	as at 31 De	ecember	as at 31 D	ecember	as at 31 December	
_	2016	2015	2016	2015	2016	2015
Debt instruments - debentures (1)	1	1	-	-	1	1
Equity instruments - ordinary shares (2)	6	6	-	_	6	6

<sup>(1)</sup> Investments in subordinated debentures issued by financial institutions which the Bank of Thailand ordered closed on 8 December 1997.

<sup>(2)</sup> Investments in securities of companies which are vulnerable to delisting, of companies whose auditors have expressed opinions citing the going concern issue, or of companies which have defaulted on interest payment.

3.8.2 Classification of assets under the Bank of Thailand's guidelines of a subsidiary company operating banking business.

As at 31 December 2016 and 2015, the quality of assets of a subsidiary company operating banking business classified in accordance with the Bank of Thailand's quidelines is as follows:

(Unit: Million Baht)

			Investme	ents in	Investm	ents in				
	Loans to cu	istomers (1)	securi	ties	receiva	ables	Properties f	oreclosed	To	tal
	as at 31 D	ecember	as at 31 De	ecember	as at 31 December		as at 31 December		as at 31 December	
	2016	2015	2016	2015	2016	2015	2016	2015	2016	2015
Pass	235,147	238,906	-	-	-	-	-	-	235,147	238,906
Special mention	16,277	16,254	-	-	-	-	-	-	16,277	16,254
Sub-standard	2,569	2,713	-	-	-	-	-	-	2,569	2,713
Doubtful	1,397	1,938	-	-	-	-	-	-	1,397	1,938
Doubtful of loss	1,155	2,255	54	49	14	14	12	1	1,235	2,319
Total	256,545	262,066	54	49	14	14	12	1	256,625	262,130

<sup>(1)</sup> Loans to customers include investment in debt securities under resale agreements of other commercial banks and loan to financial institutions (which are presented as part of interbank and money market items-asset in the statement of financial position).

# 3.8.3 Classification of assets under the Bank of Thailand's guidelines which a subsidiary company operating banking business sets aside provision using a collective approach

## 3.8.3.1 Hire purchase receivables

			Net amount us	sed for setting				
			the allowance	e for doubtful	Percentage of	allowance for	Allowar	ice for
	Debt b	alance	accou	ints <sup>(1)</sup>	doubtful acco	unt set up (2)	doubtful ac	counts (3)
	as at 31 E	December	as at 31 E	December	as at 31 D	ecember	as at 31 D	ecember
	2016	2015	2016	2015	2016	2015	2016	2015
					(%)	(%)		
Pass	131,798	146,900	131,798	146,900	0.80	0.68	1,052	1,000
Special mention	13,434	14,458	13,434	14,458	5.92	5.34	795	772
Sub-standard	2,134	2,296	2,134	2,296	28.21	23.38	602	537
Doubtful	1,168	1,728	1,168	1,728	24.19	22.91	283	396
Doubtful of loss	1,017	1,306	1,017	1,306	22.75	22.57	231	295
Total	149,551	166,688	149,551	166,688			2,963	3,000

<sup>(1)</sup> The subsidiary company operating banking business does not deduct the collateral value from the outstanding loan balance for calculation of allowance for doubtful accounts for hire purchase receivables.

<sup>(2)</sup> These percentages of allowance for doubtful accounts are average percentages used in setting up allowance for doubtful accounts, after inclusion of the allowance for doubtful accounts from assigning provision in excess of BOT's minimum requirement to specific provision for an individual debtor.

<sup>(3)</sup> These allowance for doubtful accounts of the subsidiary company operating banking business include the allowance for doubtful accounts from assigning provision in excess of BOT's minimum requirement to specific provision for an individual debtor.

## 3.8.3.2 Loan against auto license receivables

(Unit: Million Baht)

			Net amount use	ed for setting				
			the allowa	ance for	Percentage of a	Illowance for	Allowan	ce for
	Debt ba	alance	doubtful a	ccounts	doubtful accour	nt setup (1) (2)	doubtful ac	counts (3)
	as at 31 D	ecember	as at 31 De	ecember	as at 31 De	cember	as at 31 De	ecember
	2016	2015	2016	2015	2016	2015	2016	2015
					(%)	(%)		
Pass	16,665	14,772	16,665	14,772	1.57	1.12	261	165
Special mention	1,527	1,331	1,527	1,331	16.80	16.80	257	223
Sub-standard	269	296	269	296	34.57	100	93	296
Doubtful	125	116	125	116	34.57	100	43	116
Doubtful of loss	9	20	9	20	34.57	100	3	20
Total	18,595	16,535	18,595	16,535		_	657	820

<sup>(1)</sup> These percentages of allowance for doubtful accounts are average percentages used in setting up allowance for doubtful accounts, after inclusion of the allowance for doubtful accounts from assigning provision in excess of BOT's minimum requirement to specific provision for an individual debtor.

3.8.4 Hire purchase receivables/financial lease receivables and other loan receivables of the other subsidiaries classified in accordance with the Bank of Thailand's guidelines are as follows:

	Allowance for									
	Debt ba	alance	doubtful a	ccounts	Debt bala	ince - net				
	as at 31 D	ecember	as at 31 D	ecember	as at 31 December					
	2016	2015	2016	2015	2016	2015				
Pass	2,365	2,576	117	114	2,248	2,462				
Special mention	486	623	82	105	404	518				
Sub-standard	206	276	109	143	97	133				
Doubtful	149	220	78	113	71	107				
Doubtful of loss	234	299	97	122	137	177				
Total	3,440	3,994	483	597	2,957	3,397				

<sup>(2)</sup> As at 31 December 2015, TISCO Bank did not use collective approach for loans against auto license receivables.

<sup>(3)</sup> These allowance for doubtful accounts of the subsidiary company operating banking business included the allowance for doubtful accounts from assigning provision in excess of BOT's minimum requirement to specific provision for an individual debtor.

# 3.8.5 Loans to customers includes debts due from companies with weak financial position and operating results of a subsidiary company operating banking business

_	Number of as at 31 D			palance December		al value December	Allowance accounts in the a as at 31 [	provided
_	2016	2015	2016	2015	2016	2015	2016	2015
			Million Baht	Million Baht	Million Baht	Million Baht	Million Baht	Million Baht
Listed companies     vulnerable to delisting								
from the SET	1	-	821	-	656	-	821 <sup>(1)</sup>	-
Non-listed companies     with similar operating     results and financial     positions to listed     companies vulnerable to								
delisting from the SET	4	-	577	-	249	-	7	-
3. Listed companies under rehabilitation 4. Companies whose auditor's report cited going concern issues	-	1 -	- -	821	- -	497		324
Total	5	1	1,398	821	905	497	828	324

 $<sup>^{\</sup>left(1\right)}$  The amount already includes allowance for loss on debt restructuring.

## 3.9 Properties foreclosed

(Unit: Thousand Baht)
Consolidated financial statements

	as at 31 December		
	2016	2015	
Acquisition of assets for debt repayment			
Immovable assets			
Appraisal by an internal appraiser			
Balance - beginning of year	16,397	70,484	
Disposals	(4,684)	(54,087)	
Balance - end of year	11,713	16,397	
Movable assets			
Balance - beginning of year	31,610	68,522	
Additions	4,024,148	5,005,344	
Disposals	(4,048,360)	(5,042,256)	
Balance - end of year	7,398	31,610	
Total properties foreclosed	19,111	48,007	
Less: Allowance for impairment			
Balance - beginning of year	617	18,101	
Increase	11,721	303	
Decrease	(593)	(17,787)	
Balance - end of year	11,745	617	
Total properties foreclosed - net	7,366	47,390	

## 3.10 Investment properties

The book value of investment properties as at 31 December 2016 and 2015 is as follows:

		(Unit: Thousand Bah			
	Consolidated financial		Separate financial		
	statements		statements		
_	as at 31 D	ecember	as at 31 December		
_	2016 2015		2016	2015	
Book value - beginning of year	32,157	17,267	778,245	778,245	
Transfer type of asset	-	15,296	-	-	
Gain (loss) from fair value adjustment		(406)		-	
Book value - end of year	32,157	32,157	778,245	778,245	

The investment property is an office condominium for rent and stated at fair value at the end of 2016. The fair value of investment properties was calculated by the asset appraisal method based on the market and income approach. The income approach was made by the present value calculation of discounted cash flows on expected cash inflows, expected cash outflows, occupancy rate, capitalisation rate, discount rate and other relevant factors. These asset appraisal approach also made reference to data of assets in the market that are similar and comparable to the appraisal assets, taking into account past operation results and forecast returns of the appraisal assets, market demand and supply and other factors that would affect to the asset value. These valuations were made by in-house appraisers of TISCO Bank who have professional experiences and are capable of the asset appraisal, and were based on the assets appraisal standard and professional ethics in Thailand.

Key assumptions that are unobservable inputs used in the valuation are summarised below.

		Result to fair value
	As at	where as an increase in
	31 December 2016	assumption value
Estimated rental rate (Baht/Sq.m./Month)	585 - 1,300	Increase in fair value
Estimated occupancy rate (%)	100	Increase in fair value
Estimated discount rate (%)	11.7	Decrease in fair value

# 3.11 Premises and equipment

(Unit: Thousand Baht)

	Consolidated intariolal statements					
	Revaluation basis		Cost	basis		
	Building, office					
	condominium			Furniture, fixtures,		
	and building		<b>Building and</b>	computer and		
	improvements	Land	improvements	equipment	Motor vehicles	Total
Cost:						
As at 1 January 2015	2,125,000	17,509	838,104	1,019,471	150,637	4,150,721
Additions/transfers in	-	-	205,993	112,075	23,073	341,141
Disposals/written-off/transfers out	(21,103)	-	(13,922)	(56,441)	(4,203)	(95,669)
As at 31 December 2015	2,103,897	17,509	1,030,175	1,075,105	169,507	4,396,193
Additions/transfers in	-	-	68,761	96,721	57,864	223,346
Disposals/written-off/transfers out		-	(5,341)	(100,180)	(41,190)	(146,711)
As at 31 December 2016	2,103,897	17,509	1,093,595	1,071,646	186,181	4,472,828
Accumulated depreciation:						
As at 1 January 2015	38,704	-	686,660	846,332	95,266	1,666,962
Depreciation for the year	39,450	-	49,103	54,845	21,457	164,855
Depreciation on disposals/written-off/transfers out	(5,808)	-	(11,033)	(47,919)	(4,203)	(68,963)
As at 31 December 2015	72,346	-	724,730	853,258	112,520	1,762,854
Depreciation for the year	39,445	-	55,938	63,273	19,391	178,047
Depreciation on disposals/written-off/transfers out		-	(4,365)	(75,041)	(41,182)	(120,588)
As at 31 December 2016	111,791	-	776,303	841,490	90,729	1,820,313
Net book value:						
As at 31 December 2015	2,031,551	17,509	305,445	221,847	56,987	2,633,339
As at 31 December 2016	1,992,106	17,509	317,292	230,156	95,452	2,652,515
Depreciation for the years ended 31 December:						
2015					<u>=</u>	164,855
2016					_	178,047
					=	

Consolidated financial statements

	· · ·	
Sanarata	tinancial	statements
Ocparate	milanciai	Statements

	Revaluation				
	basis		Cost b	oasis	
	Office				
	condominium	Office	Furniture,		
	and building	condominium	fixtures and	Motor	
	improvements	improvements	equipment	vehicles	Total
Cost:					
As at 1 January 2015	576,621	9,680	235,425	61,163	882,889
Additions/transfers in	-	179,385	88,280	2,409	270,074
Disposals/written-off/transfers out			(9,025)		(9,025)
As at 31 December 2015	576,621	189,065	314,680	63,572	1,143,938
Additions/transfers in	-	16,919	35,969	52,979	105,867
Disposals/written-off/transfers out			(2,959)	(26,028)	(28,987)
As at 31 December 2016	576,621	205,984	347,690	90,523	1,220,818
Accumulated depreciation:					
As at 1 January 2015	10,714	9,555	152,907	45,962	219,138
Depreciation for the year	10,714	3,358	24,312	9,571	47,955
Depreciation on disposals/transfer out			(408)		(408)
As at 31 December 2015	21,428	12,913	176,811	55,533	266,685
Depreciation for the year	10,714	7,814	35,836	6,477	60,841
Depreciation on disposals/transfer out			(2,913)	(26,028)	(28,941)
As at 31 December 2016	32,142	20,727	209,734	35,982	298,585
Net book value:					
As at 31 December 2015	555,193	176,152	137,869	8,039	877,253
As at 31 December 2016	544,479	185,257	137,956	54,541	922,233
Depreciation for the years ended 3	31 December:				
2015					47,955
2016					60,841

The Company and its subsidiaries arranged for an independent professional appraiser to appraise the value of the office condominium in 2013, using the income approach.

Had the office condominiums been carried in the financial statements based on the cost model, their net book value as at 31 December 2016 and 2015 would have been as follows:

			(Unit: T	housand Baht)
	Consolidated		Separate	
	financial statements as at 31 December 2016 2015		financial statements as at 31 December	
			2016	2015
Office condominiums - net of accumulated				
depreciation	871,342	904,162	256,441	265,278

Key assumptions that are unobservable inputs used in the valuation are summarised below.

		Result to fair value
	As at	where as an increase in
	31 December 2016	assumption value
Estimated rental rate (Baht/Sq.m./Month)	585 - 1,300	Increase in fair value
Estimated occupancy rate (%)	100	Increase in fair value
Estimated discount rate (%)	11.7	Decrease in fair value

## 3.12 Intangible assets

The book value of intangible assets as at 31 December 2016 and 2015 is presented as follows:

		(Unit: Thousand Baht)
	Consolidated	Separate
	financial statements	financial statements
	Computer software	Computer software
As at 31 December 2016:		
Cost	1,358,693	448,516
Less: Accumulated amortisation	(791,640)	(252,213)
Net book value	567,053	196,303
As at 31 December 2015:		
Cost	1,097,030	309,914
Less: Accumulated amortisation	(717,371)	(219,352)
Net book value	379,659	90,562

A reconciliation of the net book value of intangible assets for the years ended 31 December 2016 and 2015 is presented as follows:

(Unit: Thousand Baht)

(Unit: Thousand Baht)

	Consolidated finan	cial statements	Separate financial statements		
	For the years ende	d 31 December	For the years ended 31 December		
	2016 2015		2016	2015	
Net book value at beginning of year	379,659	324,927	90,562	89,997	
Acquisitions of/transfers in computer					
software	267,880	104,586	144,820	33,416	
Disposals of computer software	(5,963)	-	(5,963)	-	
Amortisation	(74,523)	(49,854)	(33,116)	(32,851)	
Net book value at end of year	567,053	379,659	196,303	90,562	

## 3.13 Other assets

Total other assets

			`	,	
	Consolidated finan	icial statements	Separate financial statements		
	as at 31 De	as at 31 December		ecember	
	2016	2015	2016	2015	
Receivables from clearing house	145,009	248,136	-	-	
Value added tax - net	378,538	675,142	4,335	1,089	
Accrued interest receivables	14,474	19,911	-	-	
Fee and service receivables	268,114	248,227	106,448	111,903	
Refundable income tax and					
prepaid income tax	33,050	29,362	-	-	
Deposits	58,350	55,982	2,119	2,106	
Other receivables	552,740	558,646	-	54	
Other assets	356,587	403,335	29,067	36,896	

1,806,862

2,238,741

141,969

152,048

## 3.14 Deposits

# 3.14.1 Classified by type of deposits

(Unit: Thousand Baht)

Consolidated finance	cial statements as	s at 31 December
----------------------	--------------------	------------------

	2016	2015
Deposits		
Current accounts	3,690,699	3,122,043
Savings accounts	51,928,032	48,272,465
Fixed accounts		
- not over 6 months	7,606,080	15,505,231
- over 6 months but not over 1 year	6,994,920	1,859,691
- over 1 year	238,889	369,246
Certificates of deposit/negotiable certificates of deposit	84,608,904	89,215,514
Total	155,067,524	158,344,190

# 3.14.2 Classified by the remaining year of contract

(Unit: Thousand Baht)

Consolidated financial statements as at 31 December
---

	2016	2015
Not over 1 year (1)	154,747,368	157,844,248
Over 1 year	320,156	499,942
Total deposits	155,067,524	158,344,190

<sup>(1)</sup> Including fully-mature deposit contracts

3.14.3 As at 31 December 2016 and 2015, all outstanding deposits are deposits from domestic depositors and in Baht.

# 3.15 Interbank and money market items - net (liabilities)

(Unit: Thousand Baht)

_	Consolidated financial statements as at 31 December						
_		2016					
_	At call	Term	Total	At call	Term	Total	
<u>Domestic</u>							
Bank of Thailand and Financial							
Institutions Development Fund	-	15,007	15,007	-	20,711	20,711	
Commercial banks	505,404	250,000	755,404	539,190	50,000	589,190	
Specialised Financial Institutions	-	2,444,000	2,444,000	-	2,671,000	2,671,000	
Other financial institutions	330,992	1,651,200	1,982,192	997,411	5,751,748	6,749,159	
Total	359,396	4,810,207	5,196,603	1,536,601	8,493,459	10,030,060	

# 3.16 Debt issued and borrowings

(	(L	Ini	t:	TI	no	usa	nd	Ва	ht)
---	----	-----	----	----	----	-----	----	----	-----

	Consolidated final	ncial statements	Separate financial statements as at 31 December		
	as at 31 D	ecember			
	2016	2015	2016	2015	
<u>Domestic borrowings</u>					
Subordinated unsecured debentures	7,323,000	6,643,000	-	-	
Unsubordinated unsecured debentures	57,039,000	60,939,000	-	-	
Bills of exchange	5,966,122	6,936,122	5,930,000	6,900,000	
Promissory notes	797	797	<u> </u>	-	
Total	70,328,919	74,518,919	5,930,000	6,900,000	

### 3.16.1 Subordinated unsecured debentures

As at 31 December 2016 and 2015, a subsidiary company operating banking business has long-term subordinated unsecured debentures as follows:

Issued			Face value	Balance		Maturity	
year	Units as at 3	31 December	per unit	as at 31 I	December	in the year	Interest rate
	2016	2015	(Baht)	2016	2015		
	(Million units)	(Million units)		(Million Baht)	(Million Baht)		
2012	1.00	1.00	1,000	1,000	1,000	2022	4.85 percent per annum
2012	1.24	1.24	1,000	1,243	1,243	2022	4.60 percent per annum
2014	1.60	1.60	1,000	1,600	1,600	2024	6.00 percent per annum
2014	0.80	0.80	1,000	800	800	2024	6.00 percent per annum
2015	1.00	1.00	1,000	1,000	1,000	2025	4.50 percent per annum
2015	1.00	1.00	1,000	1,000	1,000	2025	4.25 percent per annum
2016	0.68	-	1,000	680	-	2026	3.875 percent per annum
Total				7,323	6,643		

### 3.16.2 Unsubordinated unsecured debentures

As at 31 December 2016 and 2015, a subsidiary company operating banking business has short-term and long-term unsubordinated unsecured debentures as follows:

Issued	Type of	Units	Units as at F		Balance as at		Balance as at		Maturity	
year	debentures	31 Dec	ember	per unit	31 December		in the year	Interest rate		
		2016	2015	(Baht)	2016	2015				
		(Million	(Million		(Million	(Million				
		units)	units)		Baht)	Baht)				
2015	Short-term	-	5.60	1,000	-	5,600	2016	1.75 percent per annum		
	debenture									
2015	Short-term	-	39.659	1,000	-	39,659	2016	1.55 - 1.76 percent per		
	debenture							annum		
2015	Long-term	15.68	15.68	1,000	15,680	15,680	2017	1.875 - 2.00 percent per		
	debenture							annum		
2016	Short-term	16.859	-	1,000	16,859	-	2017	1.50 - 1.71 percent per		
	debenture							annum		
2016	Long-term	5.50	-	1,000	5,500	-	2018	1.95 - 2.00 percent per		
	debenture							annum		
2016	Long-term	10.00	-	1,000	10,000	-	2019	1.85 - 1.95 percent per		
	debenture							annum		
2016	Short-term	9.00	-	1,000	9,000	-	2017	1.75 - 1.80 percent per		
	debenture							annum		
Total					57,039	60,939				

## 3.16.3 Bills of exchange

Bills of exchange comprise the fixed interest rates bearing are between 1.62 and 2.50 percent per annum, which will gradually mature in 2017.

## 3.17 Provision for long-term employee benefits

Provision for long-term employee benefits, which is compensations on employees' retirement and other long-term benefits, as at 31 December 2016 and 2015 were as follows:

(Unit: Thousand Baht)
Consolidated financial statements

as at 31 December

	2016	2015		
Defined post-employment benefit obligation at beginning of year	328,677	309,713		
Current service cost	29,590	23,301		
Interest cost	9,290	9,879		
Benefits paid during the year	(10,691)	(8,267)		
Included in other comprehensive income:				
Actuarial (gains) losses arising from				
Demographic assumptions changes	(22,023)	(11,467)		
Financial assumptions changes	31,488	(10,291)		
Other assumptions changes	30,657	15,809		
Defined post-employment benefit obligation at end of year	396,988	328,677		
Other long-term benefits	179,126	138,256		
Total provision for long-term employee benefits at end of year	576,114	466,933		

(Unit: Thousand Baht)
Separate financial statements

	as at 31 December	
	2016	2015
Defined post-employment benefit obligation at beginning of year	88,897	72,443
Current service cost	6,222	4,949
Interest cost	2,130	2,360
Benefits paid during the year	(4,242)	(1,183)
Included in other comprehensive income:		
Actuarial (gains) losses arising from		
Demographic assumptions changes	(5,649)	(28,244)
Financial assumptions changes	5,140	(526)
Other assumptions changes	7,254	39,098
Defined post-employment benefit obligation at end of year	99,752	88,897
Other long-term benefits	24,478	17,894
Total provision for long-term employee benefits at end of year	124,230	106,791

Long-term employee benefits expenses included in the profit or loss for the years ended 31 December 2016 and 2015 were as follows:

(Unit: Thousand Baht) Consolidated financial statements Separate financial statements For the years ended 31 December For the years ended 31 December 2016 2015 2016 2015 Current service cost 48,461 37,970 8,303 6,674 Interest cost 12,083 2,488 12,743 2,752 **Actuarial losses** 29,442 44,556 5,852 5,277 Total employee benefits expenses 14.703 89.986 95.269 16.643

The cumulative amount of actuarial losses recognised in other comprehensive income and taken as part of retained earnings of the Company and its subsidiaries as at 31 December 2016 and 2015 amounted to Baht 108 million and Baht 77 million, respectively (The Company only: Baht 29 million and Baht 24 million, respectively).

As at 31 December 2016 and 2015, the Company and its subsidiaries expect to pay long-term employee benefits during the next year of Baht 16 million and Baht 11 million, respectively. (The Company only: Baht 7 million and Baht 5 million, respectively)

As at 31 December 2016 and 2015, the weighted average duration of the liabilities for long-term employee benefits is 21 years. (The Company only: 16 years and 17 years, respectively.)

Significant actuarial assumptions are summarised below:

			(Unit: Pe	ercent per annum)	
	Consolidated fina	ancial statements	Separate financial statements  As at 31 December		
	As at 31 I	December			
	2016	2015	2016	2015	
Discount rate	1.50 - 3.72	1.49 - 4.00	1.50 - 3.70	1.49 - 4.00	
Average salary increase rate	3.50	2.99	3.50	2.99	

The results of sensitivity analysis for significant assumptions that affect the present value of the long-term employee benefit obligation as at 31 December 2016 and 2015 are summarised below.

(Unit: Thousand Baht)

	Consol	Consolidated financial statements as at 31 December				
	20	2016		2015		
	Increase 0.25%	Decrease 0.25%	Increase 0.25%	Decrease 0.25%		
Discount rate	(11,950)	12,489	(9,715)	10,337		
Average salary increase rate	12,686	(12,193)	10,795	(10,192)		
	(Unit: Thousand Baht Separate financial statements as at 31 December					
	20	)16	20	)15		
	Increase 0.25%	Decrease 0.25%	Increase 0.25%	Decrease 0.25%		
Discount rate	(2,219)	2,301	(1,973)	2,036		
Average salary increase rate	2,350	(2,277)	2,152	(2,093)		

## 3.18 Other liabilities

			(Unit:	Thousand Baht)
	Consolidated financial statements		Separate financial statements	
	as at 31 December		as at 31 December	
	2016	2015	2016	2015
Payable to clearing housing	-	96,576	-	-
Withholding income tax and other				
tax payables	477,710	449,453	63,324	54,246
Accrued insurance premium	714,434	769,773	-	-
Deferred income	1,066,171	1,148,667	-	-
Accrued expenses	2,737,615	2,324,103	1,126,897	979,477
Suspense creditors	390,459	620,419	-	-
Other liabilities	344,693	445,383	83	70
Total other liabilities	5,731,082	5,854,374	1,190,304	1,033,793

The above accrued expenses included accrued bonus expenses which are remunerations paid to employees and management based on annual performance. These accrued bonus expenses included costs of annual bonus that are determined with reference to the Company's share price, paid to employees whose performance impacts the Company's operation results, as an incentive to work effectively and to build loyalty to the Company. This vested bonus is set aside for payment five years later. It is paid in cash and determined based on the average daily price of the Company's shares over the period of five years from grant date to settlement date. As of 31 December 2016 and 2015, the Company and its subsidiaries have issued bonus under this scheme amounting to Baht 758 million and Baht 584 million, respectively. (The Company only: Baht 390 million and Baht 307 million, respectively.)

## 3.19 Capital funds

- 3.19.1 The primary objectives of TISCO Group's capital management are to maintain its ability to continue as a going concern and to maintain capital adequacy ratio, cash liquidity and others in accordance with the regulations of the Bank of Thailand or relevant regulatory agencies.
- 3.19.2 TISCO Group maintains capital adequacy ratio in compliance with Basel III principles which is implementing capital to risk assets requirement based on Internal Ratings-Based Approach (IRB) for hire purchase receivables, loan against auto license receivables, corporate lending, equity exposure and other assets.
  - Regarding Capital fund as at 31 December 2016 and 2015, TISCO Bank has allocated the additional reserve from classification as a part of regulatory capital fund. The reserve has been classified to Tier 1 capital and Tier 2 capital based on method under BOT's regulation.

# Capital funds of the Financial Business Group (under Basel III principles) are as follows:

(Unit: Thousand Baht)

	As at 31 Dec	As at 31 December		
	2016	2015		
Common Equity Tier I capital				
Issued and fully paid-up share capital	8,006,447	8,006,369		
Premium on share capital	1,018,408	1,018,408		
Statutory reserve	709,500	596,300		
Net profits after appropriation	15,729,622	13,574,757		
Other components of equity	1,439,760	1,363,340		
Less: Deductions from Common Equity Tier I items	(955,206)	(1,176,479)		
Total Common Equity Tier I capital	25,948,531	23,382,695		
Financial Instrument Tier I capital				
Issued and paid-up share capital - non cumulative				
preferred shares	108	185		
Total Tier I capital	25,948,639	23,382,880		
Tier II capital				
Long-term subordinated debentures	7,323,000	6,643,000		
Surplus of provision	804,086	-		
Reserve for loans classified as pass	512,063	289,818		
Total Tier II capital	8,639,149	6,932,818		
Total capital funds	34,587,788	30,315,698		

(Unit: Percent)

_	_
As at 31	December

	2016		2015	
	Financial		Financial	
	Business		Business	
Capital fund ratios	Group	Requirement	Group	Requirement
Common Equity Tier I capital to risk assets	13.77	5.125	12.71	4.50
Tier I capital to risk assets	13.77	6.625	12.71	6.00
Total capital to risk assets	18.36	9.125	16.48	8.50

## Capital funds of the TISCO Bank (under Basel III principles) are as follows:

(Unit: Thousand Baht)

	As at 31 December		
	2016	2015	
Common Equity Tier I capital			
Issued and fully paid-up share capital	9,215,676	9,215,676	
Premium on share capital	2,543,024	2,543,024	
Statutory reserve	984,000	984,000	
Net profits after appropriation	13,501,650	11,761,069	
Other components of equity	218,920	223,944	
Less: Deductions from Common Equity Tier I items	(481,432)	(738,189)	
Total Common Equity Tier I capital	25,981,838	23,989,524	
Financial Instrument Tier I capital			
Issued and paid-up share capital - non cumulative			
preferred shares	1	1	
Total Tier I capital	25,981,839	23,989,525	
Tier II Capital			
Long-term subordinated debentures	7,323,000	6,643,000	
Surplus of provision	789,422	-	
Reserve for loans classified as pass	447,354	268,512	
Total Tier II capital	8,559,776	6,911,512	
Total capital funds	34,541,615	30,901,037	

(Unit: Percent)

As at 31 December

	2016		2015	
Capital fund ratios	TISCO Bank	Requirement	TISCO Bank	Requirement
Common Equity Tier I capital to risk assets	14.73	5.125	13.98	4.50
Tier I capital to risk assets	14.73	6.625	13.98	6.00
Total capital to risk assets	19.59	9.125	18.01	8.50

3.19.3 To comply with the Notification of the Bank of Thailand No. Sor Nor Sor. 5/2556 regarding "Public Disclosure of Capital Maintenance for Financial Business Group", the Company has disclosed capital maintenance information of the Financial Business Group as at 30 June 2016 on its website on 31 October 2016.

# 3.20 Deficit on changes in value of investments

(Unit: Thousand Baht)
Consolidated financial statements

as	at 31	December
as	aloi	December

	2016	2015
Balance - beginning of year	(185,787)	148,928
Increase (decrease) from changes in value of		
investments during the year	59,888	(334,715)
	(125,899)	(185,787)
Less: The effect of deferred tax assets	7,517	19,495
Balance - end of year	(118,382)	(166,292)
	(Un	it: Thousand Baht)
	Separate financia	l statements
	as at 31 December	
	2016	2015
Balance - beginning of year	(167,466)	(15,247)
Increase (decrease) from changes in value of		

3.21 Surplus on revaluation of assets

Balance - end of year

investments during the year

Less: The effect of deferred tax assets

This represents surplus arising from revaluation of office condominiums. The surplus is amortised to retained earnings on a straight-line basis over the remaining life of the related assets, which is transferred to retained earnings.

(Unit: Thousand Baht)
Consolidated financial statements
as at 31 December

(152,219)

(167,466)

33,493

(133,973)

15,580

(151,886)

30,377

(121,509)

	2016	2015
Balance - beginning of year	1,124,055	1,136,560
Transfer to retained earnings	(12,475)	(12,505)
	1,111,580	1,124,055
Less: The effect of deferred tax liabilities	(222,316)	(224,811)
Balance - end of year	889,264	899,244

(Unit: Thousand Baht)
Separate financial statements

as	at	31	December
----	----	----	----------

	2016	2015
Balance - beginning of year	284,986	286,863
Transfer to retained earnings	(1,877)	(1,877)
	283,109	284,986
Less: The effect of deferred tax liabilities	(56,622)	(56,997)
Balance - end of year	226,487	227,989

The revaluation surplus can neither be offset against deficit nor used for dividend payment.

### 3.22 Interest income

Interest income in the statement of comprehensive income for the years ended 31 December 2016 and 2015 consisted of the following:

Consolidated financial statements  For the years ended 31 December	
497,296	540,420
196,311	255,816
5,568,410	5,681,848
9,749,527	10,409,469
16,011,544	16,887,553
(Ui	nit: Thousand Baht)
Separate financial statements  For the years ended 31 Decemb	
5,280	7,635
44,461	72,038
49,741 79,673	
	For the years ender 2016  497,296  196,311  5,568,410  9,749,527  16,011,544  (Uii Separate financia For the years ender 2016  5,280  44,461

# 3.23 Interest expenses

Interest expenses in the statement of comprehensive income for the years ended 31 December 2016 and 2015 consisted of the following:

	Consolidated financial statements  For the years ended 31 December	
	2016	2015
Deposits	2,473,160	3,901,333
Interbank and money market items	132,077	225,271
Contribution fee to the Deposit Protection Agency and		
the Bank of Thailand	1,004,772	1,138,798
Issued debt securities		
- Subordinated debentures	348,497	341,715
- Unsubordinated debentures	1,030,184	999,206
Borrowings	102,420	151,373
Total interest expenses	5,091,110	6,757,696
	(Un	it: Thousand Baht)
	Separate financial statements	
	For the years ended	31 December
	2016	2015
Borrowings	101,506	150,688
Total interest expenses	101,506 150,688	

# 3.24 Net fee and service income

Net fee and service income in the statement of comprehensive income for the years ended 31 December 2016 and 2015 consisted of the following:

	Consolidated finar	Consolidated financial statements	
	For the years ende	ed 31 December	
	2016	2015	
Fee and service income			
- Acceptance, aval and guarantee	10,171	15,208	
- Insurance service	2,423,218	2,355,622	
- Brokerage fees	825,265	802,684	
- Fund management	966,433	859,832	
- Management	15,654	7,013	
- Financial advisory	42,373	15,225	
- Others	1,113,736	1,207,381	
Total fee and service income	5,396,850	5,255,965	
Fee and service expenses			
- Information service expenses	(26,275)	(25,713)	
- Others	(203,807)	(173,219)	
Total fee and service expenses	(230,082)	(198,932)	
Net fee and service income	5,166,768	5,057,033	
		(Unit: Thousand Baht)	
	Separate financial statements		
	For the years ende	ed 31 December	
	2016	2015	
Fee and service income	-	-	
Fee and service expenses	(13,477)	(11,821)	
Net fee and service income	(13,477)	(11,821)	

# 3.25 Net gains (losses) on trading and foreign exchange transactions

Net gains (losses) on trading and foreign exchange transactions in the statement of comprehensive income for the years ended 31 December 2016 and 2015 consisted of the following:

(Unit: Thousand	l Baht)
-----------------	---------

	Consolidated financial statements	
	Consolidated final	ncial statements
	For the years ende	ed 31 December
	2016	2015
Gains (losses) on trading and foreign exchange transactions		
- Foreign currencies and derivatives on foreign exchange	(6,930)	114,529
- Derivatives on interest rates	(7,606)	(19,108)
- Debt securities	5,068	770
- Others	-	(2)
Net gains (losses) on trading and foreign exchange		
transactions	(9,468)	96,189
		(Unit: Thousand Baht)
	Separate financ	ial statements
	For the years ended 31 December	
	2016	2015
Gains (losses) on trading and foreign exchange transactions		
- Foreign currencies	(6,945)	81,694
Net gains (losses) on trading and foreign exchange		
transactions	(6,945)	81,694

# 3.26 Net gains on investments

Net gains on investments in the statement of comprehensive income for the years ended 31 December 2016 and 2015 consisted of the following:

(Unit: Thousand Baht)

	Consolidated financial statements	
	For the years ende	d 31 December
	2016	2015
Gains on disposal		
- Available-for-sale investments	6,761	116,221
- Held-to-maturity securities	-	65
- General investments	10,921	14,983
Total	17,682	131,269
Losses on impairment		
- General investments	(5,088)	(2,362)
Total	(5,088)	(2,362)
Net gains on investments	12,594	128,907
		(Unit: Thousand Baht)
	Separate financial statements	
	For the years ende	ed 31 December
	2016	2015
Reversal of losses on impairment		
- Investment in subsidiaries	<u> </u>	47
Net gains on investments		47

# 3.27 Bad debt, doubtful accounts and impairment losses

Bad debt, doubtful accounts and impairment losses in the statement of comprehensive income for the years ended 31 December 2016 and 2015 consisted of the following:

	Consolidated financial statements	
	For the years ended 31 December	
	2016	2015
Held-to-maturity debt securities	(668)	(3,183)
Loans to customers	3,973,034	5,280,598
Total	3,972,366	5,277,415

# 3.28 Other operating income

Other operating income in the statement of comprehensive income for the years ended 31 December 2016 and 2015 consisted of the following:

(Unit: Thousand Baht)

	(Onto The deep		
	Consolidated financia	al statements	
	For the years ended	31 December	
	2016	2015	
Gains on disposal of property foreclosed	73,175	49,810	
Others	48,462	36,448	
Total	121,637	86,258	
	(U	Jnit: Thousand Baht)	
	Separate financial	statements	
	For the years ended	31 December	
	2016	2015	
Rental income	64,364	64,318	
Others	10,774	1,584	
Total	75,138	65,902	

# 3.29 Other operating expenses

Other operating expenses in the statement of comprehensive income for the years ended 31 December 2016 and 2015 consisted of the following:

	Consolidated financi	al statements
	For the years ended	31 December
	2016	2015
Mailing expenses	61,890	62,500
Software amortisation expenses	74,268	49,854
Legal expenses	353,404	325,619
Transportation expenses	91,459	92,827
Advertising and business promotion expenses	105,834	119,232
Others	363,560	342,762
Total	1,050,415	992,794

(Unit: Thousand Baht)

	Separate financial statements				
	For the years ended	31 December			
	2016	2015			
Mailing expenses	227	301			
Software amortisation expenses	32,860	32,850			
Transportation expenses	8,465	9,448			
Others	39,576	45,305			
Total	81,128	87,904			

# 3.30 Income tax expenses

Income tax expenses of the Company and its subsidiaries for the years ended 31 December 2016 and 2015 are as follows:

			(Unit: Tho	usand Baht)
	Consolidate	ed financial	Separate financial	
	stater	nents	statem	ents
	For the ye	ars ended	For the year	ars ended
	31 Dec	ember	31 December	
	2016	2015	2016	2015
Current income tax:				
Income tax expenses for the year	1,419,491	1,016,699	96,378	93,375
Adjustment in respect of current income tax of				
previous year	(31)	-	(41)	-
Deferred tax:				
Deferred tax on temporary differences and reversion				
of temporary differences	(199,050)	15,765	(19,267)	12,513
Income tax expenses reported in the statement of				
comprehensive income	1,220,410	1,032,464	77,070	105,888

The amounts of income tax relating to each component of other comprehensive income for the years ended 31 December 2016 and 2015 are as follows:

			(Unit: Th	nousand Baht)
	Consolidated financial		Separate financial	
	stateme	ents	statements	
	For the years ended 31 December		For the years ended 31 December	
	2016	2015	2016	2015
(Gains) losses on change in value of available-				_
for-sale investments	(11,978)	66,943	(3,116)	30,444
Actuarial (gains) losses	7,995	(1,188)	1,349	2,066
Income tax expenses recorded directly to other				
comprehensive income	(3,983)	65,755	(1,767)	32,510

A reconciliation between income tax expenses and the product of accounting profit multiplied by the applicable tax rates for the years ended 31 December 2016 and 2015 is as follows:

			(Unit: Th	ousand Baht)
	Consolidated financial		Separate financial	
	statem	ents	statem	ents
	For the year	ars ended	For the year	ars ended
	31 Dece	ember	31 Dece	ember
	2016	2015	2016	2015
Accounting profit before tax	6,243,993	5,288,187	3,196,000	2,369,482
Applicable tax rate	20%	20%	20%	20%
Accounting profit before tax multiplied by				
applicable tax rate	1,248,799	1,057,637	639,200	473,897
Adjustment in respect of current income tax of				
previous year	(31)	-	(41)	-
Adjustment in respect of deferred tax assets	6,711	-	-	-
Income tax effect:				
Tax effect of net tax-exempt income and net				
disallowed expenses	(14,732)	(6,492)	(562,089)	(368,009)
Others	(20,337)	(18,681)		
Total	(35,069)	(25,173)	(562,089)	(368,009)
Income tax expenses reported in the statement				
of comprehensive income	1,220,410	1,032,464	77,070	105,888

# The components of deferred tax assets and deferred tax liabilities are as follows:

	Consolidated financial statements			
	As at 31 December		Change in deferred tax assets/deferred tax liabilities reported in profit or loss for the years ended 31 December	
	2016	2015	2016	2015
Allowance for doubtful accounts	350,502	180,719	169,783	29,242
Allowance for impairment of investments	44,731	43,847	884	(4,583)
Allowance for impairment of properties foreclosed	2,349	123	2,226	(3,499)
Non-accrual of interest income	45,283	55,696	(10,413)	(8,874)
Depreciation of assets	(33,127)	(13,933)	(19,194)	(10,472)
Finance leases	16,519	12,441	4,078	(190)
Gains on changes in value of investment properties	(3,371)	(3,371)	-	(3,371)
Surplus on revaluation of assets	(203,190)	(203,190)	-	-
Surplus on changes in value of investments	7,517	19,494	-	-
Unrealised loss on derivatives	6,610	8,165	(1,555)	1,277
Deferred commission and direct expenses incurred				
at the initiation of hire purchase	(498,693)	(488,862)	(9,831)	(8,156)
Losses on disposal of property foreclosed	27,492	31,792	(4,300)	(57)
Unearned interest income on hire purchase	113,277	142,906	(29,629)	(3,847)
Reduction of subsidiaries' share capital	21,435	21,435	-	-
Accrued expenses	395,359	308,523	86,836	(30,764)
Employee benefit expenses	105,961	85,635	12,855	17,812
Others	114,948	116,266	(1,317)	21,895
Deferred tax assets	513,602	317,686	200,423	(3,586)

(Unit: Thousand Baht)

#### Consolidated financial statements

Change in deferred tax assets/deferred tax liabilities reported in profit or loss for the

_	As at 31 December		years ended 3	1 December
_	2016	2015	2016	2015
Depreciation of assets	665	407	258	279
Gain on changes in value of investment properties	-	-	-	(3,452)
Surplus on revaluation of assets	26,634	26,634	-	-
Gains on changes in value of investments in trading securities	-	-	-	1
Accrued expenses	(16,301)	(17,606)	1,305	7,412
Employee benefit expenses	(8,077)	(7,473)	(64)	3,934
Others	(340)	(214)	(126)	4,005
Deferred tax liabilities	2,581	1,748	1,373	12,179

(Unit: Thousand Baht)

# Separate financial statements

Change in deferred tax assets/deferred tax liabilities reported in profit or loss for the

	As at 31 December		years ended 31	
	2016	2015	2016	2015
Allowance for impairment of investments	21,732	21,732	-	(10)
Depreciation of assets	(23,361)	(13,651)	(9,710)	(6,165)
Gain on changes in value of investment properties	(89,660)	(89,660)	-	-
Surplus on revaluation of assets	(57,749)	(57,749)	-	-
Surplus on changes in value of investments	30,377	33,493	-	-
Reduction of subsidiaries' share capital	21,435	21,435	-	-
Accrued expenses	220,336	192,938	27,398	(8,434)
Employee benefit expenses	24,399	21,399	1,651	2,169
Others	145	217	(72)	(73)
Deferred tax assets	147,654	130,154	19,267	(12,513)

# 3.31 Components of other comprehensive income

			(Unit: T	housand Baht)
	Conso	lidated	Separate	
	financial s	tatements	financial st	tatements
	For the ye	ars ended	For the years ended	
	31 Dec	ember	31 Dec	ember
	2016	2015	2016	2015
Other comprehensive income				
Available-for-sale investments:				
Gains (losses) during the year	66,649	(218,494)	15,580	(152,219)
Less: Reclassification adjustments for gains				
included in profit or loss	(6,761)	(116,221)	-	-
	59,888	(334,715)	15,580	(152,219)
Actuarial gains (losses)	(40,122)	6,091	(6,745)	(10,328)
Share of other comprehensive income				
of joint ventures:				
Actuarial gains of joint ventures	-	26	-	-
Cash flow hedges of joint ventures	27,431	(20,802)		
Other comprehensive income	47,197	(349,400)	8,835	(162,547)
Income tax effects relating to components of				
other comprehensive income	(3,983)	65,755	(1,767)	32,510
Net other comprehensive income for the year	43,214	(283,645)	7,068	(130,037)

# 3.32 Income tax effects relating to components of other comprehensive income

(Unit: Thousand Baht)

	Consolidated financial statements						
		For the years ended 31 December					
		2016					
	Before tax	Tax (expense)	Net of tax	Before tax	Tax (expense)	Net of tax	
	amount	benefit	amount	amount	benefit	amount	
(Gains) losses on							
change in value of							
available-for-sale							
investments	59,888	(11,978)	47,910	(334,715)	66,943	(267,772)	
Actuarial (gains) losses	(40,122)	7,995	(32,127)	6,091	(1,188)	4,903	
	19,766	(3,983)	15,783	(328,624)	65,755	(262,869)	
			Senarate finan	cial statements	(Unit: T	housand Baht)	
			-				
			or the years end	ded 31 Decembe			
		2016			2015		
	Before tax	Tax (expense)	Net of tax	Before tax	Tax (expense)	Net of tax	
	amount	benefit	amount	amount	benefit	amount	
(Gains) losses on							
change in value of							
available-for-sale							
investments	15,580	(3,116)	12,464	(152,219)	30,444	(121,775)	
Actuarial losses	(6,745)	1,349	(5,396)	(10,328)	2,066	(8,262)	
	8,835	(1,767)	7,068	(162,547)	32,510	(130,037)	

# 3.33 Earnings per share

Basic earnings per share is calculated by dividing profit for the year attributable to equity holders of the Company (excluding other comprehensive income) by the weighted average number of ordinary shares and preference shares in issue during the year. The rights and benefits of the preference shareholders have been equal to those of the ordinary shareholders.

	Consolidated		Separate	
_	financial stat	tements	financial statements	
	For the years ended 31 December		For the years ended 31 December	
_				
_	2016	2015	2016	2015
Profit attributable to equity holders of the Company				
(Thousand Baht)	5,005,894	4,250,119	3,118,930	2,263,594
Weighted average number of shares				
(Thousand shares)	800,655	800,655	800,655	800,655
Basic earnings per share (Baht/share)	6.25	5.31	3.90	2.83

## 3.34 Related party transactions

The relationships between the Company and its related parties.

Name of related parties	Relationship	
TISCO Bank Public Company Limited	Subsidiary company	
Deutsche TISCO Investment Advisory Co., Ltd.	Subsidiary company	
TISCO Securities Co., Ltd.	Subsidiary company	
TISCO Asset Management Co., Ltd.	Subsidiary company	
Hi-Way Co., Ltd.	Subsidiary company	
TISCO Information Technology Co., Ltd.	Subsidiary company	
TISCO Learning Center Co., Ltd.	Subsidiary company	
TISCO Leasing Co., Ltd.	Subsidiary company	
All-Ways Co., Ltd.	Subsidiary company	
TISCO Tokyo Leasing Co., Ltd.	Joint venture company	

As at 31 December 2016 and 2015, the balance of the accounts between the Company and its related companies are as follows:

(Unit: Thousand Baht) As at 31 December 2016 2015 **Outstanding balance** (Eliminated from the consolidated financial statements) **Subsidiary companies** Interbank and money market items (assets): TISCO Bank Public Company Limited 533,562 416,723 Dividend receivable: 1,105,742 TISCO Bank Public Company Limited 2,027,194 TISCO Asset Management Co., Ltd. 459,997 504,997 TISCO Securities Co., Ltd. 110,000 175,000 100,000 Hi-Way Co., Ltd. 47,999 TISCO Information Technology Co., Ltd. 24,999 TISCO Leasing Co., Ltd. 19,999 TISCO Learning Center Co., Ltd. 19,999 8,499 Other assets: TISCO Bank Public Company Limited 106,460 101,343 TISCO Learning Center Co., Ltd. 671 238 Deutsche TISCO Investment Advisory Co., Ltd. 10,106 Other liabilities: TISCO Learning Center Co., Ltd. 1,539 1,352

# Loan to related companies

As at 31 December 2016 and 1 January 2016, the balance of loans between the Company and its related companies and their movement are as follows:

	As at			(	Unit: Thousand Baht) As at
	1 January 2016	I	ncrease	decrease	31 December 2016
Subsidiary Companies					
Loan to customers					
Hi-Way Co., Ltd	1,820,000		-	(350,000)	1,470,000
TISCO Leasing Co., Ltd	879,200		-	(546,100)	333,100
	Sand	arata fina	uncial etatemente	(	Unit: Thousand Baht)
			ancial statements		and prining policy
			nded 31 December		and pricing policy
Transactions assumed du		016	2015	_	
Transactions occurred du (Eliminated from the consoli					
financial statements)	uateu				
Subsidiary companies					
Risk and financial managem	nent fee 1.7	81,876	1,560,722	Determined	on actual cost in
income, human resources	,	•	, ,	compliance with the crit	
management fee income a	and			•	by the Bank of
office administration fee in	come			Thailand	
Interest income		49,741	79,444		ce to the terms and
				customers	offered to other
Rental income		63,336	63,315	With referen	ce to the terms and
				prices as o	offered to other
Computer system advisory s	service 1	63,000	168,000	Determined	on actual cost in
expenses				complianc	e with the criteria
				specified b	by the Bank of
				Thailand	
Training expenses		8,462	5,947		ce to the prices as
				offered fro providers	m other service
Other expenses		2,017	1,928	With referen	ce to the terms and
				prices as	offered to other
				customers	3

# Loans to management-level employees (departmental manager upward)

(Unit: Thousand Baht)

Consolidated financial statements

as at 31 December

2016	2015
18,744	29,228

Liabilities payable to directors and key management personnel

(Unit: Thousand Baht)

Consolidated financial statements

as at 31 December

2016	2015	
178,804	190,299	

Deposits

# **Directors and management's benefits**

During the years ended 31 December 2016 and 2015, the Company and its subsidiaries had short-term benefit paid to their directors and management during the years and other employee benefit expenses payable to their directors and management as follow:

			(Ur	nit: Million Baht)
	Consolidate	Consolidated financial		financial
	statem	statements		nents
	For the year	For the years ended 31 December		ars ended
	31 Dec			ember
	2016	2015	2016	2015
Short-term benefits	542	510	377	360
Post-employment benefits	40	38	25	24
Other long-term benefits	129	91	86	61
Total	711	639	488	445

Loans (1)

<sup>(1)</sup> Including employee welfare loan and normal loan

## 3.35 Segment information

Operating segment information is reported in a manner consistent with the internal reports that are regularly reviewed by the chief operating decision maker in order to make decisions about the allocation of resources to the segment and assess its performance. The chief operating decision maker has been identified as the Group Chief Executive, TISCO Group.

For management purposes, the Company and its subsidiaries operate four main businesses as follows:

- Commercial banking business: Provides financial services under the Commercial Banking Business license. Banking services are provided through the TISCO Bank Public Company Limited headquarters and its branches.
- 2. Securities business: Provides securities business services under the Securities Business license. These businesses are serviced through the headquarters and branches of subsidiaries across the country.
- 3. Asset management business: Provides asset management services.
- 4. Support business: Provides all governance and support functions of the Group.

The Company and its subsidiaries have aggregated operating segments that have similar economic characteristics and are similar in the other respects required by the Thai Financial Reporting Standard.

The chief operating decision maker monitors the operating results of the business units separately for the purpose of making decisions about resource allocation and assessing performance. Segment performance is measured based on operating profit or loss and total assets and on a basis consistent with that used to measure operating profit or loss and total assets in the financial statements. However, the Company's and its subsidiaries' income taxes are managed on a group basis. Therefore, these expenses are not allocated to operating segments.

The basis of accounting for any transactions between reportable segments is consistent with that for third party transactions.

The Company and its subsidiaries operate in Thailand only. As a result, all the revenues and assets as reflected in these financial statements pertain exclusively to this geographical reportable segment.

During the years 2016 and 2015, the Company and its subsidiaries did not have income from any customer amounting to or over 10 percent of their income.

The following tables present revenue, profit and total assets information regarding the Company's and its subsidiaries' operating segments for the years ended 31 December 2016 and 2015, respectively.

	Commercial		Asset				
	banking	Securities	management	Support		Adjustments	
	business	business	business	business	Total segments	and eliminations	Consolidated
For the year ended 31 December 2016							
Revenue							
External customers	14,985	930	1,133	12	17,060	-	17,060
Inter-segment	123	259	1	5,001	5,384	(5,384)	
Total revenue	15,108	1,189	1,134	5,013	22,444	(5,384)	17,060
Operating results:							
Net interest income	10,950	13	6	(49)	10,920	-	10,920
Net fee and service income	3,334	1,149	1,123	449	6,055	(888)	5,167
Other operating income	824	27	5	4,613	5,469	(4,496)	973
Total operating income	15,108	1,189	1,134	5,013	22,444	(5,384)	17,060
Premises and equipment expenses							
and amortisation	(923)	(82)	(28)	(473)	(1,506)	462	(1,044)
Other operating expenses	(5,353)	(906)	(470)	(1,333)	(8,062)	2,262	(5,800)
Bad debt, doubtful accounts and							
impairment losses	(3,972)				(3,972)		(3,972)
Total operating expenses	(10,248)	(988)	(498)	(1,806)	(13,540)	2,724	(10,816)
Segment profit	4,860	201	636	3,207	8,904	(2,660)	6,244
Income tax expenses							(1,220)
Non-controlling interests of the subsidiaries	S						(18)
Profit for the year - equity holders of the	e Company						5,006
As at 31 December 2016							
Segment total assets	264,221	3,665	1,079	27,868	296,833	(25,561)	271,272
Premises and equipment - net	741	22	223	928	1,914	739	2,653

	Commercial		Asset			(0	ornic iviiliiori Barity
	banking	Securities	management	Support		Adjustments	
	business	business	business	business	Total segments	and eliminations	Consolidated
	Dusiness	Dusiness	Dusiness	Dusiness	Total segments	and emininations	Consolidated
For the year ended 31 December 2015							
Revenue							
External customers	14,368	975	1,134	12	16,489	-	16,489
Inter-segment	66	230	2	3,933	4,231	(4,231)	
Total revenue	14,434	1,205	1,136	3,945	20,720	(4,231)	16,489
Operating results:							
Net interest income	10,165	25	8	(68)	10,130	-	10,130
Net fee and service income	3,266	1,064	1,124	462	5,916	(859)	5,057
Other operating income	1,003	116	4	3,551	4,674	(3,372)	1,302
Total operating income	14,434	1,205	1,136	3,945	20,720	(4,231)	16,489
Premises and equipment expenses							
and amortisation	(870)	(88)	(30)	(462)	(1,450)	471	(979)
Other operating expenses	(4,584)	(857)	(463)	(1,041)	(6,945)	2,000	(4,945)
Bad debt, doubtful accounts and							
impairment losses	(5,277)	-	-	-	(5,277)	-	(5,277)
Total operating expenses	(10,731)	(945)	(493)	(1,503)	(13,672)	2,471	(11,201)
Segment profit	3,703	260	643	2,442	7,048	(1,760)	5,288
Income tax expenses							(1,032)
Non-controlling interests of the subsidiaries	3						(6)
Profit for the year - equity holders of the	Company						4,250
As at 31 December 2015							
Segment total assets	273,699	3,463	1,051	27,376	305,589	(25,295)	280,294
Premises and equipment - net	758	3,403 15	222	884	1,879	(23,293) 754	2,633
Fremises and equipment - net	100	15	222	004	1,079	704	۷,033

#### 3.36 Provident fund

The Company, its nine subsidiaries and their employees have jointly established a provident fund in accordance with the Provident Fund Act B.E. 2530. The Company, its subsidiaries and the employees contribute to the fund monthly at the rates of 5 to 15 percent of the employees' salaries, in accordance with the rules prescribed in the fund's articles. The provident funds of the Company and its eight subsidiaries are managed by TISCO Asset Management Company Limited, and the fund of another subsidiary is managed by Bangkok Bank Public Company Limited. The funds will be paid to the employees upon termination in accordance with the fund rules. During the years 2016 and 2015, the Company and its subsidiaries recognised the contributions as expenses totaling Baht 211 million and Baht 193 million, respectively. (the Company only: Baht 39 million and Baht 36 million, respectively).

# 3.37 Commitments and contingent liabilities

### 3.37.1 Avals, guarantees and commitments

(Unit: Thousand Baht) Consolidated financial statements

as at 31 December		
2016	2015	
268,042	414,	

_	2016	2015
Avals	268,042	414,867
Other guarantees	728,146	691,788
Undrawn client overdraft facilities	30,000	30,000
Interest rate swap agreements (Note 3.38.5)	1,200,000	1,200,000
Others	6,559,395	13,364,596
Total	8,785,583	15,701,251

# 3.37.2 Litigation

As at 31 December 2016 and 2015, the subsidiaries have been sued for compensation totaling approximately Baht 312 million and Baht 368 million, respectively. Final judgements have not yet been reached in respect of these cases. The management of the Company and its subsidiaries believe that no material losses to the consolidated financial statements will be incurred as a result of the mentioned lawsuits.

#### 3.37.3 Other commitments

- a) The subsidiary companies have commitments in relation to computer service agreements, whereby it is to pay both fixed fees and service fees which vary according to the quantity and type of services, as stipulated in the agreements.
- b) The subsidiary companies have entered into several lease agreements in respect of the lease of office buildings and branch offices. The terms of the agreements are generally 1 10 years.

As at 31 December 2016 and 2015, the subsidiary companies have future minimum lease payments required under these non-cancellable operating leases contracts as follows:

(Unit: Million Baht)

	As at 31 De	As at 31 December		
	2016	2015		
Payable within:				
Not over 1 year	164	126		
Over 1 to 5 years	150	118		
Over 5 years	46	50		

#### 3.38 Financial instruments

### 3.38.1 Credit risk

Credit risk is risk that a counterparty or borrower will be unable to meet their financial commitments under an agreement, causing them to be unable to make settlement of indebtedness to the Company and its subsidiaries on the due date or to intentionally fail to make payments to the Company and its subsidiaries in accordance with the agreement.

TISCO Group is exposed to credit risk primarily with respect to loans to customers and guarantees of loans and others.

TISCO Group has centralised its risk management function under the regulatory guidelines for consolidated supervision issued by the Bank of Thailand. The Company and its subsidiaries ("the Group") manage credit risk by adopting appropriate credit control policies and procedures in the credit approval process, and by analysis of risk factors and the ability of customers to service debt. For hire purchase receivables, the Group has implemented a credit scoring system, in order to enhance efficiency in the credit approval process and better reflect the credit risk. It also adopted a credit review process that examines and reviews the quality of loans so as to prevent and provide a remedy for problem loans in the future. The Group therefore does not expect to incur material financial losses from loans and guarantees of loans. In addition, the Group is not exposed to concentrations of credit risk because it has a varied customer base and a large number of customers. The maximum exposure to credit risk is limited to the carrying amount of loans to customers as stated in the financial statements.

Quality of risk from provision of hire purchase receivables by a subsidiary company operating banking business, which comprises the largest portion of credit granted by the Group, is as detailed below.

The risk of hire purchase credit that is not overdue of the subsidiary operating banking business can be classified into three groups, based on quality of risk in respect of expected losses within one year. These are "Very High Grade", "High Grade" and "Medium Grade", with "Very High Grade" credit defined as credit from which expected losses over the next year are less than or equal to 0.2% of the balance; "High Grade" as credit from which losses within one year are expected to be between 0.2% and 2.0% and "Medium Grade" as credit from which losses within one year are expected to exceed 2% of the balance.

Credit risk of hire purchase receivables classified by quality of credit is as follows:

	As at 31 December		
	2016	2015	
Neither past due nor impaired			
Very high grade	42,556	45,348	
High grade	76,086	90,926	
Medium grade	13,156	10,626	
Subtotal	131,798	146,900	
Hire purchase receivables - overdue for 31 to 90 days	13,434	14,458	
Hire purchase receivables - overdue for more than 90 days	4,319	5,330	
Total	149,551	166,688	

#### 3.38.2 Market risk

Market risk is defined as the degree of vulnerability to movements in securities market prices and interest rates, which may affect income or the capital funds of the Group. In order to effectively manage market risk, a suitable risk treatment framework is to be implemented. TISCO Group uses a combination of risk sensitivities, Value at Risk and stress testing to manage market risks and establish limits. The Value at Risk (VaR) concept has employed methodologies and internal techniques appropriate to the nature of risks involved. On-going Back-testing is also performed to validate the internal Value at Risk model, and stress testing is performed under various extreme scenarios as a supplement to VaR. The risk assessment and corresponding risk treatment takes into account the transaction intent as well as the market liquidity of the securities.

#### 3.38.2.1 Market risk - Marketable portfolio

The following table shows the VaR calculation for marketable portfolio position as at the financial statements date. The VaR that the Group measures is an estimate, using a confidence level of 99%, of TISCO potential loss that is not expected to be exceeded if the current marketable portfolio position were to be held unchanged for one year.

	Market risk as at 31 December		
	2016 201		
Marketable financial assets			
Equity securities	173	248	
Debt securities	5	10	
Derivatives	10	14	
Foreign currencies	53	40	

### 3.38.2.2 Market risk sensitivity - Interest bearing assets and liabilities

The market risk sensitivity of interest bearing assets and liabilities is measured by assessing the effect of changes in interest rates on the net interest income over the period of one year, based on the fixed interest bearing asset and liability positions held by the Group at the financial statements date. In making such assessment, changes in interest rates are applied prospectively and normal increases in assets and liabilities are not taken into account as presented below.

(Unit: Million Baht)
Increase (decrease) in sensitivity of
net interest income as at 31 December

	2016	2015
Change in interest rate		
Increase by 1 percent	56.98	(251.25)
Decrease by 1 percent	(56.98)	251.25

However, to better reflect a realistic business environment, the sensitivity to interest rate risk is adjusted taking into account that business growth and interest rate shift are actually gradual. The net interest rate sensitivity incurred would be less than the effect on net interest income as illustrated in the analysis. This market risk sensitivity of interest bearing assets and liabilities does not include the status of marketable debt securities, which is presented in the market risk - marketable portfolio.

### 3.38.2.3 Interest rate risk

The Company and its subsidiaries have the following significant exposures to interest rate risk related to financial instruments.

(Unit: Million Baht)
Consolidated financial statements as at 31 December 2016

	Outstanding balances of financial instruments					
	Floating	Fixed	Non-interest			
<u>Transactions</u>	interest rate	interest rate	bearing	Total		
Financial assets						
Cash	-	-	1,149	1,149		
Interbank and money market items	24	36,459	1,584	38,067		
Investments - net	-	2,097	5,092	7,189		
Loans to customers (1)	15,254	206,731	3,470	225,455		
Securities and derivatives business						
receivables	-	-	1,374	1,374		
Receivables from clearing house			145	145		
	15,278	245,287	12,814	273,379		
Financial liabilities						
Deposits	55,375	99,448	244	155,067		
Interbank and money market items	345	4,811	41	5,197		
Liabilities payable on demand	-	-	180	180		
Derivatives liabilities	-	-	34	34		
Debts issued and borrowings	-	70,329	-	70,329		
Securities and derivatives business payables			1,511	1,511		
	55,720	174,588	2,010	232,318		

<sup>(1)</sup> Loans to customers with floating interest rates and fixed interest rates include non-performing loans to customers on an accrual basis.

(Unit: Million Baht)
Consolidated financial statements as at 31 December 2015

	Outstanding balances of financial instruments					
	Floating	Fixed	Non-interest			
<u>Transactions</u>	interest rate	interest rate	bearing	Total		
Financial assets						
Cash	-	-	1,101	1,101		
Interbank and money market items	176	29,162	1,825	31,163		
Investments - net	-	3,186	5,146	8,332		
Loans to customers (1)	25,525	208,397	4,880	238,802		
Securities and derivatives business						
receivables	-	-	1,130	1,130		
Receivables from clearing house			248	248		
	25,701	240,745	14,330	280,776		
Financial liabilities	51,127	106,950	267	158,344		
Deposits	333	9,654	43	10,030		
Interbank and money market items	-	-	356	356		
Liabilities payable on demand	-	-	42	42		
Derivatives liabilities	-	74,519	-	74,519		
Debts issued and borrowings	-	-	1,275	1,275		
Securities and derivatives business payables			97	97		
Payables to clearing house	51,460	191,123	2,080	244,663		

<sup>(1)</sup> Loans to customers with floating interest rates and fixed interest rates include non-performing loans to customers on an accrual basis.

(Unit: Million Baht)

### Separate financial statements as at 31 December 2016

Outstanding balances of financial instruments						
Floating	Fixed	Non-interest				
interest rate	interest rate	bearing	Total			
8	526	-	534			
-	-	782	782			
	1,803		1,803			
8	2,329	782	3,119			
	5,930		5,930			
	5,930		5,930			
	Floating interest rate  8 -	Floating interest rate interest rate   8	Floating interest rate         Fixed interest rate         Non-interest bearing           8         526         -           -         -         782           -         1,803         -           8         2,329         782           -         5,930         -			

(Unit: Million Baht)
Separate financial statements as at 31 December 2015

	Outstanding balances of financial instruments					
	Floating	Fixed	Non-interest			
<u>Transactions</u>	interest rate	interest rate	bearing	Total		
Financial assets						
Interbank and money market items	9	408	-	417		
Investments - net	-	-	773	773		
Loans to customers		2,699		2,699		
	9	3,107	773	3,889		
Financial liabilities						
Debts issued and borrowings		6,900	-	6,900		
		6,900		6,900		

Financial instruments which bear interest rate at fixed rates are classified below by the year from the financial statements date to the maturity date, or the repricing date if this occurs before the maturity date.

		Consolid	ember 2016				
		Repric					
		0 - 3	3 - 12	1 - 5	Over 5		Interest
<u>Transactions</u>	At call	months	months	years	years	Total	rates (%)
Financial assets							
Interbank and money market items	99	36,359	1	-	-	36,459	1.5869
Investments - net	-	742	251	1,102	2	2,097	3.7354
Loans to customers	22,559	22,561	49,345	107,253	5,013	206,731	7.5118
	22,658	59,662	49,597	108,355	5,015	245,287	
Financial liabilities							
Deposits	3,661	61,634	33,833	320	-	99,448	1.6042
Interbank and money market items	451	639	1,277	-	2,444	4,811	1.4656
Debts issued and borrowings	37	24,730	22,739	15,500	7,323	70,329	2.2208
	3,699	87,453	57,849	15,820	9,767	174,588	

(Unit: Million Baht)

		Consolida	ated financial	statements a	as at 31 Dece	ember 2015	
		Reprici	ng or maturit	y date			
		0 - 3	3 - 12	1 - 5	Over 5		Interest
<u>Transactions</u>	At call	months	months	years	years	Total	rates (%)
Financial assets							
Interbank and money market items	-	29,161	-	1	-	29,162	1.4787
Investments - net	-	196	952	2,038	-	3,186	4.0413
Loans to customers	2,718	20,209	47,385	121,401	16,684	208,397	7.5326
	2,718	49,566	48,337	123,440	16,684	240,745	
Financial liabilities							
Deposits	3,160	77,903	25,387	500	-	106,950	1.8136
Interbank and money market items	1,160	1,346	4,456	21	2,671	9,654	1.4786
Debts issued and borrowings	37	33,365	18,794	15,680	6,643	74,519	2.0411
	4,357	112,614	48,637	16,201	9,314	191,123	
						(Unit:	Million Baht)
		Separat	te financial st	atements as	at 31 Decem	ber 2016	
		Repric	ing or maturit	ty date			
		0 - 3	3 - 12	1 - 5	Over 5		Interest
<u>Transactions</u>	At call	months	months	years	years	Total	rates (%)
Financial assets							
Interbank and money market items	526	-	-	-	-	526	0.8500
Loans to customers	1,803					1,803	1.7500
	2,329					2,329	
Financial liabilities		·					
Debts issued and borrowings		4,930	1,000			5,930	1.6575
	-	4,930	1,000	-	-	5,930	
						(Unit:	Million Baht)
		Separat	te financial st	atements as	at 31 Decem	ber 2015	
		Repric	ing or maturit	ty date			
		0 - 3	3 - 12	1 - 5	Over 5		Interest
<u>Transactions</u>	At call	months	months	years	years	Total	rates (%)
Financial assets							
Interbank and money market items	408	-	-	-	-	408	0.9000
Loans to customers	2,699					2,699	1.8200
	3,107					3,107	
Financial liabilities							
Debts issued and borrowings		4,000	2,900			6,900	1.7190
	-	4,000	2,900	-	-	6,900	

The balances of loans to customers (including those on which interest recognition has been ceased) shown in the above table are presented before deducting allowance for doubtful accounts.

## 3.38.3 Liquidity risk

Liquidity risk is uncertainty that the subsidiary operating banking business is unable to meet repayment obligations when they fall due. This could arise from a failure in asset conversion or to raise adequate fund for timely fulfillment of obligations. Liquidity risk may result from both internal and external factors. Internal factors hinge on liquidity reserve and a structure of assets and liabilities. Meanwhile, external factors are mainly driven by market liquidity and confidence of depositors.

## Liquidity risk management framework

The overall liquidity risk management is overseen by the Risk Management Committee. Treasury function will be responsible for ensuring that daily liquidity position complies with the risk management policy of the subsidiary operating banking business and regulatory requirement. On the other hand, Risk Management function will monitor and control liquidity risk based on the prescribed risk limits.

The key liquidity risk management policies involve the management of cash flow maturity profiles, deposit concentrations, liquidity reserve assets and emergency contingency plan. Liquidity risk strategies will take into account market liquidity and how unexpected changes would affect the subsidiary operating banking business's risks. A manageable level of maturity mismatches of cash flows from assets and liabilities will then be consistently maintained and regularly monitored, together with the level of liquidity reserve assets. The procurement and concentration of funding sources will be well-planned to optimise risk and return. Contingency procedures for liquidity management in the times of unexpected financial crisis must be established and made ready for timely activation. In addition to the liquidity risk measurement, those subsidiary sets the limit of loan to total borrowing ratio and liquidity reserve asset level. The position of liquidity risk is monitored daily and reported to the Risk Management Committee and other relevant functions.

Additionally, the subsidiary operating banking business has set stress testing scenarios for liquidity risk where the scenarios cover the subsidiary's specific scenarios and industry-based scenarios, which cause unusual cash outflow from the subsidiary operating banking business.

The main sources of fund came from deposits. In the past, there was high rollover rate for matured deposits. Besides, the subsidiary operating banking business also issued subordinated and unsubordinated debentures as another source of fund. On the use of fund, the majority of fund is used in lending business while a proportion of fund is maintained as liquidity reserve assets as cushion against liquidity risk. Moreover, the subsidiary provides credit line to other companies under TISCO Group to support liquidity position if required.

## 3.38.3.1 Remaining contractual maturity of liabilities

Liabilities

Liabilities

of cash outflow.

 Remaining contractual maturity

 Less than
 More than

 3 months
 3 - 12 months
 1 year
 Total

 172,690
 45,738
 25,557
 243,985

The matured liabilities are generally rolled-over with 90 percent average rollover rate. By taking into account high rollover rate, the cash outflow at maturity will be lower than those presented by contractual maturity. On the other hand, the liabilities with remaining maturity less than three months comprised current deposit and saving deposit. Both current deposit and saving deposit are considered to be more stable than term deposit in terms

## 3.38.3.2 Volume and composition of highly liquid assets and internal ratio

(Unit: Million Baht)

	As at 31 December				
	2016	2015			
Composition of highly liquid assets					
Cash	1,148	1,100			
Interbank and money market - net	37,062	29,663			
Current investments - net	5,127	6,749			
Total highly liquid assets (1)	43,337	37,512			
Liquid asset requirement (1)	9,507	9,974			

<sup>(1)</sup> Highly liquid assets and liquid asset requirement are based on internal measurement.

The subsidiary operating banking business has a policy in maintaining the highly liquid assets higher than internal liquid asset requirement. As at 31 December 2016 and 2015, the subsidiary operating banking business has highly liquid assets, which are daily calculated, at Baht 43,337 million and Baht 37,512 million, respectively, higher than internal liquid asset requirement, which is daily considered, of Baht 9,507 million and Baht 9,974 million, respectively. In addition, the subsidiary operating banking business has operating cash inflow from business, and available credit line from other financial institutions which is available to support uncertain liquidity requirement.

3.38.3.3 Counting from the financial statement date, as at 31 December 2016 and 2015, the periods to the maturity dates of financial instruments are as follows:

		C	Consolidated fir	nancial stateme	ents as at 31 [	December 2016	3	
<u>Transactions</u>	At call	0 - 3 Months	3 - 12 months	1 - 5 years	Over 5 years	Unspecified	Non- performing Loans	Total
Financial assets								
Cash	1,149	-	-	-	-	-	-	1,149
Interbank and money market items	1,707	36,359	1	-	-	-	-	38,067
Investments - net	-	1,851	2,164	1,102	2	2,070	-	7,189
Loans to customers	24,464	23,437	49,886	111,272	10,686	-	5,710	225,455
Securities and derivatives business								
receivables	-	1,374	-	-	-	-	-	1,374
Receivables from clearing house		145						145
	27,320	63,166	52,051	112,374	10,688	2,070	5,710	273,379
Financial liabilities	59,280	61,634	33,833	320	-	-	-	155,067
Deposits	837	639	1,277	-	2,444	-	-	5,197
Interbank and money market items	180	-	-	-	-	-	-	180
Liabilities payable on demand	-	-	-	34	-	-	-	34
Derivatives liabilities	37	24,730	22,739	15,500	7,323	-	-	70,329
Debts issued and borrowings								
Securities and derivatives business								
payables		1,511						1,511
	59,884	88,964	57,849	15,854	9,767			232,318
Commitment and contingent liabilities								
Aval to bills and guarantees of loans	5	298	16	31	1	645	-	996
Other commitments	-	-	4,410	3,349	-	30	-	7,789

Consolidated financial state	ments as	at 31 i	Jecemi	oer 2015
------------------------------	----------	---------	--------	----------

		(	Consolidated fin	ancial stateme	ents as at 31 [	December 2018	5	
							Non-	
		0 - 3	3 - 12	1 - 5	Over 5		performing	
<u>Transactions</u>	At call	Months	months	years	years	Unspecified	Loans	Total
Financial assets								
Cash	1,101	-	-	-	-	-	-	1,101
Interbank and money market items	2,001	29,161	-	1	-	-	-	31,163
Investments - net	-	3,327	1,384	2,038	-	1,583	-	8,332
Loans to customers	1,216	20,492	50,388	129,835	29,170	-	7,701	238,802
Securities and derivatives business								
receivables	-	1,130	-	-	-	-	-	1,130
Receivables from clearing house		248					<u> </u>	248
	4,318	54,358	51,772	131,874	29,170	1,583	7,701	280,776
<u>Financial liabilities</u>	54,555	77,902	25,387	500	-	-	-	158,344
Deposits	1,537	1,345	4,456	21	2,671	-	-	10,030
Interbank and money market items	356	-	-	-	-	-	-	356
Liabilities payable on demand	-	-	-	42	-	-	-	42
Derivatives liabilities	37	33,365	18,794	15,680	6,643	-	-	74,519
Debts issued and borrowings								
Securities and derivatives business								
payables	-	1,275	-	-	-	-	-	1,275
Payables to clearing house		97						97
	56,485	113,984	48,637	16,243	9,314			244,663
Commitment and contingent liabilities								
Aval to bills and guarantees of loans	1	7	434	26	-	639	-	1,107
Other commitments	-	-	9,756	4,808	-	30	-	14,594
							(Unit:	Million Baht)
			Separate finar	ncial statemen	ts as at 31 De	ecember 2016		
							Non-	
		0 - 3	3 - 12	1 - 5	Over 5		performing	
<u>Transactions</u>	At call	months	months	years	years	Unspecified	Loans	Total
Financial assets								
Interbank and money market items	534	-	-	-	-	-	-	534
Investments - net	-	-	-	-	-	782	-	782
Loans to customers	1,803							1,803
	2,337	-		-		782		3,119

4,930

4,930

1,000

1,000

Financial liabilities

Debts issued and borrowings

5,930

5,930

Separate financia	l statements as at 31	December 2015
-------------------	-----------------------	---------------

			•					
	'-						Non-	
		0 - 3	3 - 12	1 - 5	Over 5		performing	
<u>Transactions</u>	At call	months	months	years	years	Unspecified	Loans	Total
Financial assets								
Interbank and money market items	417	-	-	-	-	-	-	417
Investments - net	-	-	-	-	-	773	-	773
Loans to customers	2,699							2,699
	3,116					773		3,889
Financial liabilities								
Debts issued and borrowings		4,000	2,900					6,900
	-	4,000	2,900	-	-	-	-	6,900

# 3.38.4 Foreign exchange risk

As at 31 December 2016 and 2015, the Company and its subsidiaries had no significant financial position in foreign currency.

#### 3.38.5 Derivatives

The subsidiaries have a policy to enter into transactions involving financial derivatives instruments, for hedging risks and trading.

As at 31 December 2016 and 2015, the subsidiaries have the following trading financial derivatives instruments.

### Interest rate swap agreement

The subsidiary operating banking business entered into interest rate swap agreements to manage the risk associated with its interest-bearing financial assets as follows:

(Unit: Million Baht)

Maturity	Notional amount	Fair value gain (loss)
2019	1,200	(34)

(Unit: Million Baht)

#### As at 31 December 2015

Maturity	Notional amount	Fair value gain (loss)
2019	1,200	(42)

### 3.38.6 Fair value of financial instruments

The estimated fair value of financial instruments, in comparison with the related amounts carried in the statement of financial position is as follows:

(Unit: Million Baht)

	Consolidated financial statements					
	As at 31 December					
	2016			2015		
	Book	Fair	Book	Fair	_	
<u>Transactions</u>	value	value	value	value		
Financial assets						
Cash	1,149	1,149	1,101	1,101		
Interbank and money market items - net	38,067	38,067	31,163	31,163		
Investments - net	7,190	8,332	8,332	9,474		
Loans to customers and accrued interest receivables - net	218,747 <sup>(1)</sup>	221,104	232,946 (1)	234,491		
Securities and derivatives business receivables	1,374	1,374	1,130	1,130		
Receivables from clearing house	145	145	248	248		
Financial liabilities						
Deposits	155,068	155,068	158,344	158,344		
Interbank and money market items - net	5,197	5,197	10,030	10,030		
Liabilities payable on demand	180	180	356	356		
Derivatives liabilities	34	34	42	42		
Debt issued and borrowings	70,329	70,678	74,519	74,929		
Securities and derivatives business payables	1,511	1,511	1,275	1,275		
Payables to clearing house	-	-	97	97		

<sup>(1)</sup> As at 31 December 2016 and 2015, book value of loans to customers and accrued interest receivables does not include excess provision amounting to Baht 1,276 million and Baht 312 million, respectively.

	Separate financial statements				
	As at 31 December				
	2016 2015				
	Book Fair Book			Fair	
Transactions	value	value	value	value	
Financial assets					
Cash	70	70	70	70	
Interbank and money market items - net	534	534	417	417	
Investments - net	782	782	773	773	
Loans to customers and accrued interest receivables - net	1,803	1,803	2,699	2,699	
<u>Financial liabilities</u>					
Debt issued and borrowings	5,930	5,930	6,900	6,900	

In estimating the fair value of financial instruments, an allowance for doubtful debt is deducted based on the relative risk. The book value of financial instruments is the value net of the full amount of such allowance for doubtful debt, after adjusting for loan loss reserve.

### 3.39 Fair value hierarchy

As of 31 December 2016 and 2015, the Company and its subsidiaries have the following assets and liabilities that were measured at fair value or disclosed using different levels of inputs as follows:

	Consolidated financial statements							
		As at	31 December 20	016				
			Fair v	alue				
	Book value	Level 1	Level 2	Level 3	Total			
Assets measured at fair value								
Available-for-sale investments								
Equity securities	405	405	-	-	405			
Debt securities	5,538	-	5,538	-	5,538			
Unit trusts	811	782	29	-	811			
Investment properties	32	-	-	32	32			
Office condominiums	2,032	-	-	2,032	2,032			
Liabilities measured at fair value								
Derivatives								
Interest rate swap agreements	34	-	34	-	34			
Assets for which fair value is disclosed								
Cash	1,149	1,149	-	-	1,149			
Interbank and money market items - net	38,067	2,059	36,008	-	38,067			
General investments	436	-	-	1,881	1,881			
Loans to customers and accrued interest								
receivables	218,747 (1)	-	37,943	183,161	221,104			
Securities and derivatives business								
receivables	1,374	-	1,374	-	1,374			
Receivables from clearing house	145	-	145	-	145			
Liabilities for which fair value is								
disclosed								
Deposit	155,068	55,619	99,449	=	155,068			
Interbank and money market items - net	5,197	612	4,585	=	5,197			
Liabilities payable on demand	180	180	-	-	180			
Debts issued and borrowings	70,329	-	70,678	-	70,678			
Securities and derivatives business								
payables	1,511	-	1,511	-	1,511			

<sup>(1)</sup> Book value of loans to customers and accrued interest receivables does not include excess provision amounting to Baht 1,276 million.

### Consolidated financial statements

	As at 31 December 2015							
	_		Fair	/alue				
	Book value	Level 1	Level 2	Level 3	Total			
Assets measured at fair value								
Available-for-sale investments	335	335	-	-	335			
Equity securities	6,749	-	6,749	-	6,749			
Debt securities	802	773	29	-	802			
Unit trusts	32	-	-	32	32			
Investment properties	2,032	-	-	2,032	2,032			
Office condominiums								
Liabilities measured at fair value								
Derivatives	42	-	42	-	42			
Interest rate swap agreements								
Assets for which fair value is disclosed	1,101	1,101	-	-	1,101			
Cash	31,163	1,901	29,262	-	31,163			
Interbank and money market items - net	446	-	-	1,588	1,588			
General investments	232,946 (1)	-	37,084	197,407	234,491			
Loans to customers and accrued interest								
receivables	1,130	-	1,130	-	1,130			
Securities and derivatives business								
receivables	248	-	248	-	248			
Receivables from clearing house								
Liabilities for which fair value is								
disclosed	158,344	51,394	106,950	-	158,344			
Deposit	10,030	613	9,417	-	10,030			
Interbank and money market items - net	356	356	-	-	356			
Liabilities payable on demand	74,519	-	74,929	-	74,929			
Debts issued and borrowings	1,273	-	1,275	-	1,275			
Securities and derivatives business								
payables	97	-	97	-	97			

<sup>(1)</sup> Book value of loans to customers and accrued interest receivables does not include excess provision amounting to Baht 312 million.

### Separate financial statements

	As at 31 December 2016							
		Fair value						
	Book value	Level 1	Level 2	Level 3	Total			
Assets measured at fair value								
Available-for-sale investments								
Unit trusts	782	782	-	-	782			
Investment properties	778	-	-	778	778			
Office condominiums	555	-	-	555	555			
Assets for which fair value is								
disclosed								
Cash	70	70	-	-	70			
Interbank and money market items - net	534	7	527	-	534			
Loans to customers and accrued								
interest receivables	1,803	-	-	1,803	1,803			
Liabilities for which fair value is								
disclosed								
Debts issued and borrowings	5,930	-	-	5,930	5,930			

(Unit: Million Baht)

# Separate financial statements

	As at 31 December 2015							
		Fair value						
	Book value	Level 1	Level 2	Level 3	Total			
Assets measured at fair value								
Available-for-sale investments								
Unit trusts	773	773	-	-	773			
Investment properties	778	-	-	778	778			
Office condominiums	555	-	-	555	555			
Assets for which fair value is								
disclosed								
Cash	70	70	-	-	70			
Interbank and money market items - net	417	9	408	-	417			
Loans to customers and accrued								
interest receivables	2,699	-	-	2,699	2,699			
Liabilities for which fair value is								
disclosed								
Debts issued and borrowings	6,900	-	-	6,900	6,900			

### Sensitivity to changes in unobservable inputs for non-financial assets

The Company and its subsidiaries have hired an appraiser licensed by the Securities and Exchange Commission, who used the Income Approach to calculate the fair value of investment properties and office condominiums. Under this approach the free cash flows that the Company and its subsidiaries expect to receive annually are discounted using rates that take into account borrowing rates and various risk factors.

The significant unobservable inputs used in the fair value measurement of investment properties and office condominiums are the growth rate of rental income and discount rate. The growth rate of rental income and discount rate used as inputs are 5% and 9%, respectively. Significant decreases in growth rates of rental income or increases in discount rates, in isolation, would result in a significantly lower fair value measurement of investment properties and office condominiums.

During the current year, there were no transfer within the fair value hierarchy.

# 4. Dividend payment

				Amounts of	Dividend payment	
	Approved by	Dividend per share		dividend paid	period	
		Preference	Ordinary	(Million Baht)		
		share	share			
		(Baht per share)	(Baht per share)			
Annual dividends for 2014	The 2015 Annual General	2.00	2.00	1,601	May 2015	
	Meeting of the Shareholders					
	on 22 April 2015					
Total dividend payment in year	ar 2015			1,601		
Annual dividends for 2015	The 2016 Annual General	2.40	2.40	1,921	May 2016	
	Meeting of the Shareholders					
	on 21 April 2016					
Total dividend payment in year	ar 2016		;	1,921		

# 5. Significant events during the year

## **Acquisition of retail business**

On 22 December 2016, TISCO Bank Plc. and All-Way Co., Ltd. (which are subsidiaries of TISCO Group) agreed to purchase retail banking business from Standard Chartered Bank (Thai) Plc. and entered into a business acquisition agreement under which TISCO Bank is the transferee of the personal lending business, mortgage business, retail banking business, wealth-management and individual deposits business while All-Way is the transferee of the credit card business. The transfer is expected to be completed within 2017 after obtaining approval from the Bank of Thailand and the shareholders of the transferor and transferees.

The consolidated financial statements of the Company and subsidiaries as at 31 December 2016 do not include the business acquisition transactions.

## Increase in registered share capital of a subsidiary company

A resolution passed by the Extraordinary General Meeting of the Shareholders of All-Ways Co., Ltd. (a subsidiary company) No. 1/2559, on 21 October 2016, approved an increase of Baht 99 million in its registered share capital, from Baht 1 million to Baht 100 million, by issuing 990,000 new ordinary shares. As a result, the number of ordinary shares will increase from 10,000 shares to 1,000,000 shares of Baht 100 each and they are to be 100% paid up. The meeting also approved the amendment of item No.5 in the memorandum of association, to state that the subsidiary's issued and fully paid-up registered capital is Baht 100 million, consisting of 1,000,000 ordinary shares of Baht 100 each. On 25 October 2016, the Company registered the increase in its share capital and the amendment of its memorandum of association with the Ministry of Commerce.

### 6. Approval of financial statements

These financial statements were approved by the Company's Audit Committee on 9 February 2017.